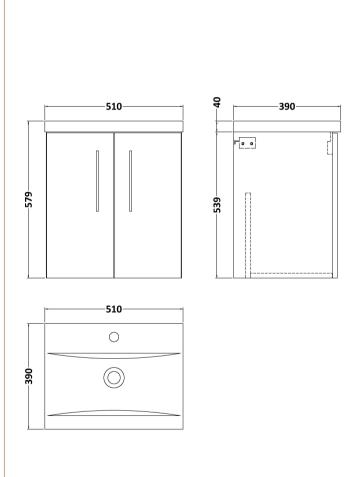
TECHNICAL DATA SHEET

ROXOR

Sales Code: ARN1421A Description: 500 Wh 2-Door Vanity & Basin 1



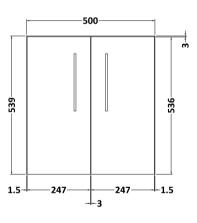


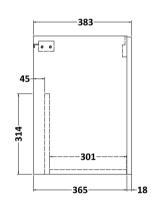
Packaging Details

Barcode: 5056678414361

Sales Code: NVF1421 Description: 500 Wh 2-Door Unit (365 Deep)







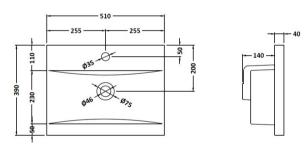
Handle Type:

Product Dimensions	
Height (mm):	540
Width (mm):	500
Depth (mm):	383
Nett Weight (kg):	12.6
Packaging Dimensions	
Height (mm):	560
Width (mm):	520
Depth (mm):	405
Gross Weight (kg):	13.1
Packaging Data	
Box Colour:	Brown Cardboard Box - Printed
Box Qty:	0
Label Size:	0 x 0
Label Colour:	White Label
Label Qty:	2
Outer Box Dimensions (If A	Applicable)
Height (mm):	
Width (mm):	
Depth (mm):	
Gross Weight (kg):	
Barcode:	5056678402696
Product Details	
Country of Origin:	China
Fitting Instruction:	No
CE & UKCA:	N/A
FSC Certified Materials:	Yes
Colour:	Satin Anthracite
Construction Method:	Cam & Wood Dowel
Construction Type:	Rigid
Cabinet Finish:	MFC Painted Matt
Fascia Finish:	Mdf Painted Matt
Cabinet Thickness (mm):	16
Fascia Thickness (mm):	18
Drawer Included:	No
Drawer Type:	Not Applicable
No of Shelves:	0
Hinge Type:	95 Degree Soft Close
Hinge Included:	Yes, Supplied
Adjustable Legs:	No, Not Required
Fixings Included:	Yes
Handle Style:	Contemporary
Waste Shroud:	No
Handle Included:	Yes, Supplied

D-Shape

Sales Code: NVM012 Description: 500 Mid-Edged Basin 1 Th





Product Dime	nsions	
Height (mm):	180	
Width (mm):	510	
Depth (mm):	390	
Nett Weight (kg)	: 10.54	
Packaging Dir	mensions	
Height (mm):	210	
Width (mm):	410	
Depth (mm):	530	
Gross Weight (kg	g): 10.54	
Packaging Da	ta	
Box Colour:	Brown Cardboard Box - Printed	
Box Qty:	1	
Label Size:	100 x 50	
Label Colour:	White Label	
Label Qty:	2	
Outer Box Dir	mensions (If Applicable)	
Height (mm):		
Width (mm):		
Depth (mm):		
Gross Weight (kg	<u>g</u>):	
Barcode:	5055369043446	
Product Detai	ls	
Country of Origin		
Fitting Instructio		
Certification: CI	E & UKCA: No WRAS: N/A WRAS No: N/A	
Product Material	: Vitreous China	
Fixing Supplied:	No	
Pans/Bidets:	Trap Style: Not Applicable Includes Seat: Not Applicable	
Seats:	Seat Type: Not Applicable Material: Not Applicable	
D Catego	Function: Not Applicable Hinge Type: Not Applicable	
	Hinge Material: Not Applicable	
	The state of the s	
Cisterns:	Operating Type: Not Applicable Fittings: Not Applicable	
	Lever Type: Not Applicable	
	Tap Hole: One Taphole Chain Stay Hole: No	
	Template: Not Required Waste Type Req: Slotted	
	Overflow Inc: Yes Overflow Cover: Yes	
	Inner Bowl Depth (mm): 125mm	