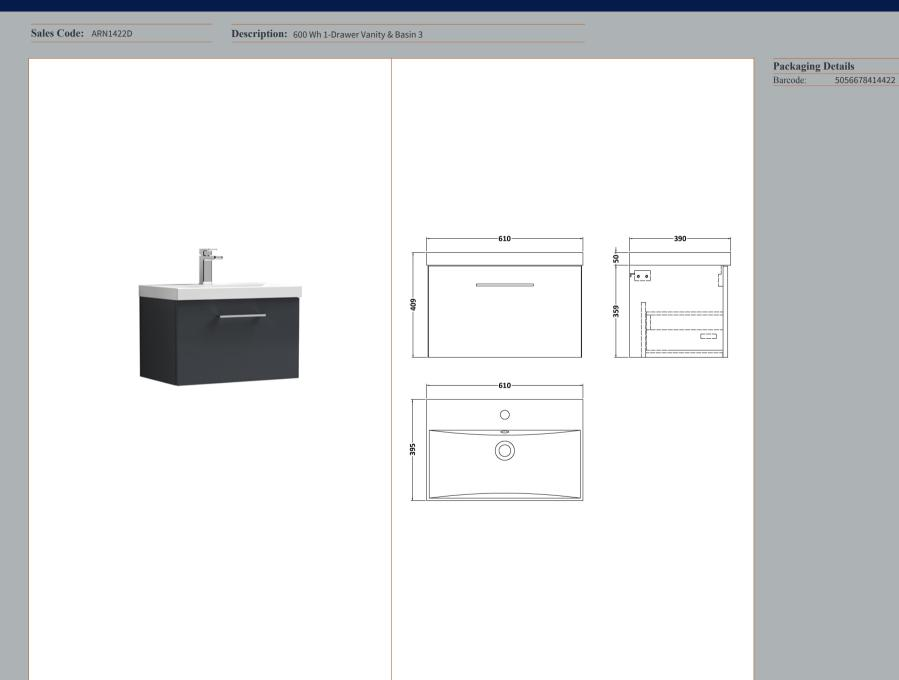
TECHNICAL DATA SHEET





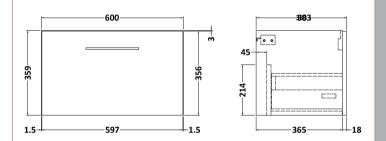
TECHNICAL DATA SHEET

ROXOR

Sales Code: NVF1422

Description: 600 Single Drawer Unit (365 Deep)





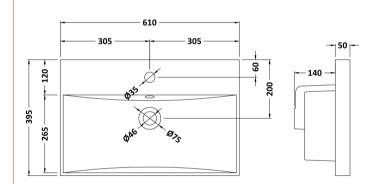
Product Dimensions			
Height (mm):	359		
Width (mm):	600		
Depth (mm):	383		
Nett Weight (kg):	13		
Packaging Dimensions			
Height (mm):	391		
Width (mm):	632		
Depth (mm):	391		
Gross Weight (kg):	13.5		
Packaging Data			
Box Colour:	Brown Cardboard Box - Printed		
Box Qty:	0		
Label Size:	0 x 0		
Label Colour:	White Label		
Label Qty:	2		
Outer Box Dimensions (If A	(pplicable)		
Height (mm):			
Width (mm):			
Depth (mm):			
Gross Weight (kg):			
Barcode:	5056678402719		
Product Details			
Country of Origin:	China		
Fitting Instruction:	No		
CE & UKCA:	N/A		
FSC Certified Materials:	Yes		
Colour:	Satin Anthracite		
Construction Method:	Cam & Wood Dowel		
Construction Type:	Rigid		
Cabinet Finish:	MFC Painted Matt		
Fascia Finish:	Mdf Painted Matt		
Cabinet Thickness (mm):	16		
Fascia Thickness (mm):	18		
Drawer Included:	Yes		
Drawer Type:	80mm High Metal S/C Inc Galler		
No of Shelves:	0		
Hinge Type:	Not Applicable		
Hinge Included:	Not Applicable		
Adjustable Legs:	No, Not Required		
Fixings Included:	Yes		
Handle Style:	Contemporary		
Waste Shroud:	Yes		
Handle Included:	Yes, Supplied		
Handle Type:	D-Shape		

ROXOR

Sales Code: NVM033

Description: 600 Thin Edged Basin 1Th





Product Dime					
Height (mm):		170			
Width (mm):		610			
Depth (mm):		395			
Nett Weight (kg):		11			
Packaging Din	nensions				
Height (mm):		190			
Width (mm):	th (mm):		630		
Depth (mm):		415			
Gross Weight (kg):	11.5			
Packaging Dat	a				
Box Colour:		Brown Card	board Box - Printed		
Box Qty:		1			
Label Size:		100 x 50			
Label Colour:		White Label			
Label Qty:		2			
Outer Box Din	nensions (If Appli	cable)			
Height (mm):					
Width (mm):					
Depth (mm):					
Gross Weight (kg):				
Barcode:		5056211853	428		
Product Detail	s				
Country of Origin	L.	China			
Fitting Instruction		No			
Certification: CE		WRAS: N/A	WRAS No: N/A		
Product Material:		Vitreous Chi	na		
Fixing Supplied:		No			
Pans/Bidets:	Trap Style: Not App	alicable	Includes Seat: Not Applicable		
Tans/Diucts.	Trap Style. Not App		menudes seat. Not Applicable		
Seats:	Seat Type: Not App	olicable	Material: Not Applicable		
	Function: Not App	olicable	Hinge Type: Not Applicable		
	Hinge Material: Not				
Cisterns:	Operating Type: Not Applicable Fittings: Not Applicable				
Cisterns.	Lever Type: Not Applicable				
	Level Type. Not Ap	plicable			
Basins:	Tap Hole: One Taphole		Chain Stay Hole: No		
	Template: Not Required		Waste Type Req: Slotted		
	Overflow Inc: Yes		Overflow Cover: Yes		
	0.0.11000 110. 105		Overnow Cover. 165		