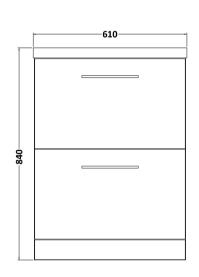
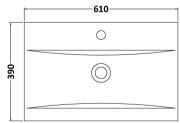
TECHNICAL DATA SHEET

ROXOR

Sales Code: ARN1433A Description: 600 Fs 2-Drawer Vanity & Basin 1









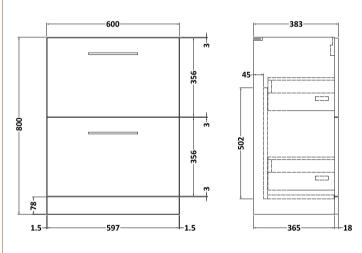
-390-

800

Barcode: 5056678414217

Sales Code: NVF1433 Description: 600 Fs 2-Drawer Unit (365 Deep)

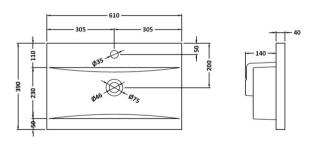




Product Dimensions	
Height (mm):	800
Width (mm):	600
Depth (mm):	383
Nett Weight (kg):	26
Packaging Dimensions	
Height (mm):	835
Width (mm):	632
Depth (mm):	391
Gross Weight (kg):	26.5
Packaging Data	
Box Colour:	Brown Cardboard Box - Printed
Box Qty:	0
Label Size:	0 x 0
Label Colour:	White Label
Label Qty:	2
Outer Box Dimensions (If A	Applicable)
Height (mm):	
Width (mm):	
Depth (mm):	
Gross Weight (kg):	
Barcode:	5056678402634
Product Details	
Country of Origin:	China
Fitting Instruction:	No
CE & UKCA:	N/A
FSC Certified Materials:	Yes
Colour:	Satin Anthracite
Construction Method:	Cam & Wood Dowel
Construction Type:	Rigid
Cabinet Finish:	MFC Painted Matt
Fascia Finish:	Mdf Painted Matt
Cabinet Thickness (mm):	16
Fascia Thickness (mm):	18
Drawer Included:	Yes
Drawer Type:	80mm High Metal S/C Inc Galler
No of Shelves:	0
Hinge Type:	Not Applicable
Hinge Included:	Not Applicable
Adjustable Legs:	No, Not Required
Fixings Included:	Yes
Handle Style:	Contemporary
Waste Shroud:	Yes
Handle Included:	Yes, Supplied
Handle Type:	D-Shape

Sales Code: NVM013 Description: 600 Mid-Edged Basin 1 Th





Product Dime	ensions	
Height (mm):	180	
Width (mm):	610	
Depth (mm):	390	
Nett Weight (kg)	: 11	
Packaging Dia	mensions	
Height (mm):	200	
Width (mm):	410	
Depth (mm):	630	
Gross Weight (kg	g): 11	
Packaging Da	ta	
Box Colour:	Brown Cardboard Box - Printed	
Box Qty:	1	
Label Size:	100 x 50	
Label Colour:	White Label	
Label Qty:	2	
Outer Box Di	mensions (If Applicable)	
Height (mm):		
Width (mm):		
Depth (mm):		
Gross Weight (k	g):	
Barcode:	5055369043415	
Product Detai	ils	
Country of Origi	n: China	
Fitting Instructio	n: No	
Certification: Cl	E & UKCA: No WRAS: N/A WRAS No: N/A	
Product Material	: Vitreous China	
Fixing Supplied:	No	
Pans/Bidets:	Trap Style: Not Applicable Includes Seat: Not Applicable	
Seats:	Seat Type: Not Applicable Material: Not Applicable	
	Function: Not Applicable Hinge Type: Not Applicable	
	Hinge Material: Not Applicable	
Cisterns:	Operating Type: Not Applicable Fittings: Not Applicable	
Cisterns.	Lever Type: Not Applicable Lever Type: Not Applicable	
	Level Type. Not applicable	
Tem	Tap Hole: One Taphole Chain Stay Hole: No	
	Template: Not Required Waste Type Req: Slotted	
	Overflow Inc: Yes Overflow Cover: Yes	