
TECHNICAL DATA SHEET





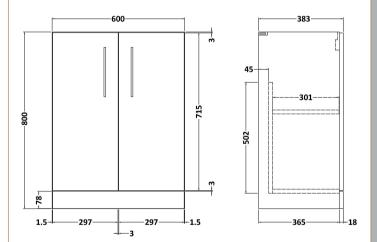
TECHNICAL DATA SHEET

ROXOR

Sales Code: NVF1703

Description: 600 Fs 2-Door Unit (365 Deep)





Product Dimensions			
Height (mm):	800		
Width (mm):	600		
Depth (mm):	383		
Nett Weight (kg):	17		
Packaging Dimensions			
Height (mm):	835		
Width (mm):	620		
Depth (mm):	375		
Gross Weight (kg):	17.5		
Packaging Data			
Box Colour:	Brown Cardboard Box		
Box Qty:	1		
Label Size:	100 x 50		
Label Colour:	White Label		
Label Qty:	2		
Outer Box Dimensions (If A	Applicable)		
Height (mm):	-rr		
Width (mm):			
Depth (mm):			
Gross Weight (kg):			
Barcode:	5056462611228		
Product Details			
Country of Origin:	United Kingdom		
Fitting Instruction:	No		
CE Certification:	N/A		
FSC Certified Materials:	Yes		
Colour:	Electric Blue		
Construction Method:	Cam & Wood Dowel		
Construction Type:	Rigid		
Cabinet Finish:	MFC Smooth Matt		
Fascia Finish:	MFC Smooth Matt		
Cabinet Thickness (mm):	18		
Fascia Thickness (mm):	18		
Drawer Included:	No		
Drawer Type:	Not Applicable		
No of Shelves:	1		
Hinge Type:	95 Degree Clip-On Soft Close		
Hinge Included:	Yes, Supplied		
Adjustable Legs:	No, Not Required		
Fixings Included:	Yes		
Handle Style:	Contemporary		
Waste Shroud:	No		
Handle Included:	Yes, Supplied		
Handle Type:	D-Shape		

ROXOR

0 0 0

Ø

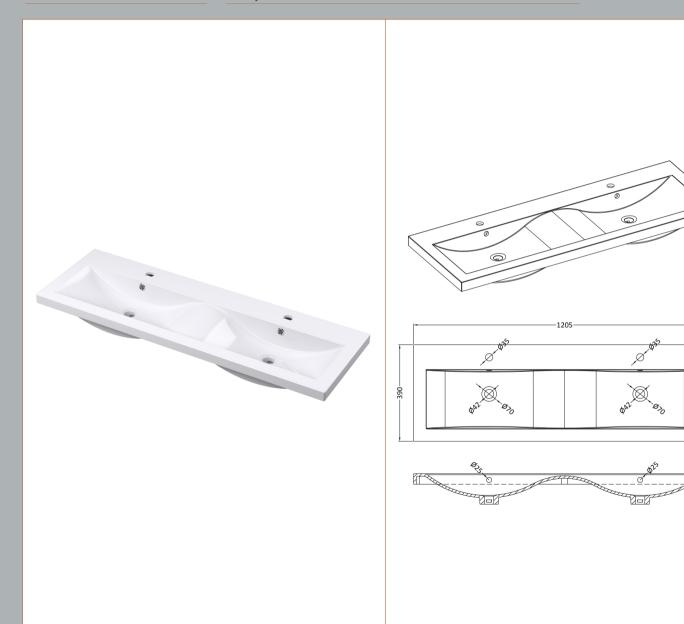
X

`Øzo

40

Sales Code: CBM424

Description: Double Ceramic Basin 1208X392



Product Dime				
Height (mm):	3	390		
Width (mm):	1	1205		
Depth (mm):	1	175		
Nett Weight (kg)	: 2	27		
Packaging Dir	mensions			
Height (mm):	2	205		
Width (mm):	1	1270		
Depth (mm):	5	510		
Gross Weight (kg	g): 2	27		
Packaging Da	ta			
Box Colour:	E	Brown Card	board Box - Printed	
Box Qty:	1	1		
Label Size:	1	100 x 50		
Label Colour:	V	White Label		
Label Qty:	2	2		
Outer Box Di	nensions (If Applic	cable)		
Height (mm):	< FF			
Width (mm):				
Depth (mm):				
Gross Weight (kg	z):			
Barcode:		056211875	826	
Product Detai	ls			
Country of Origi	n: C	China		
Fitting Instructio		10		
Certification:		RAS: N/A	WRAS No: N/A	
Product Material		/ itreous Chi	,	
Fixing Supplied:		10		
Fixing Supplied.				
Pans/Bidets:	Trap Style: Not App	licable	Includes Seat: Not Applicabl	
Seats:	Seat Type: Not Appl	icable	Material: Not Applicable	
	Function: Not Appl		Hinge Type: Not Applicable	
	Hinge Material: Not Applicable			
		producte		
Cisterns:	Operating Type: Not Applicable Fittings: Not Applicable			
	Lever Type: Not Applicable			
	,			
Basins:	Tap Hole: Two Tapholes		Chain Stay Hole: No	
	Template: Not Required		Waste Type Req: Slotted	
	Overflow Inc: Yes		Overflow Cover: Yes	