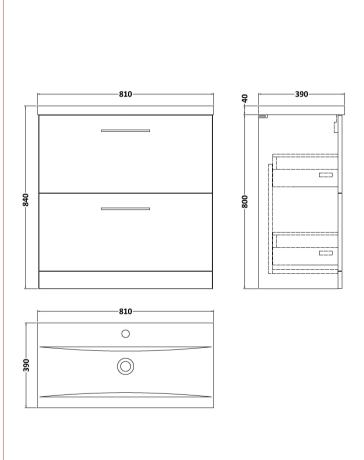
TECHNICAL DATA SHEET

ROXOR

Sales Code: ARN1735A Description: 800 Fs 2-Drawer Vanity & Basin 1



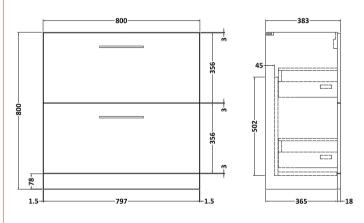


Packaging Details

Barcode: 5056462667102

Sales Code: NVF1735 Description: 800 Fs 2-Drawer Unit (365 Deep)





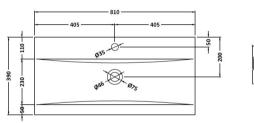
Product Dimensions	
Height (mm):	800
Width (mm):	800
Depth (mm):	383
Nett Weight (kg):	31.5
Packaging Dimensions	
Height (mm):	835
Width (mm):	832
Depth (mm):	391
Gross Weight (kg):	32
Packaging Data	
Box Colour:	Brown Cardboard Box
Box Qty:	1
Label Size:	100 x 50
Label Colour:	White Label
Label Qty:	2
Outer Box Dimensions (If App	olicable)
Height (mm):	
Width (mm):	
Depth (mm):	
Gross Weight (kg):	
Barcode:	5056462660776
Product Details	
Country of Origin:	United Kingdom
Fitting Instruction:	No
CE & UKCA:	N/A
FSC Certified Materials:	Yes
Colour:	Electric Blue
Construction Method:	Cam & Wood Dowel
Construction Type:	Rigid
Cabinet Finish:	MFC Smooth Matt
Fascia Finish:	MFC Smooth Matt
Cabinet Thickness (mm):	18
Fascia Thickness (mm):	18
Drawer Included:	Yes
Drawer Type:	80mm High Metal S/C Inc Galler
No of Shelves:	0
Hinge Type:	Not Applicable
Hinge Included:	Not Applicable
Adjustable Legs:	No, Not Required
Fixings Included:	Yes
Handle Style:	Contemporary
Waste Shroud:	Yes
Handle Included:	Yes, Supplied

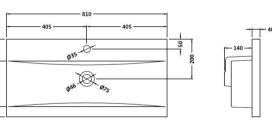
D-Shape

Handle Type:

Sales Code: NVM015 **Description:** 800 Mid Edged Basin 1 Th







Product Dime	ensions
Height (mm):	170
Width (mm):	800
Depth (mm):	390
Nett Weight (kg)): 15
Packaging Di	mensions
Height (mm):	210
Width (mm):	410
Depth (mm):	830
Gross Weight (k	g): 15
Packaging Da	ıta
Box Colour:	Brown Cardboard Box - Printed
Box Qty:	1
Label Size:	100 x 50
Label Colour:	White Label
Label Qty:	2
Outer Box Di	mensions (If Applicable)
Height (mm):	
Width (mm):	
Depth (mm):	
Gross Weight (k	g):
Barcode:	5055369043422
Product Detai	ils
Country of Origi	in: China
Fitting Instruction	on: No
Certification: Cl	E & UKCA: No WRAS: N/A WRAS No: N/A
Product Material	l: Vitreous China
Fixing Supplied:	: No
Pans/Bidets:	Trap Style: Not Applicable Includes Seat: Not Applicable
Seats:	Seat Type: Not Applicable Material: Not Applicable
	Function: Not Applicable Hinge Type: Not Applicable
	Hinge Material: Not Applicable
Cisterns:	Operating Type: Not Applicable Fittings: Not Applicable
	Lever Type: Not Applicable
Basins:	Tap Hole: One Taphole Chain Stay Hole: No
	Template: Not Required Waste Type Req: Slotted
	Overflow Inc: Yes Overflow Cover: Yes
	Inner Bowl Depth (mm): 125mm