TECHNICAL DATA SHEET

ROXOR


Sales Code: ARN2225LCM Description: 800 Wh 1-Drawer Vanity & Laminate Top

381

Packaging Details

Barcode: 5056678455128


Sales Code: LCM800 Description: Laminate Worktop 805X390x22mm



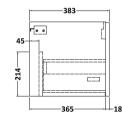


Product Dimensions		
Height (mm):	22	
Width (mm):	805	
Depth (mm):	390	
Nett Weight (kg):	2.75	
Packaging Dimensions		
Height (mm):	25	
Width (mm):	810	
Depth (mm):	455	
Gross Weight (kg):	2.75	
Packaging Data		
Box Colour:	Brown Cardboard Box	
Box Qty:	1	
Label Size:	100 x 50	
Label Colour:	White Label	
Label Qty:	1	
Outer Box Dimensions (If A	Applicable)	
Height (mm):	FF ···································	
Width (mm):		
Depth (mm):		
Gross Weight (kg):		
Barcode:	5056462624457	
Product Details		
Country of Origin:	United Kingdom	
Fitting Instruction:	No	
CE & UKCA:	N/A	
FSC Certified Materials:	Yes	
Colour:	Matt Carrera Marble	
Construction Method:	Not Applicable	
Construction Type:	Not Applicable	
Cabinet Finish:	Not Applicable	
Fascia Finish:	MFC Laminated	
Cabinet Thickness (mm):		
Fascia Thickness (mm):	22	
Drawer Included:	No	
Drawer Type:	Not Applicable	
No of Shelves:	0	
Hinge Type:	Not Applicable	
Hinge Included:	No	
Adjustable Legs:	No, Not Required	
Fixings Included:	No	
Handle Style:	Not Applicable	
Waste Shroud:	Not Applicable	
Handle Included:	No	
Handle Type:		

Sales Code: NVF2225 Description: 800 Single Drawer Unit (365 Deep)







Handle Type:

Product Dimensions		
Height (mm):	359	
Width (mm):	800	
Depth (mm):	383	
Nett Weight (kg):	17	
Packaging Dimensions		
Height (mm):	391	
Width (mm):	832	
Depth (mm):	391	
Gross Weight (kg):	17.5	
Packaging Data		
Box Colour:	Brown Cardboard Box - Printed	
Box Qty:	0	
Label Size:	0 x 0	
Label Colour:	White Label	
Label Qty:	2	
Outer Box Dimensions (If Applicable)		
Height (mm):		
Width (mm):		
Depth (mm):		
Gross Weight (kg):		
Barcode:	5056678406045	
Product Details		
Country of Origin:	China	
Fitting Instruction:	No	
CE & UKCA:	N/A	
FSC Certified Materials:	Yes	
Colour:	Satin Grey	
Construction Method:	Cam & Wood Dowel	
Construction Type:	Rigid	
Cabinet Finish:	MFC Painted Matt	
Fascia Finish:	Mdf Painted Matt	
Cabinet Thickness (mm):	16	
Fascia Thickness (mm):	18	
Drawer Included:	Yes	
Drawer Type:	80mm High Metal S/C Inc Galler	
No of Shelves:	0	
Hinge Type:	Not Applicable	
Hinge Included:	Not Applicable	
Adjustable Legs:	No, Not Required	
Fixings Included:	Yes	
Handle Style:	Contemporary	
Waste Shroud:	Yes	
Handle Included:	Yes, Supplied	

D-Shape