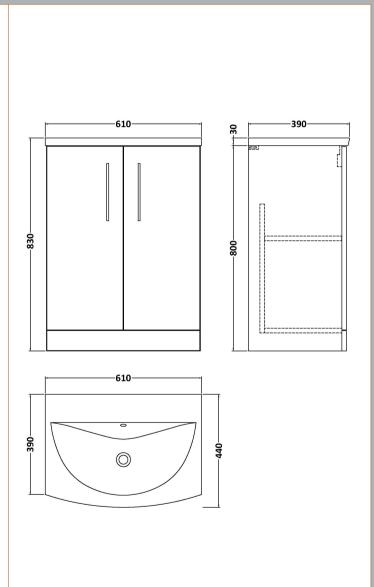
TECHNICAL DATA SHEET

ROXOR

Sales Code: ARN2903G Description: 600 Fs 2-Door Vanity & Basin 4



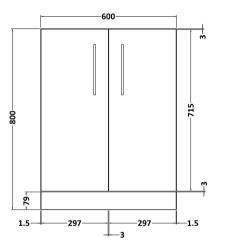


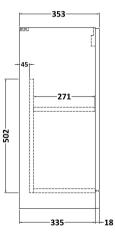
Packaging Details

Barcode: 5056678451014

Sales Code: NVF2903F **Description:** 600 Fs 2-Door Unit (365 Deep)







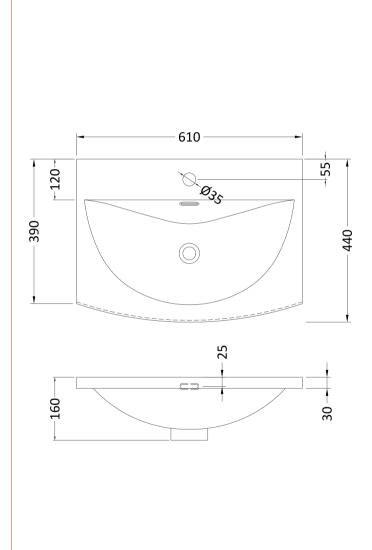
Handle Included: Handle Type:

| Product Dimensions | |
|---------------------------|-------------------------------|
| Height (mm): | 800 |
| Width (mm): | 600 |
| Depth (mm): | 383 |
| Nett Weight (kg): | 17 |
| Packaging Dimensions | |
| Height (mm): | 835 |
| Width (mm): | 620 |
| Depth (mm): | 375 |
| Gross Weight (kg): | 17.5 |
| Packaging Data | |
| Box Colour: | Brown Cardboard Box - Printed |
| Box Qty: | 1 |
| Label Size: | 100 x 50 |
| Label Colour: | White Label |
| Label Qty: | 2 |
| Outer Box Dimensions (If | Applicable) |
| Height (mm): | 11 |
| Width (mm): | |
| Depth (mm): | |
| Gross Weight (kg): | |
| Barcode: | 5056678447239 |
| Product Details | |
| Country of Origin: | China |
| Fitting Instruction: | No |
| CE & UKCA: | N/A |
| FSC Certified Materials: | Yes |
| Colour: | Indigo Blue |
| Construction Method: | Cam & Wood Dowel |
| Construction Type: | Rigid |
| Cabinet Finish: | MFC Painted Matt |
| Fascia Finish: | Mdf Painted Matt |
| Cabinet Thickness (mm): | 16 |
| Fascia Thickness (mm): | 18 |
| Drawer Included: | No |
| Drawer Type: | Not Applicable |
| No of Shelves: | 1 |
| Hinge Type: | 95 Degree Soft Close |
| Hinge Included: | Yes, Supplied |
| Adjustable Legs: | No, Not Required |
| Fixings Included: | Yes |
| Handle Style: | Contemporary |
| Waste Shroud: | No |
| Handle Included: | Yes, Supplied |
| Handla Trinai | D. Chann |

D-Shape

Sales Code: NVM043 Description: 600 Curved Basin 1Th





| 160 |
|---|
| 610 |
| 440 |
| 11 |
| |
| 190 |
| 630 |
| 415 |
| 11.5 |
| |
| Brown Cardboard Box - Printed |
| 1 |
| 100 x 50 |
| White Label |
| 2 |
| If Applicable) |
| ** / |
| |
| |
| |
| 5056462620961 |
| |
| China |
| No |
| No WRAS: N/A WRAS No: N/A |
| Vitreous China |
| No |
| |
| Not Applicable Includes Seat: Not Applicable |
| Not Applicable Material: Not Applicable |
| Not Applicable Hinge Type: Not Applicable |
| rial: Not Applicable |
| - Hot Applicable |
| Type: Not Applicable Fittings: Not Applicable |
| : Not Applicable |
| |
| One Taphole Chain Stay Hole: No |
| Not Required Waste Type Req: Slotted |
| nc: Yes Overflow Cover: Yes |
| Depth (mm): 125mm |
| |