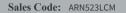
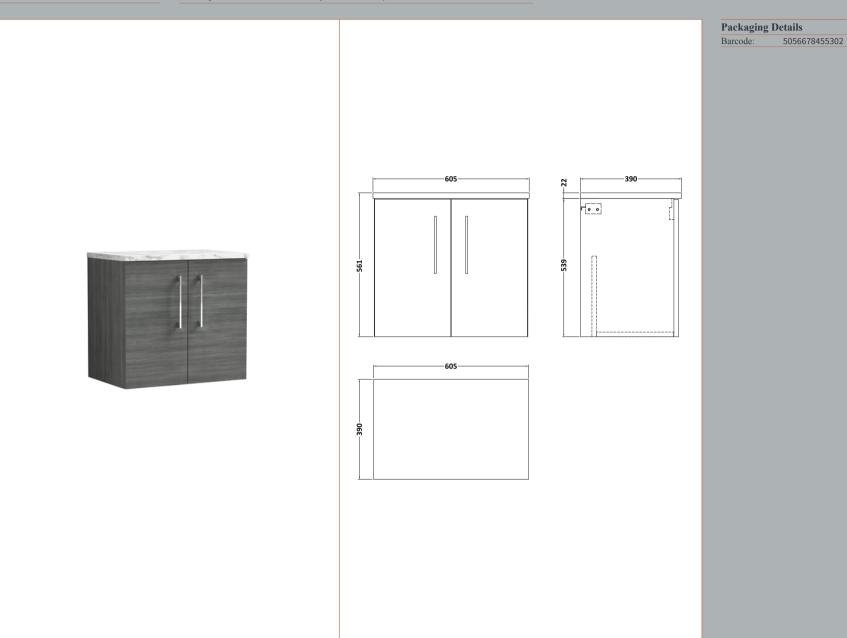
## TECHNICAL DATA SHEET





**Description:** 600 Wh 2-Door Vanity & Laminate Top




## TECHNICAL DATA SHEET

ROXOR

Sales Code: LCM600

**Description:** Laminate Worktop 605X390x22mm



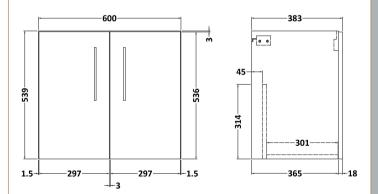
## TECHNICAL DATA SHEET

ROXOR

Sales Code: NVF523N

**Description:** 600 Wh 2-Door Unit (365 Deep)





Product Dimensions	
Height (mm):	539
Width (mm):	600
Depth (mm):	383
Nett Weight (kg):	14.2
Packaging Dimensions	
Height (mm):	560
Width (mm):	620
Depth (mm):	405
Gross Weight (kg):	14.7
Packaging Data	
Box Colour:	Brown Cardboard Box
Box Qty:	1
Label Size:	100 x 50
Label Colour:	White Label
Label Oty:	2
Outer Box Dimensions (If A	Applicable)
Height (mm):	Ppineusie)
Width (mm):	
Depth (mm):	
Gross Weight (kg):	
Barcode:	5056462660271
Product Details	
Country of Origin:	United Kingdom
Fitting Instruction:	No
CE & UKCA:	N/A
FSC Certified Materials:	Yes
Colour:	Anthracite Woodgrain
Construction Method:	Cam & Wood Dowel
Construction Type:	Rigid
Cabinet Finish:	MFC Textured Woodgrain
Fascia Finish:	MFC Textured Woodgrain
Cabinet Thickness (mm):	18
Fascia Thickness (mm):	18
Drawer Included:	No
Drawer Type:	Not Applicable
No of Shelves:	0
Hinge Type:	95 Degree Clip-On Soft Close
Hinge Included:	Yes, Supplied
Adjustable Legs:	No, Not Required
Fixings Included:	Yes
Handle Style:	Contemporary
Waste Shroud:	No
Handle Included:	Yes, Supplied
Handle Type:	D-Shape