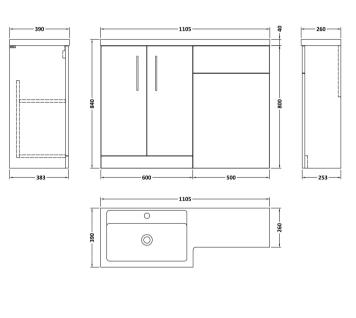
TECHNICAL DATA SHEET

ROXOR

Sales Code: ARN611L Description: 1100X390 Combination Unit Lh



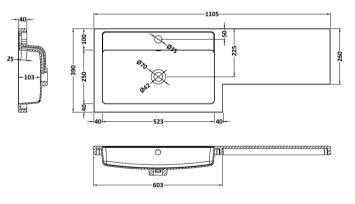


Packaging Details

Barcode: 5056462626451

Sales Code: PMB411L Description: 1100X390 L Shaped Polymarble Basin Lh



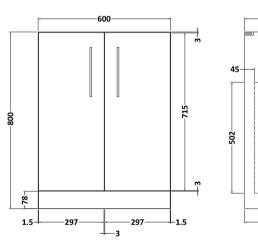


Product Dime	nsions
Height (mm):	135
Width (mm):	1105
Depth (mm):	390
Nett Weight (kg)	16
Packaging Dir	nensions
Height (mm):	190
Width (mm):	420
Depth (mm):	1160
Gross Weight (kg	g): 16.5
Packaging Dat	ta
Box Colour:	Brown Cardboard Box - Printed
Box Qty:	1
Label Size:	100 x 50
Label Colour:	White Label
Label Qty:	2
Outer Box Dir	nensions (If Applicable)
Height (mm):	
Width (mm):	
Depth (mm):	
Gross Weight (kg	x):
Barcode:	5056211874201
Product Detai	ls
Country of Origin	n: China
Fitting Instruction	n: No
Certification: CE	E & UKCA: No WRAS: N/A WRAS No: N/A
Product Material:	Polymarble
Fixing Supplied:	No
Pans/Bidets:	Two Strike Not Applicable Leading Cost, Not Applicable
rans/bluets:	Trap Style: Not Applicable Includes Seat: Not Applicable
Seats:	Seat Type: Not Applicable Material: Not Applicable
	Function: Not Applicable Hinge Type: Not Applicable
	Hinge Material: Not Applicable
Cisterns:	Operating Type: Not Applicable Fittings: Not Applicable
	Lever Type: Not Applicable
Basins:	Tap Hole: One Taphole Chain Stay Hole: No
	Template: Not Required Waste Type Req: Slotted

Inner Bowl Depth (mm): 103mm

Sales Code: NVF603N Description: 600 Fs 2-Door Unit (365 Deep)

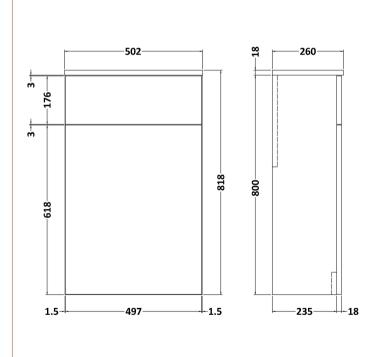




Product Dimensions	
Height (mm):	800
Width (mm):	600
Depth (mm):	383
Nett Weight (kg):	19.5
Packaging Dimensions	
Height (mm):	835
Width (mm):	620
Depth (mm):	375
Gross Weight (kg):	20
Packaging Data	
Box Colour:	Brown Cardboard Box
Box Qty:	1
Label Size:	100 x 50
Label Colour:	White Label
Label Qty:	2
Outer Box Dimensions (If A	Applicable)
Height (mm):	**
Width (mm):	
Depth (mm):	
Gross Weight (kg):	
Barcode:	5056462660202
Product Details	
Country of Origin:	United Kingdom
Fitting Instruction:	No
CE & UKCA:	N/A
FSC Certified Materials:	Yes
Colour:	Black Woodgrain
Construction Method:	Cam & Wood Dowel
Construction Type:	Rigid
Cabinet Finish:	MFC Textured Woodgrain
Fascia Finish:	MFC Textured Woodgrain
Cabinet Thickness (mm):	18
Fascia Thickness (mm):	18
Drawer Included:	No
Drawer Type:	Not Applicable
No of Shelves:	1
Hinge Type:	95 Degree Clip-On Soft Close
Hinge Included:	Yes, Supplied
Adjustable Legs:	No, Not Required
Fixings Included:	Yes
Handle Style:	Contemporary
Waste Shroud:	No
Handle Included:	Yes, Supplied
Handle Type:	D-Shape

Sales Code: NVF641N Description: 500 Wc Unit (235 Deep)





Product Dimensions	
Height (mm):	818
Width (mm):	502
Depth (mm):	260
Nett Weight (kg):	13.1
Packaging Dimensions	
Height (mm):	845
Width (mm):	525
Depth (mm):	225
Gross Weight (kg):	13.6
Packaging Data	
Box Colour:	Brown Cardboard Box
Box Qty:	1
Label Size:	100 x 50
Label Colour:	White Label
Label Qty:	2
Outer Box Dimensions (If Appl	icable)
Height (mm):	
Width (mm):	
Depth (mm):	
Gross Weight (kg):	
Barcode:	5056462660325
Product Details	
Country of Origin:	United Kingdom
Fitting Instruction:	No
CE & UKCA:	N/A
FSC Certified Materials:	Yes
Colour:	Black Woodgrain
Construction Method:	Cam & Wood Dowel
Construction Type:	Rigid
Cabinet Finish:	MFC Textured Woodgrain
Fascia Finish:	MFC Textured Woodgrain
Cabinet Thickness (mm):	18
Fascia Thickness (mm):	18
Drawer Included:	No
Drawer Type:	Not Applicable
No of Shelves:	0
Hinge Type:	Not Applicable
Hinge Included:	No
Adjustable Legs:	No, Not Required
Fixings Included:	Yes
Handle Style:	Not Applicable
Waste Shroud:	No
Handle Included:	No
Handle Type:	Not Applicable