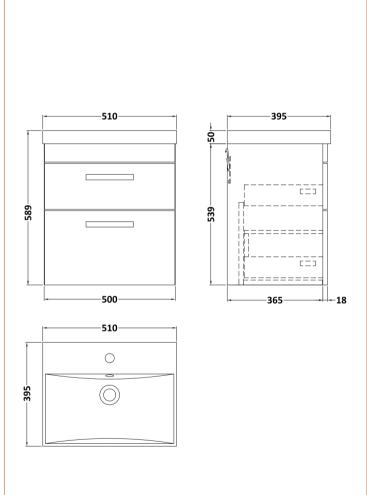
TECHNICAL DATA SHEET

ROXOR

Sales Code: ATH018D Description: 500 Wh 2-Drawer Vanity & Basin 3



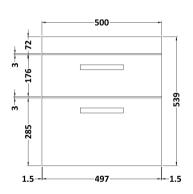


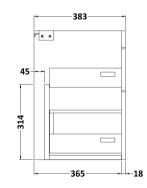
Packaging Details

Barcode: 5056211863878

Sales Code: MOD592 Description: 500 Wall Hung 2-Drawer Basin Unit







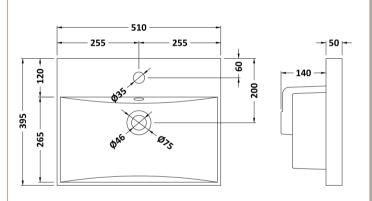
Handle Type:

Product Dimensions		
Height (mm):	538	
Width (mm):	500	
Depth (mm):	383	
Nett Weight (kg):	17.5	
Packaging Dimensions		
Height (mm):	560	
Width (mm):	520	
Depth (mm):	405	
Gross Weight (kg):	18	
Packaging Data		
Box Colour:	Brown Cardboard Box	
Box Qty:	1	
Label Size:	100 x 50	
Label Colour:	White Label	
Label Qty:	2	
Outer Box Dimensions (If Applicable)		
Height (mm):		
Width (mm):		
Depth (mm):		
Gross Weight (kg):		
Barcode:	5055275825457	
Product Details		
Country of Origin:	United Kingdom	
Fitting Instruction:	No	
CE & UKCA:	N/A	
FSC Certified Materials:	Yes	
Colour:	Anthracite Woodgrain	
Construction Method:	Cam & Wood Dowel	
Construction Type:	Rigid	
Cabinet Finish:	MFC Textured Woodgrain	
Fascia Finish:	MFC Textured Woodgrain	
Cabinet Thickness (mm):	18	
Fascia Thickness (mm):	18	
Drawer Included:	Yes	
Drawer Type:	80mm High Metal Softclose	
No of Shelves:	0	
Hinge Type:	Not Applicable	
Hinge Included:	Not Applicable	
Adjustable Legs:	No, Not Required	
Fixings Included:	Yes	
Handle Style:	Contemporary	
Waste Shroud:	Yes	
Handle Included:	Yes, Supplied	

D-Shape

Sales Code: NVM032 Description: 500 Thin Edged Basin 1Th





Product Dime	nsions	
Height (mm):	170	
Width (mm):	510	
Depth (mm):	395	
Nett Weight (kg)		
Packaging Dir		
Height (mm):	190	
Width (mm):	530	
Depth (mm):	415	
Gross Weight (kg	g): 10	
Packaging Dat	ta	
Box Colour:	Brown Cardb	oard Box - Printed
Box Qty:	1	
Label Size:	100 x 50	
Label Colour:	White Label	
Label Qty:	2	
Outer Box Dir	nensions (If Applicable)	
Height (mm):		
Width (mm):		
Depth (mm):		
Gross Weight (kg	g):	
Barcode:	50562118534	11
Product Detai	ls	
Country of Origin	n: China	
Fitting Instruction		
Certification: CE	E & UKCA: No WRAS: N/A	WRAS No: N/A
Product Material:	: Vitreous Chin	a
Fixing Supplied:	No	
TO (10.1.1.)	m	
Pans/Bidets:	Trap Style: Not Applicable	Includes Seat: Not Applicable
Seats:	Seat Type: Not Applicable	Material: Not Applicable
24		Hinge Type: Not Applicable
	Hinge Material: Not Applicable	
C' 1	O C T Not As It II	Tital All All In In
Cisterns:		
	Lever Type: Not Applicable	
Basins:	Tap Hole: One Taphole (Chain Stay Hole: No
		Vaste Type Req: Slotted
		Overflow Cover: Yes
	Inner Bowl Depth (mm): 125mm	