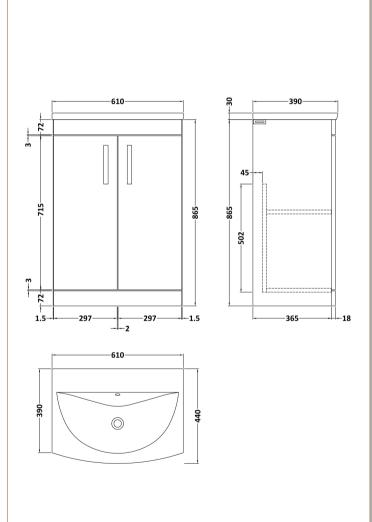
TECHNICAL DATA SHEET

ROXOR

Sales Code: ATH025G Description: 600 Fs 2-Door Vanity & Basin 4



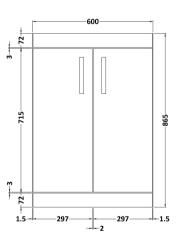


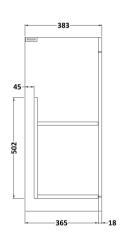
Packaging Details

Barcode: 5056462621753

Sales Code: MOD503 Description: 600 2-Door F/S Unit







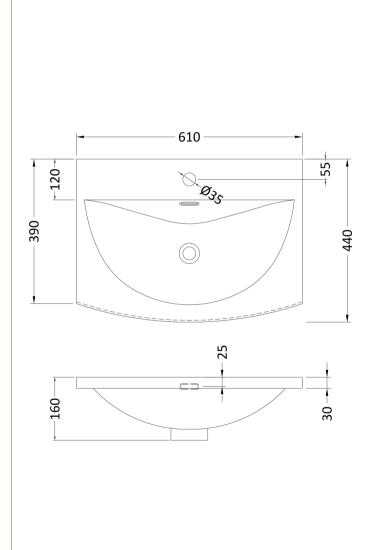
Handle Type:

Product Dimensions	
Height (mm):	865
Width (mm):	600
Depth (mm):	383
Nett Weight (kg):	21
Packaging Dimensions	
Height (mm):	405
Width (mm):	620
Depth (mm):	885
Gross Weight (kg):	21.5
Packaging Data	
Box Colour:	Brown Cardboard Box
Box Qty:	1
Label Size:	100 x 50
Label Colour:	White Label
Label Qty:	2
Outer Box Dimensions (If	Applicable)
Height (mm):	**
Width (mm):	
Depth (mm):	
Gross Weight (kg):	
Barcode:	5055275825495
Product Details	
Country of Origin:	United Kingdom
Fitting Instruction:	No
CE & UKCA:	N/A
FSC Certified Materials:	Yes
Colour:	Anthracite Woodgrain
Construction Method:	Cam & Wood Dowel
Construction Type:	Rigid
Cabinet Finish:	MFC Textured Woodgrain
Fascia Finish:	MFC Textured Woodgrain
Cabinet Thickness (mm):	18
Fascia Thickness (mm):	18
Drawer Included:	No
Drawer Type:	Not Applicable
No of Shelves:	1
Hinge Type:	95 Degree Clip-On Soft Close
Hinge Included:	Yes, Supplied
Adjustable Legs:	No, Not Required
Fixings Included:	Yes
Handle Style:	Contemporary
Waste Shroud:	No
Handle Included:	Yes, Supplied

D-Shape

Sales Code: NVM043 Description: 600 Curved Basin 1Th





160	
610	
440	
11	
190	
630	
415	
11.5	
Brown Cardboard Box - Printed	
1	
100 x 50	
White Label	
2	
If Applicable)	
** /	
5056462620961	
China	
No	
No WRAS: N/A WRAS No: N/A	
Vitreous China	
No	
Not Applicable Includes Seat: Not Applicable	
Not Applicable Material: Not Applicable	
Not Applicable Hinge Type: Not Applicable	
rial: Not Applicable	
- Hot Applicable	
Type: Not Applicable Fittings: Not Applicable	
Lever Type: Not Applicable	
One Taphole Chain Stay Hole: No	
Not Required Waste Type Req: Slotted	
nc: Yes Overflow Cover: Yes	
Depth (mm): 125mm	