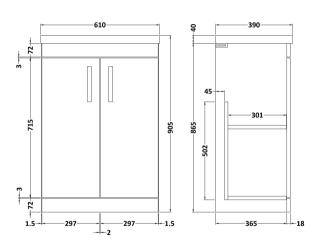
TECHNICAL DATA SHEET

ROXOR

Sales Code: ATH026A Description: 600 Fs 2-Door Vanity & Basin 1



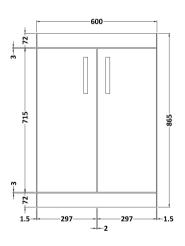


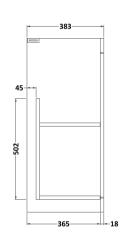
Packaging Details

Barcode: 5055275899458

Sales Code: MOD603 Description: 600 Floor Standing 2-Door Basin Unit







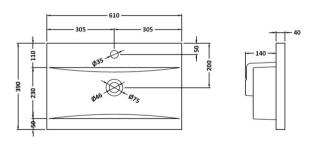
Handle Type:

Product Dimensions	
Height (mm):	865
Width (mm):	600
Depth (mm):	383
Nett Weight (kg):	21
Packaging Dimensions	
Height (mm):	405
Width (mm):	620
Depth (mm):	885
Gross Weight (kg):	21.5
Packaging Data	
Box Colour:	Brown Cardboard Box
Box Qty:	1
Label Size:	100 x 50
Label Colour:	White Label
Label Qty:	2
Outer Box Dimensions (If	Applicable)
Height (mm):	**
Width (mm):	
Depth (mm):	
Gross Weight (kg):	
Barcode:	5055275825501
Product Details	
Country of Origin:	United Kingdom
Fitting Instruction:	No
CE & UKCA:	N/A
FSC Certified Materials:	Yes
Colour:	Black Woodgrain
Construction Method:	Cam & Wood Dowel
Construction Type:	Rigid
Cabinet Finish:	MFC Textured Woodgrain
Fascia Finish:	MFC Textured Woodgrain
Cabinet Thickness (mm):	18
Fascia Thickness (mm):	18
Drawer Included:	No
Drawer Type:	Not Applicable
No of Shelves:	1
Hinge Type:	95 Degree Clip-On Soft Close
Hinge Included:	Yes, Supplied
Adjustable Legs:	No, Not Required
Fixings Included:	Yes
Handle Style:	Contemporary
Waste Shroud: Handle Included:	No Vos Supplied
rrandle included:	Yes, Supplied

D-Shape

Sales Code: NVM013 Description: 600 Mid-Edged Basin 1 Th





Product Dime	nsions
Height (mm):	180
Width (mm):	610
Depth (mm):	390
Nett Weight (kg)	: 11
Packaging Di	mensions
Height (mm):	200
Width (mm):	410
Depth (mm):	630
Gross Weight (kg	g): 11
Packaging Da	ta
Box Colour:	Brown Cardboard Box - Printed
Box Qty:	1
Label Size:	100 x 50
Label Colour:	White Label
Label Qty:	2
Outer Box Di	mensions (If Applicable)
Height (mm):	
Width (mm):	
Depth (mm):	
Gross Weight (k	g):
Barcode:	5055369043415
Product Detai	ls
Country of Origi	n: China
Fitting Instructio	n: No
Certification: Cl	E & UKCA: No WRAS: N/A WRAS No: N/A
Product Material	: Vitreous China
Fixing Supplied:	No
Pans/Bidets:	Trap Style: Not Applicable Includes Seat: Not Applicable
Seats:	Seat Type: Not Applicable Material: Not Applicable
	Function: Not Applicable Hinge Type: Not Applicable
	Hinge Material: Not Applicable
Cisterns:	Operating Type: Not Applicable Fittings: Not Applicable
	Lever Type: Not Applicable
	Level Type. Not Applicable
Basins:	Tap Hole: One Taphole Chain Stay Hole: No
	Template: Not Required Waste Type Req: Slotted
	Overflow Inc: Yes Overflow Cover: Yes