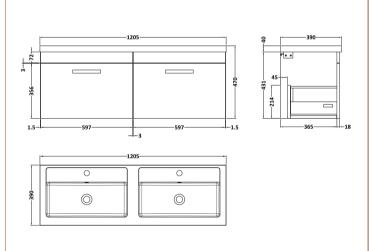
TECHNICAL DATA SHEET

ROXOR

Sales Code: ATH036C Description: 1200 Wh 2-Drawer Vanity & Double Basin



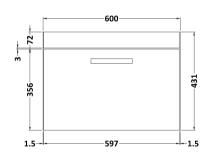


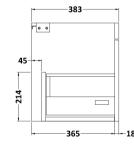
Packaging Details

Barcode: 5056211815297

Sales Code: MOC183 Description: 600 Wall Hung Single Drawer Basin Unit








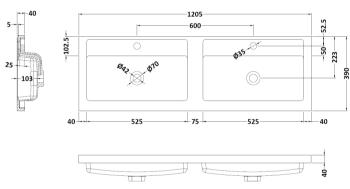
Handle Type:

Product Dimensions	
Height (mm):	430
Width (mm):	600
Depth (mm):	383
Nett Weight (kg):	13
Packaging Dimensions	
Height (mm):	450
Width (mm):	620
Depth (mm):	405
Gross Weight (kg):	13.5
Packaging Data	
Box Colour:	Brown Cardboard Box
Box Oty:	1
Label Size:	100 x 50
Label Colour:	White Label
Label Qty:	2
Outer Box Dimensions (If Ap	plicable)
Height (mm):	,
Width (mm):	
Depth (mm):	
Gross Weight (kg):	
Barcode:	5055275828502
Product Details	
Country of Origin:	United Kingdom
Fitting Instruction:	No
CE & UKCA:	N/A
FSC Certified Materials:	Yes
Colour:	Driftwood
Construction Method:	Cam & Wood Dowel
Construction Type:	Rigid
Cabinet Finish:	MFC Textured Woodgrain
Fascia Finish:	MFC Textured Woodgrain
Cabinet Thickness (mm):	18
Fascia Thickness (mm):	18
Drawer Included:	Yes
Drawer Type:	80mm High Metal Softclose
No of Shelves:	0
Hinge Type:	Not Applicable
Hinge Included:	Not Applicable
Adjustable Legs:	No, Not Required
Fixings Included:	Yes
Handle Style:	Contemporary
Waste Shroud:	Yes
Handle Included:	Yes, Supplied

D-Shape

Sales Code: PMB424 Description: Double Polymarble Basin 1205 X 390





Product Dime		
Height (mm):	390	
Width (mm):	1205	
Depth (mm):	157	
Nett Weight (kg)		
Packaging Dir	mensions	
Height (mm):	100	
Width (mm):	1205	
Depth (mm):	400	
Gross Weight (kg	g): 18.12	
Packaging Dat	ıta	
Box Colour:	Brown Cardboard Box - Printed	
Box Qty:	1	
Label Size:	100 x 50	
Label Colour:	White Label	
Label Qty:	2	
Outer Box Dir	mensions (If Applicable)	
Height (mm):		
Width (mm):		
Depth (mm):		
Gross Weight (kg	g):	
Barcode:	5056211815136	
Product Detai	ils	
Country of Origin	in: China	
Fitting Instruction	on: No	
Certification: CE	E & UKCA: No WRAS: N/A WRAS No: N/A	
Product Material:	l: Polymarble	
Fixing Supplied:	. No	
	·	
Pans/Bidets:	Trap Style: Not Applicable Includes Seat: Not Applicable	olicable
Seats:	Seat Type: Not Applicable Material: Not Applical	nle
Scats.	Function: Not Applicable Hinge Type: Not Appli	
	Hinge Material: Not Applicable	cabic
	Timge material. Not Applicable	
<u>C. 1</u>	On antina Tanan Nat Applicable - Ettina - Nat Applicable	. I. I.
Cisterns:	Operating Type: Not Applicable Fittings: Not Applica	able
	Lever Type: Not Applicable	
Basins:	Tap Hole: Two Tapholes Chain Stay Hole: No	
	Template: Not Required Waste Type Req: Slotte	d
	Overflow Inc: Yes Overflow Cover: Yes	
	Inner Bowl Depth (mm): 103 mm	