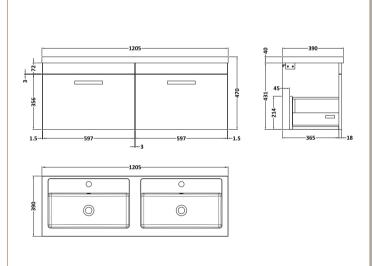
TECHNICAL DATA SHEET

ROXOR

Sales Code: ATH042C Description: 1200 Wh 2-Drawer Vanity & Double Basin



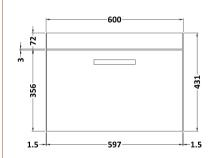


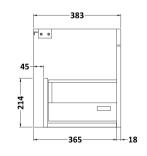
Packaging Details

Barcode: 5056211815341

Sales Code: MOC583 Description: 600 Wall Hung Single Drawer Basin Unit








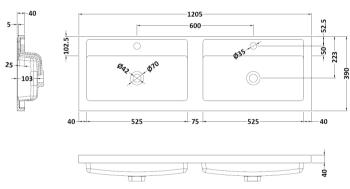
Product Dimensions		
Height (mm):	430	
Width (mm):	600	
Depth (mm):	383	
Nett Weight (kg):	16	
Packaging Dimensions		
Height (mm):	450	
Width (mm):	620	
Depth (mm):	405	
Gross Weight (kg):	16	
Packaging Data		
Box Colour:	Brown Cardboard Box	
Box Qty:	1	
Label Size:	100 x 50	
Label Colour:	White Label	
Label Qty:	2	
Outer Box Dimensions (If Applicable)		
Height (mm):		
Width (mm):		
Depth (mm):		
Gross Weight (kg):		
Barcode:	5055275880463	
Product Details		
Country of Origin:	United Kingdom	
Fitting Instruction:	No	
CE & UKCA:	N/A	
FSC Certified Materials:	Yes	
Colour:	Stone Grey	
Construction Method:	Cam & Wood Dowel	
Construction Type:	Rigid	
Cabinet Finish:	MFC Smooth Matt	
Fascia Finish:	MFC Smooth Matt	
Cabinet Thickness (mm):	18	
Fascia Thickness (mm):	18	
Drawer Included:	Yes	
Drawer Type:	80mm High Metal Softclose	
No of Shelves:	0	
Hinge Type:	Not Applicable	
Hinge Included:	Not Applicable	
Adjustable Legs:	No, Not Required	
Fixings Included:	Yes	
Handle Style:	Contemporary	
Waste Shroud:	Yes	
Handle Included:	Yes, Supplied	

D-Shape

Handle Type:

Sales Code: PMB424 Description: Double Polymarble Basin 1205 X 390





Product Dime		
Height (mm):	390	
Width (mm):	1205	
Depth (mm):	157	
Nett Weight (kg)		
Packaging Dir	nensions	
Height (mm):	100	
Width (mm):	1205	
Depth (mm):	400	
Gross Weight (kg	g): 18.12	
Packaging Dat	ta	
Box Colour:	Brown (Cardboard Box - Printed
Box Qty:	1	
Label Size:	100 X	50
Label Colour:	White L	abel
Label Qty:	2	
Outer Box Dir	nensions (If Applicable)	
Height (mm):		
Width (mm):		
Depth (mm):		
Gross Weight (kg	g):	
Barcode:	5056211	1815136
Product Detai	ls	
Country of Origin	n: China	
Fitting Instruction	n: No	
Certification: CE	E & UKCA: No WRAS:	N/A WRAS No: N/A
Product Material:	Polyma	rble
Fixing Supplied:	No	
Pans/Bidets:	Trap Style: Not Applicable	Includes Seat: Not Applicable
Seats:	Seat Type: Not Applicable	Material: Not Applicable
- Scatts.	Function: Not Applicable	Hinge Type: Not Applicable
Hinge Material: Not Applicable Hinge Material: Not Applicable		
	Timge material. Not Applied	
Cisterns:	Operating Type: Not Applic	cable Fittings: Not Applicable
Cisterns: Operating Type: Not Applicable Fittings: Not Applicable Lever Type: Not Applicable		
	Level Type. Not Applicable	-
Basins:	Tap Hole: Two Tapholes	Chain Stay Hole: No
	Template: Not Required	Waste Type Req: Slotted
	Overflow Inc: Yes	Overflow Cover: Yes
	Inner Bowl Depth (mm): 10	
	miler Bowr Depuir (milli). 10	5 111111