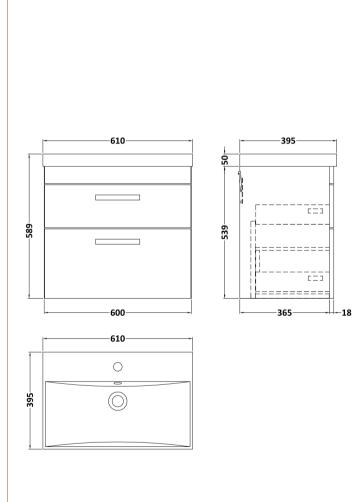
## TECHNICAL DATA SHEET

## ROXOR

Sales Code: ATH045D Description: 600 Wh 2-Drawer Vanity & Basin 3



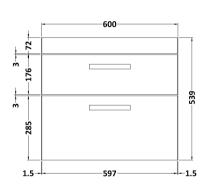


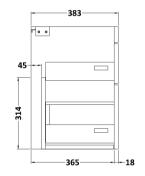


Barcode: 5056211864738

Sales Code: MOC693 Description: 600 Wall Hung 2-Drawer Basin Unit







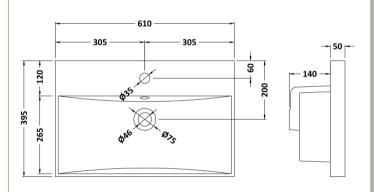
<b>Product Dimensions</b>		
Height (mm):	538	
Width (mm):	600	
Depth (mm):	383	
Nett Weight (kg):	20.5	
<b>Packaging Dimensions</b>		
Height (mm):	560	
Width (mm):	620	
Depth (mm):	405	
Gross Weight (kg):	21	
Packaging Data		
Box Colour:	Brown Cardboard Box	
Box Qty:	1	
Label Size:	100 x 50	
Label Colour:	White Label	
Label Qty:	2	
Outer Box Dimensions (If A	Applicable)	
Height (mm):		
Width (mm):		
Depth (mm):		
Gross Weight (kg):		
Barcode:	5055275881378	
<b>Product Details</b>		
Country of Origin:	United Kingdom	
Fitting Instruction:	No	
CE & UKCA:	N/A	
FSC Certified Materials:	Yes	
Colour:	Natural Oak	
Construction Method:	Cam & Wood Dowel	
Construction Type:	Rigid	
Cabinet Finish:	MFC Textured Woodgrain	
Fascia Finish:	MFC Textured Woodgrain	
Cabinet Thickness (mm):	18	
Fascia Thickness (mm):	18	
Drawer Included:	Yes	
Drawer Type:	80mm High Metal Softclose	
No of Shelves:	0	
Hinge Type:	Not Applicable	
Hinge Included:	Not Applicable	
Adjustable Legs:	No, Not Required	
Fixings Included:	Yes	
Handle Style:	Contemporary	
Waste Shroud:	Yes	
Handle Included:	Yes, Supplied	

D-Shape

Handle Type:

Sales Code: NVM033 Description: 600 Thin Edged Basin 1Th





Product Dime	natons
Height (mm):	170
Width (mm):	610
Depth (mm):	395
Nett Weight (kg)	
Packaging Di	
Height (mm):	190
Width (mm):	630
Depth (mm):	415
Gross Weight (kg	-
<b>Packaging Da</b>	
Box Colour:	Brown Cardboard Box - Printed
Box Qty:	1
Label Size:	100 x 50
Label Colour:	White Label
Label Qty:	2
Outer Box Di	mensions (If Applicable)
Height (mm):	
Width (mm):	
Depth (mm):	
Gross Weight (kg	g):
Barcode:	5056211853428
<b>Product Detail</b>	ils
Country of Origi	in: China
Fitting Instructio	on: No
Certification: Cl	E & UKCA: No WRAS: N/A WRAS No: N/A
Product Material	l: Vitreous China
Fixing Supplied:	: No
Pans/Bidets:	Trap Style: Not Applicable Includes Seat: Not Applicable
Seats:	Seat Type: Not Applicable Material: Not Applicable
- Settes:	Function: Not Applicable Hinge Type: Not Applicable
	Hinge Material: Not Applicable
	Times material. Not Applicable
- C1	O C T NAME OF THE PROOF OF THE PARTY.
Cisterns:	Operating Type: Not Applicable Fittings: Not Applicable
	Lever Type: Not Applicable
Basins:	Tap Hole: One Taphole Chain Stay Hole: No
	Template: Not Required Waste Type Req: Slotted
	Overflow Inc: Yes Overflow Cover: Yes
	Inner Bowl Depth (mm): 125mm