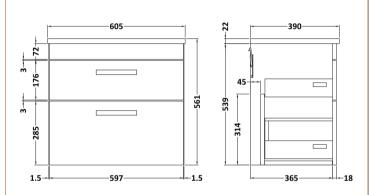
TECHNICAL DATA SHEET

ROXOR

Sales Code: ATH045LBG Description: 600 W/H 2-Drawer Unit & Lam Worktop



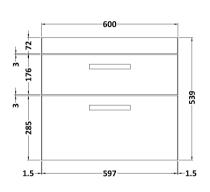


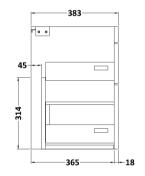
Packaging Details

Barcode: 5056462613130

Sales Code: MOC693 Description: 600 Wall Hung 2-Drawer Basin Unit







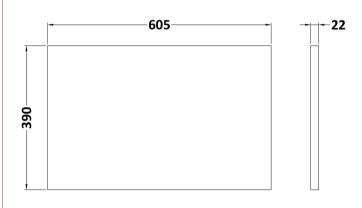
Product Dimensions		
Height (mm):	538	
Width (mm):	600	
Depth (mm):	383	
Nett Weight (kg):	20.5	
Packaging Dimensions		
Height (mm):	560	
Width (mm):	620	
Depth (mm):	405	
Gross Weight (kg):	21	
Packaging Data		
Box Colour:	Brown Cardboard Box	
Box Qty:	1	
Label Size:	100 x 50	
Label Colour:	White Label	
Label Qty:	2	
Outer Box Dimensions (If A	Applicable)	
Height (mm):		
Width (mm):		
Depth (mm):		
Gross Weight (kg):		
Barcode:	5055275881378	
Product Details		
Country of Origin:	United Kingdom	
Fitting Instruction:	No	
CE & UKCA:	N/A	
FSC Certified Materials:	Yes	
Colour:	Natural Oak	
Construction Method:	Cam & Wood Dowel	
Construction Type:	Rigid	
Cabinet Finish:	MFC Textured Woodgrain	
Fascia Finish:	MFC Textured Woodgrain	
Cabinet Thickness (mm):	18	
Fascia Thickness (mm):	18	
Drawer Included:	Yes	
Drawer Type:	80mm High Metal Softclose	
No of Shelves:	0	
Hinge Type:	Not Applicable	
Hinge Included:	Not Applicable	
Adjustable Legs:	No, Not Required	
Fixings Included:	Yes	
Handle Style:	Contemporary	
Waste Shroud:	Yes	
Handle Included:	Yes, Supplied	

D-Shape

Handle Type:

Sales Code: LBG600 Description: Laminate Worktop 605X390x22mm





Product Dimensions	
Height (mm):	22
Width (mm):	605
Depth (mm):	390
Nett Weight (kg):	2
Packaging Dimensions	
Height (mm):	
Width (mm):	610
Depth (mm):	455
Gross Weight (kg):	2
Packaging Data	
	Brown Cardboard Box
Box Colour:	1
Box Qty: Label Size:	100 x 50
Label Colour:	White Label
	white Label 1
Label Qty:	_
Outer Box Dimensions (If A	аррисавіе)
Height (mm):	
Width (mm):	
Depth (mm):	
Gross Weight (kg):	
Barcode:	5056211874164
Product Details	
Country of Origin:	United Kingdom
Fitting Instruction:	No
CE & UKCA:	N/A
FSC Certified Materials:	Yes
Colour:	Bellato Grey
Construction Method:	Not Applicable
Construction Type:	Not Applicable
Cabinet Finish:	Not Applicable
Fascia Finish:	MFC Laminated
Cabinet Thickness (mm):	
Fascia Thickness (mm):	22
Drawer Included:	No
Drawer Type:	Not Applicable
No of Shelves:	0
Hinge Type:	Not Applicable
Hinge Included:	No
Adjustable Legs:	No, Not Required
Fixings Included:	No
Handle Style:	Not Applicable
Waste Shroud:	Not Applicable
Handle Included:	No
Handle Type:	Not Applicable