## TECHNICAL DATA SHEET

## ROXOR

-395-

20

Sales Code: ATH048D Description: 600 Wh 2-Drawer Vanity & Basin 3



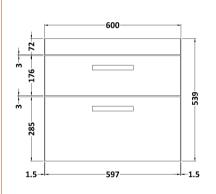
395-

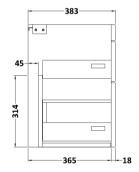
## **Packaging Details**

Barcode: 5056211864097

Sales Code: MOE193 Description: 600 Wall Hung 2-Drawer Basin Unit



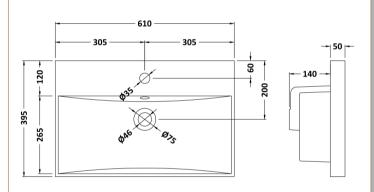




Product Dimensions	
Height (mm):	538
Width (mm):	600
Depth (mm):	383
Nett Weight (kg):	20.5
Packaging Dimensions	
Height (mm):	560
Width (mm):	620
Depth (mm):	405
Gross Weight (kg):	21
Packaging Data	
Box Colour:	Brown Cardboard Box - Printed
Box Qty:	0
Label Size:	0 x 0
Label Colour:	White Label
Label Oty:	2
Outer Box Dimensions (If A	applicable)
Height (mm):	ppieusie
Width (mm):	
Depth (mm):	
Gross Weight (kg):	
Barcode:	5055275880685
Product Details	
Country of Origin:	China
Fitting Instruction:	No
CE & UKCA:	N/A
FSC Certified Materials:	Yes
Colour:	Gloss White
Construction Method:	Cam & Wood Dowel
Construction Type:	Rigid
Cabinet Finish:	MFC Painted Gloss
Fascia Finish:	Mdf Painted Gloss
Cabinet Thickness (mm):	16
Fascia Thickness (mm):	18
Drawer Included:	Yes
Drawer Type:	80mm High Metal Softclose
No of Shelves:	0
Hinge Type:	Not Applicable
Hinge Included:	Not Applicable
Adjustable Legs:	No, Not Required
Fixings Included:	Yes
Handle Style:	Contemporary
Waste Shroud:	Yes
Handle Included:	Yes, Supplied

Sales Code: NVM033 Description: 600 Thin Edged Basin 1Th





Product Dime	natons	
Height (mm):	170	
Width (mm):	610	
Depth (mm):	395	
Nett Weight (kg)		
Packaging Di		
Height (mm):	190	
Width (mm):	630	
Depth (mm):	415	
Gross Weight (kg	-	
<b>Packaging Da</b>		
Box Colour:	Brown Cardboard Box - Printed	
Box Qty:	1	
Label Size:	100 x 50	
Label Colour:	White Label	
Label Qty:	2	
Outer Box Di	mensions (If Applicable)	
Height (mm):		
Width (mm):		
Depth (mm):		
Gross Weight (kg	g):	
Barcode:	5056211853428	
<b>Product Detail</b>	ils	
Country of Origi	in: China	
Fitting Instructio	on: No	
Certification: Cl	E & UKCA: No WRAS: N/A WRAS No: N/A	
Product Material	l: Vitreous China	
Fixing Supplied:	: No	
Pans/Bidets:	Trap Style: Not Applicable Includes Seat: Not Applicable	
Seats:	Seat Type: Not Applicable Material: Not Applicable	
	Function: Not Applicable Hinge Type: Not Applicable	
	Hinge Material: Not Applicable	
	Times material. Not Applicable	
- C1	O C T NAME OF THE PROOF OF THE PARTY.	
Cisterns:	Operating Type: Not Applicable Fittings: Not Applicable	
	Lever Type: Not Applicable	
Basins:	Tap Hole: One Taphole Chain Stay Hole: No	
	Template: Not Required Waste Type Req: Slotted	
	Overflow Inc: Yes Overflow Cover: Yes	
	Inner Bowl Depth (mm): 125mm	