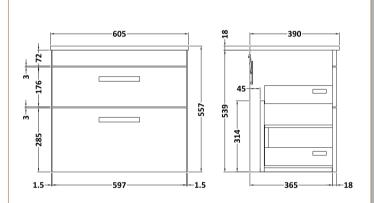
## TECHNICAL DATA SHEET

## ROXOR

Sales Code: ATH049W Description: 600 Wh 2-Drawer Vanity & Worktop



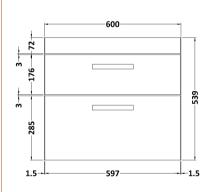


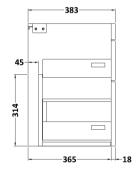
## **Packaging Details**

Barcode: 5056211801726

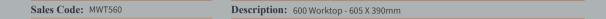
Sales Code: MOC593 Description: 600 Wall Hung 2-Drawer Basin Unit

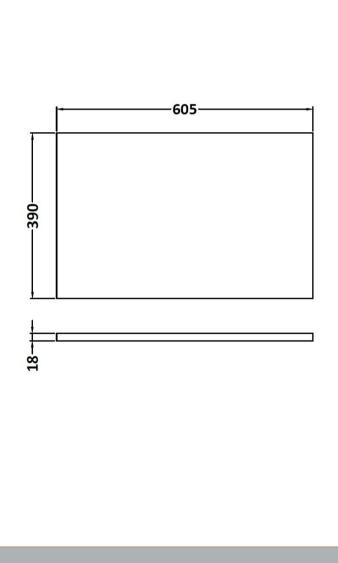






| Product Dimensions         |                           |
|----------------------------|---------------------------|
| Height (mm):               | 538                       |
| Width (mm):                | 600                       |
| Depth (mm):                | 383                       |
| Nett Weight (kg):          | 28                        |
| Packaging Dimensions       | 20                        |
| Height (mm):               | 560                       |
| Width (mm):                | 620                       |
| Depth (mm):                | 405                       |
| Gross Weight (kg):         | 28                        |
| Packaging Data             |                           |
| Box Colour:                | Brown Cardboard Box       |
| Box Qty:                   | 1                         |
| Label Size:                | 100 x 50                  |
| Label Colour:              | White Label               |
| Label Oty:                 | 2                         |
| Outer Box Dimensions (If A | <del>_</del>              |
| Height (mm):               | xppicable)                |
| Width (mm):                |                           |
| Depth (mm):                |                           |
| Gross Weight (kg):         |                           |
| Barcode:                   | 5055275880470             |
| Product Details            | 3332.3333.13              |
| Country of Origin:         | United Kingdom            |
| Fitting Instruction:       | No                        |
| CE & UKCA:                 | N/A                       |
| FSC Certified Materials:   | Yes                       |
| Colour:                    | Stone Grey                |
| Construction Method:       | Cam & Wood Dowel          |
| Construction Type:         | Rigid                     |
| Cabinet Finish:            | MFC Smooth Matt           |
| Fascia Finish:             | MFC Smooth Matt           |
| Cabinet Thickness (mm):    | 18                        |
| Fascia Thickness (mm):     | 18                        |
| Drawer Included:           | Yes                       |
| Drawer Type:               | 80mm High Metal Softclose |
| No of Shelves:             | 0                         |
| Hinge Type:                | Not Applicable            |
| Hinge Included:            | Not Applicable            |
| Adjustable Legs:           | No, Not Required          |
| Fixings Included:          | Yes                       |
| Handle Style:              | Contemporary              |
| Waste Shroud:              | Yes                       |
| Handle Included:           | Yes, Supplied             |
| Handle Type:               | D-Shape                   |
|                            |                           |





| Product Dimensions         |                         |
|----------------------------|-------------------------|
| Height (mm):               | 18                      |
| Width (mm):                | 605                     |
| Depth (mm):                | 390                     |
| Nett Weight (kg):          | 2.4                     |
| Packaging Dimensions       | 2.1                     |
| Height (mm):               | 25                      |
| Width (mm):                | 625                     |
| Depth (mm):                | 410                     |
| Gross Weight (kg):         | 2.5                     |
| Packaging Data             | 2.3                     |
|                            | Brown Cardboard Box     |
| Box Colour:                |                         |
| Box Qty:                   | 1                       |
| Label Size:                | 50 x 100<br>White Label |
| Label Colour:              |                         |
| Label Qty:                 | 1                       |
| Outer Box Dimensions (If A | Applicable)             |
| Height (mm):               |                         |
| Width (mm):                |                         |
| Depth (mm):                |                         |
| Gross Weight (kg):         | 505507507050            |
| Barcode:                   | 5055275897850           |
| Product Details            |                         |
| Country of Origin:         | United Kingdom          |
| Fitting Instruction:       | No                      |
| CE & UKCA:                 |                         |
| FSC Certified Materials:   | Yes                     |
| Colour:                    | Stone Grey              |
| Construction Method:       | Not Applicable          |
| Construction Type:         | Not Applicable          |
| Cabinet Finish:            | Not Applicable          |
| Fascia Finish:             | MFC Smooth Matt         |
| Cabinet Thickness (mm):    |                         |
| Fascia Thickness (mm):     | 18                      |
| Drawer Included:           | Not Applicable          |
| Drawer Type:               | Not Applicable          |
| No of Shelves:             | Not Applicable          |
| Hinge Type:                | Not Applicable          |
| Hinge Included:            | Not Applicable          |
| Adjustable Legs:           | Not Applicable          |
| Fixings Included:          | Yes                     |
| Handle Style:              | Not Applicable          |
| Waste Shroud:              | Not Applicable          |
| Handle Included:           | Not Applicable          |
| Handle Type:               | Not Applicable          |