
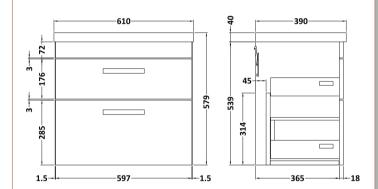
## TECHNICAL DATA SHEET





**Description:** 600 Wh 2-Drawer Vanity & Basin 1





Packaging Details
Barcode: 5056211814986

ROXOR

Sales Code: NVM013

**Description:** 600 Mid-Edged Basin 1 Th





Product Dime	nsions			
Height (mm):		180		
Width (mm):		610		
Depth (mm):		390		
Nett Weight (kg)		11		
Packaging Di	nensions			
Height (mm):		200		
Width (mm):		410		
Depth (mm):		630		
Gross Weight (kg	g):	11		
Packaging Da	ta			
Box Colour:		Brown Car	dboard Box - Printed	
Box Qty:		1		
Label Size:		100 x 50		
Label Colour:		White Label		
Label Qty:		2		
Outer Box Di	nensions (If App	licable)		
Height (mm):				
Width (mm):				
Depth (mm):				
Gross Weight (kg	g):			
Barcode:		505536904	3415	
Product Detai	ls			
Country of Origi	n:	China		
Fitting Instructio	n:	No		
Certification: CI	E & UKCA: No	WRAS: N/	A WRAS No: N/A	
Product Material	:	Vitreous Ch	iina	
Fixing Supplied:		No		
Pans/Bidets:	Trap Style: Not A	pplicable	Includes Seat: Not Applicable	
Seats:	Seat Type: Not Ap	pplicable	Material: Not Applicable	
			Hinge Type: Not Applicable	
	Hinge Material: N	lot Applicable	5	
Cisterns:	Operating Type: Not Applicable Fittings: Not Applicable			
	Lever Type: Not	Applicable		
Basins:	Tap Hole: One Taphole		Chain Stay Hole: No	
	Template: Not Re		Waste Type Req: Slotted	
	Overflow Inc: Yes		Overflow Cover: Yes	
	Inner Bowl Depth (mm): 125mm			

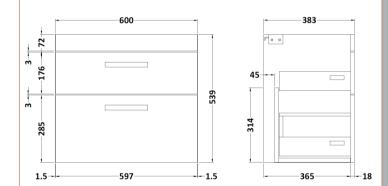
## TECHNICAL DATA SHEET

ROXOR

Sales Code: MOC393

Description: 600 Wall Hung 2-Drawer Basin Unit





Product Dimensions		
Height (mm):	538	
Width (mm):	600	
Depth (mm):	383	
Nett Weight (kg):	20.5	
Packaging Dimensions		
Height (mm):	560	
Width (mm):	620	
Depth (mm):	405	
Gross Weight (kg):	21	
Packaging Data		
Box Colour:	Brown Cardboard Box	
Box Oty:	1	
Label Size:	100 x 50	
Label Colour:	White Label	
Label Qty:	2	
Outer Box Dimensions (If	Applicable)	
Height (mm):		
Width (mm):		
Depth (mm):		
Gross Weight (kg):		
Barcode:	5055275870006	
Product Details		
Country of Origin:	China	
Fitting Instruction:	No	
CE & UKCA:	N/A	
FSC Certified Materials:	Yes	
Colour:	Gloss Grey	
Construction Method:	Cam & Wood Dowel	
Construction Type:	Rigid	
Cabinet Finish:	MFC Painted Gloss	
Fascia Finish:	Mdf Painted Gloss	
Cabinet Thickness (mm):	16	
Fascia Thickness (mm):	18	
Drawer Included:	Yes	
Drawer Type:	80mm High Metal Softclose	
No of Shelves:	0	
Hinge Type:	Not Applicable	
Hinge Included:	Not Applicable	
Adjustable Legs:	No, Not Required	
Fixings Included:	Yes	
Handle Style:	Contemporary	
Waste Shroud:	Yes	
Handle Included:	Yes, Supplied	