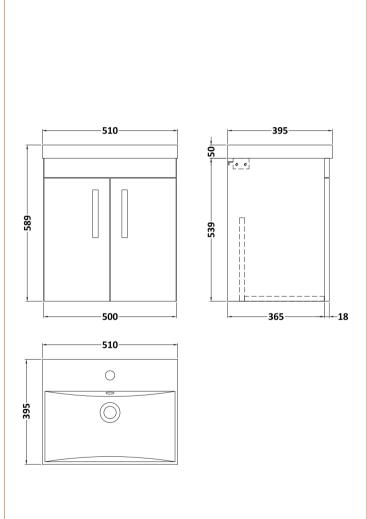
TECHNICAL DATA SHEET

ROXOR

Sales Code: ATH085D Description: 500 Wh 2-Door Vanity & Basin 3



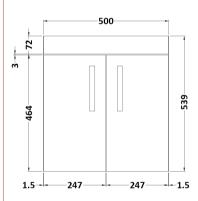


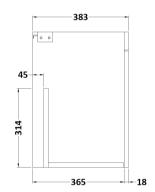
Packaging Details

Barcode: 5056211864387

Sales Code: MOD652 Description: 500 Wall Hung 2-Door Basin Unit



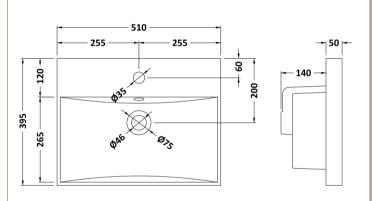




Product Dimensions		
Height (mm):	540	
Width (mm):	500	
Depth (mm):	383	
Nett Weight (kg):	11	
Packaging Dimensions		
Height (mm):	405	
Width (mm):	520	
Depth (mm):	560	
Gross Weight (kg):	11.5	
Packaging Data		
Box Colour:	Brown Cardboard Box	
Box Qty:	1	
Label Size:	100 x 50	
Label Colour:	White Label	
Label Qty:	2	
Outer Box Dimensions (If A	Applicable)	
Height (mm):	FF	
Width (mm):		
Depth (mm):		
Gross Weight (kg):		
Barcode:	5056211816218	
Product Details		
Country of Origin:	United Kingdom	
Fitting Instruction:	No	
CE & UKCA:	N/A	
FSC Certified Materials:	Yes	
Colour:	Black Woodgrain	
Construction Method:	Cam & Wood Dowel	
Construction Type:	Rigid	
Cabinet Finish:	MFC Textured Woodgrain	
Fascia Finish:	MFC Textured Woodgrain	
Cabinet Thickness (mm):	18	
Fascia Thickness (mm):	18	
Drawer Included:	No	
Drawer Type:	Not Applicable	
No of Shelves:	0	
Hinge Type:	95 Degree Clip-On Soft Close	
Hinge Included:	Yes, Supplied	
Adjustable Legs:	No, Not Required	
Fixings Included:	Yes	
Handle Style:	Contemporary	
Waste Shroud:	No	
Handle Included:	Yes, Supplied	
Handle Type:	D-Shape	

Sales Code: NVM032 Description: 500 Thin Edged Basin 1Th





Product Dime	nsions	
Height (mm):	170	
Width (mm):	510	
Depth (mm):	395	
Nett Weight (kg)		
Packaging Dir		
Height (mm):	190	
Width (mm):	530	
Depth (mm):	415	
Gross Weight (kg	g): 10	
Packaging Dat	ta	
Box Colour:	Brown Cardb	oard Box - Printed
Box Qty:	1	
Label Size:	100 x 50	
Label Colour:	White Label	
Label Qty:	2	
Outer Box Dir	nensions (If Applicable)	
Height (mm):		
Width (mm):		
Depth (mm):		
Gross Weight (kg	g):	
Barcode:	50562118534	11
Product Detai	ls	
Country of Origin	n: China	
Fitting Instruction		
Certification: CE	E & UKCA: No WRAS: N/A	WRAS No: N/A
Product Material:	: Vitreous Chin	a
Fixing Supplied:	No	
TO (10.1.1.)	m	
Pans/Bidets:	Trap Style: Not Applicable	Includes Seat: Not Applicable
Seats:	Seat Type: Not Applicable	Material: Not Applicable
21		Hinge Type: Not Applicable
	Hinge Material: Not Applicable	
C' 1	O C T Not As It II	Tital All All In In
Cisterns:	Operating Type: Not Applicable Fittings: Not Applicable	
	Lever Type: Not Applicable	
Basins:	Tap Hole: One Taphole (Chain Stay Hole: No
		Vaste Type Req: Slotted
		Overflow Cover: Yes
	Inner Bowl Depth (mm): 125mm	