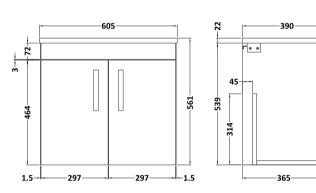
TECHNICAL DATA SHEET

ROXOR

Sales Code: ATH089LSB Description: 600 W/H 2-Door Unit & Lam Worktop



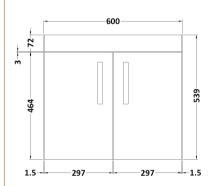


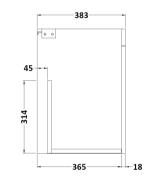
Packaging Details

Barcode: 5056462612867

Sales Code: MOC153 **Description:** 600 Wall Hung 2-Door Basin Unit




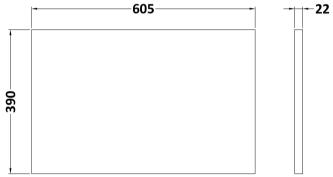




| Product Dimensions | | | | |
|--------------------------|------|------------------------------|---------|--|
| Height (mm): | | 540 | | |
| Width (mm): | | 600 | | |
| Depth (mm): | | 383 | | |
| Nett Weight (kg): | | 12.5 | | |
| Packaging Dimensions | | | | |
| Height (mm): | | 405 | | |
| Width (mm): | | 620 | | |
| Depth (mm): | | 560 | | |
| Gross Weight (kg): | | 13 | | |
| Packaging Data | | | | |
| Box Colour: | | Brown Cardboard Box | | |
| Box Qty: | | 1 | | |
| Label Size: | | 100 x 50 | | |
| Label Colour: | | White Label | | |
| Label Qty: | | 2 | | |
| Outer Box Dimensions (If | Appl | icable) | | |
| Height (mm): | | | | |
| Width (mm): | | | | |
| Depth (mm): | | | | |
| Gross Weight (kg): | | | | |
| Barcode: | | 5056211816256 | | |
| Product Details | | | | |
| Country of Origin: | | United Kingdom | | |
| Fitting Instruction: | | No | | |
| Certification: | FSC: | Yes | CE: N/A | |
| Colour: | | Driftwood | | |
| Construction Method: | | Cam & Wood Dowel | | |
| Construction Type: | | Rigid | | |
| Cabinet Finish: | | MFC Textured Woodgrain | | |
| Fascia Finish: | | MFC Textured Woodgrain | | |
| Cabinet Thickness (mm): | | 18 | | |
| Fascia Thickness (mm): | | 18 | | |
| Drawer Included: | | No | | |
| Drawer Type: | | Not Applicable | | |
| No of Shelves: | | 0 | | |
| Hinge Type: | | 95 Degree Clip-On Soft Close | | |
| Hinge Included: | | Yes, Supplied | | |
| Adjustable Legs: | | No, Not Required | | |
| Fixings Included: | | Yes | | |
| Handle Style: | | Contemporary | | |
| Handle Included: | | Yes, Supplied | | |
| Waste Shroud: | | No D. Chana | | |
| Handle Type: | | D-Shape | | |

Sales Code: LSB600 Description: Laminate Worktop 605X390x22mm





| Product Dimensions | | | | |
|-------------------------------|----------|-------------------------------|---------|--|
| Height (mm): | | 22 | | |
| Width (mm): | | 605 | | |
| Depth (mm): | | 390 | | |
| Nett Weight (kg): | | 2 | | |
| Packaging Dimensions | | | | |
| Height (mm): | | 25 | | |
| Width (mm): | | 610 | | |
| Depth (mm): | | 455 | | |
| Gross Weight (kg): | | 2 | | |
| Packaging Data | | | | |
| Box Colour: | | Brown Cardboard Box | | |
| Box Qty: | | 1 | | |
| Label Size: | | 100 x 50 | | |
| Label Colour: | | White Label | | |
| Label Qty: | | 1 | | |
| Outer Box Dimensions | (If Appl | icable) | | |
| Height (mm): | ` | | | |
| Width (mm): | | | | |
| Depth (mm): | | | | |
| Gross Weight (kg): | | | | |
| Barcode: | | 5056211874171 | | |
| Product Details | | | | |
| Country of Origin: | | United Kingdom | | |
| Fitting Instruction: | | No | | |
| Certification: | FSC: | Yes | CE: N/A | |
| Colour: | | Sparkling Black | | |
| Construction Method: | | Not Applicable | | |
| Construction Type: | | Not Applicable | | |
| Cabinet Finish: | | Not Applicable | | |
| Fascia Finish: | | MFC Laminated | | |
| Cabinet Thickness (mm): | | | | |
| Fascia Thickness (mm): | | 22 | | |
| Drawer Included: | | No | | |
| Drawer Type: | | Not Applicable | | |
| No of Shelves: | | 0 | | |
| Hinge Type: | | Not Applicable | | |
| Hinge Included: | | No | | |
| Adjustable Legs: | | No, Not Required | | |
| Fixings Included: | | No | | |
| Handle Style: | | Not Applicable | | |
| Handle Included: | | No | | |
| Waste Shroud: Handle Type: | | Not Applicable Not Applicable | | |
| | | | | |