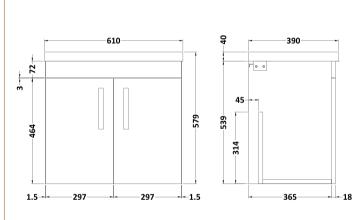
TECHNICAL DATA SHEET

ROXOR

Sales Code: ATH091A Description: 600 Wh 2-Door Vanity & Basin 1



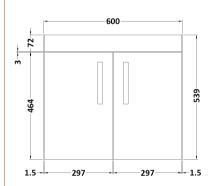


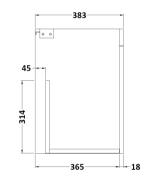
Packaging Details

Barcode: 5056211817093

Sales Code: MOC653 Description: 600 Wall Hung 2-Door Basin Unit



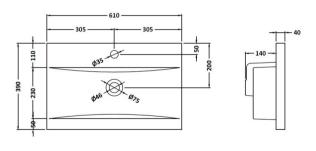




540
600
383
12.5
405
620
560
13
Brown Cardboard Box
1
100 x 50
White Label
2
Applicable)
5056211816270
United Kingdom
No
N/A
Yes
Natural Oak
Cam & Wood Dowel
Rigid
MFC Textured Woodgrain
MFC Textured Woodgrain
18
18
No
Not Applicable
0
95 Degree Clip-On Soft Close
Yes, Supplied
No, Not Required
Yes
Contemporary
No
Yes, Supplied
D-Shape

Sales Code: NVM013 Description: 600 Mid-Edged Basin 1 Th





Product Dime	nsions
Height (mm):	180
Width (mm):	610
Depth (mm):	390
Nett Weight (kg)	: 11
Packaging Di	mensions
Height (mm):	200
Width (mm):	410
Depth (mm):	630
Gross Weight (kg	g): 11
Packaging Da	ta
Box Colour:	Brown Cardboard Box - Printed
Box Qty:	1
Label Size:	100 x 50
Label Colour:	White Label
Label Qty:	2
Outer Box Di	mensions (If Applicable)
Height (mm):	
Width (mm):	
Depth (mm):	
Gross Weight (k	g):
Barcode:	5055369043415
Product Detai	ls
Country of Origi	n: China
Fitting Instructio	n: No
Certification: Cl	E & UKCA: No WRAS: N/A WRAS No: N/A
Product Material	: Vitreous China
Fixing Supplied:	No
Pans/Bidets:	Trap Style: Not Applicable Includes Seat: Not Applicable
Seats:	Seat Type: Not Applicable Material: Not Applicable
	Function: Not Applicable Hinge Type: Not Applicable
	Hinge Material: Not Applicable
Cisterns:	Operating Type: Not Applicable Fittings: Not Applicable
	Lever Type: Not Applicable
	Level Type. Not Applicable
Basins:	Tap Hole: One Taphole Chain Stay Hole: No
	Template: Not Required Waste Type Req: Slotted
	Overflow Inc: Yes Overflow Cover: Yes