
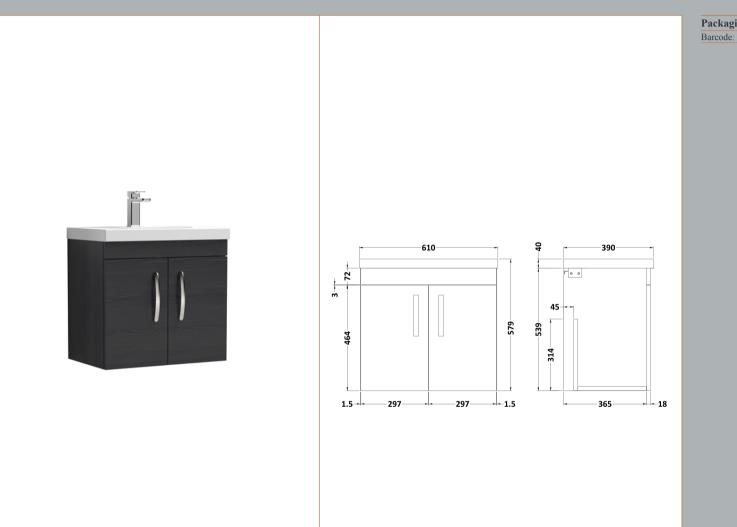
TECHNICAL DATA SHEET





Description: 600 Wh 2-Door Vanity & Basin 1



Packaging Details
Barcode: 5056211817109

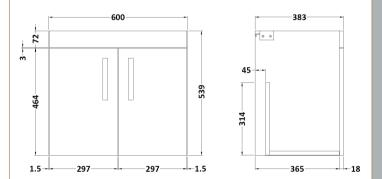
TECHNICAL DATA SHEET

ROXOR

Sales Code: MOD653

Description: 600 Wall Hung 2-Door Basin Unit





| Product Dimensions | | | |
|----------------------------|------------------------------|--|--|
| Height (mm): | 540 | | |
| Width (mm): | 600 | | |
| Depth (mm): | 383 | | |
| Nett Weight (kg): | 12.5 | | |
| Packaging Dimensions | | | |
| Height (mm): | 405 | | |
| Width (mm): | 620 | | |
| Depth (mm): | 560 | | |
| Gross Weight (kg): | 13 | | |
| Packaging Data | | | |
| Box Colour: | Brown Cardboard Box | | |
| Box Qty: | 1 | | |
| Label Size: | 100 x 50 | | |
| Label Colour: | White Label | | |
| Label Qty: | 2 | | |
| Outer Box Dimensions (If A | Applicable) | | |
| Height (mm): | / | | |
| Width (mm): | | | |
| Depth (mm): | | | |
| Gross Weight (kg): | | | |
| Barcode: | 5056211816287 | | |
| Product Details | | | |
| Country of Origin: | United Kingdom | | |
| Fitting Instruction: | No | | |
| CE & UKCA: | N/A | | |
| FSC Certified Materials: | Yes | | |
| Colour: | Black Woodgrain | | |
| Construction Method: | Cam & Wood Dowel | | |
| Construction Type: | Rigid | | |
| Cabinet Finish: | MFC Textured Woodgrain | | |
| Fascia Finish: | MFC Textured Woodgrain | | |
| Cabinet Thickness (mm): | 18 | | |
| Fascia Thickness (mm): | 18 | | |
| Drawer Included: | No | | |
| Drawer Type: | Not Applicable | | |
| No of Shelves: | 0 | | |
| Hinge Type: | 95 Degree Clip-On Soft Close | | |
| Hinge Included: | Yes, Supplied | | |
| Adjustable Legs: | No, Not Required | | |
| Fixings Included: | Yes | | |
| Handle Style: | Contemporary | | |
| Waste Shroud: | No | | |
| Handle Included: | Yes, Supplied | | |
| Handle Type: | D-Shape | | |

ROXOR

Sales Code: NVM013

Description: 600 Mid-Edged Basin 1 Th





| Product Dime | nsions | | | |
|----------------------|---|-------------------------------|-------------------------------|--|
| Height (mm): | | 180 | | |
| Width (mm): | | 610 | | |
| Depth (mm): | | 390 | | |
| Nett Weight (kg) | | 11 | | |
| Packaging Di | nensions | | | |
| Height (mm): | | 200 | | |
| Width (mm): | | 410 | | |
| Depth (mm): | | 630 | | |
| Gross Weight (kg | g): | 11 | | |
| Packaging Da | ta | | | |
| Box Colour: | | Brown Cardboard Box - Printed | | |
| Box Qty: | | 1 | | |
| Label Size: | | 100 x 50 | | |
| Label Colour: | | White Label | | |
| Label Qty: | | 2 | | |
| Outer Box Di | nensions (If App | licable) | | |
| Height (mm): | | | | |
| Width (mm): | | | | |
| Depth (mm): | | | | |
| Gross Weight (kg | g): | | | |
| Barcode: | | 505536904 | 3415 | |
| Product Detai | ls | | | |
| Country of Origi | n: | China | | |
| Fitting Instruction: | | No | | |
| Certification: CI | E & UKCA: No | WRAS: N/ | A WRAS No: N/A | |
| Product Material: | | Vitreous China | | |
| Fixing Supplied: | | No | | |
| Pans/Bidets: | Trap Style: Not A | pplicable | Includes Seat: Not Applicable | |
| Seats: | Seat Type: Not Ap | pplicable | Material: Not Applicable | |
| | | | Hinge Type: Not Applicable | |
| | Hinge Material: Not Applicable | | | |
| Cisterns: | Operating Type: Not Applicable Fittings: Not Applicable | | | |
| | Lever Type: Not | Applicable | | |
| Basins: | Tap Hole: One Taphole | | Chain Stay Hole: No | |
| | Template: Not Required | | Waste Type Req: Slotted | |
| | Overflow Inc: Yes | | Overflow Cover: Yes | |
| | Inner Bowl Depth (mm): 125mm | | | |