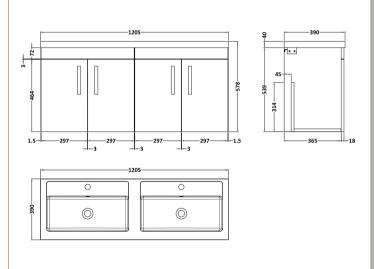
## TECHNICAL DATA SHEET

## ROXOR

Sales Code: ATH092C Description: 1200 Wh 4-Door Vanity & Double Basin



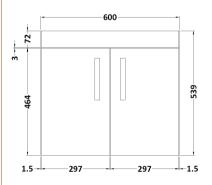


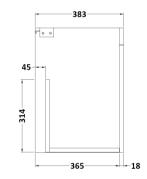
## **Packaging Details**

Barcode: 5056211816584

Sales Code: MOD653 Description: 600 Wall Hung 2-Door Basin Unit








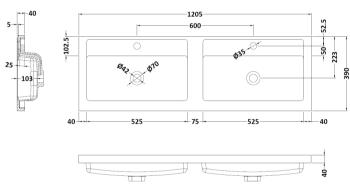
<b>Product Dimensions</b>		
Height (mm):	540	
Width (mm):	600	
Depth (mm):	383	
Nett Weight (kg):	12.5	
Packaging Dimensions		
Height (mm):	405	
Width (mm):	620	
Depth (mm):	560	
Gross Weight (kg):	13	
Packaging Data		
Box Colour:	Brown Cardboard Box	
Box Qty:	1	
Label Size:	100 x 50	
Label Colour:	White Label	
Label Qty:	2	
Outer Box Dimensions (If Applicable)		
Height (mm):		
Width (mm):		
Depth (mm):		
Gross Weight (kg):		
Barcode:	5056211816287	
<b>Product Details</b>		
Country of Origin:	United Kingdom	
Fitting Instruction:	No	
CE & UKCA:	N/A	
FSC Certified Materials:	Yes	
Colour:	Black Woodgrain	
Construction Method:	Cam & Wood Dowel	
Construction Type:	Rigid	
Cabinet Finish:	MFC Textured Woodgrain	
Fascia Finish:	MFC Textured Woodgrain	
Cabinet Thickness (mm):	18	
Fascia Thickness (mm):	18	
Drawer Included:	No	
Drawer Type:	Not Applicable	
No of Shelves:	0	
Hinge Type:	95 Degree Clip-On Soft Close	
Hinge Included:	Yes, Supplied	
Adjustable Legs:	No, Not Required	
Fixings Included:	Yes	
Handle Style:	Contemporary	
Waste Shroud:	No	
Handle Included:	Yes, Supplied	

D-Shape

Handle Type:

Sales Code: PMB424 Description: Double Polymarble Basin 1205 X 390





<b>Product Dime</b>		
Height (mm):	390	
Width (mm):	1205	
Depth (mm):	157	
Nett Weight (kg)		
Packaging Dir	nensions	
Height (mm):	100	
Width (mm):	1205	
Depth (mm):	400	
Gross Weight (kg	g): 18.12	
<b>Packaging Dat</b>	ta	
Box Colour:	Brown (	Cardboard Box - Printed
Box Qty:	1	
Label Size:	100 X	50
Label Colour:	White L	abel
Label Qty:	2	
<b>Outer Box Dir</b>	nensions (If Applicable)	
Height (mm):		
Width (mm):		
Depth (mm):		
Gross Weight (kg	g):	
Barcode:	5056211	1815136
<b>Product Detai</b>	ls	
Country of Origin	n: China	
Fitting Instruction	n: No	
Certification: CE	E & UKCA: No WRAS:	N/A WRAS No: N/A
Product Material:	Polyma	rble
Fixing Supplied:	No	
Pans/Bidets:	Trap Style: Not Applicable	Includes Seat: Not Applicable
Seats:	Seat Type: Not Applicable	Material: Not Applicable
		Hinge Type: Not Applicable
	Hinge Material: Not Applicable  Hinge Material: Not Applicable	
	Timge material. Not Applied	
Cisterns:	Operating Type: Not Applic	cable Fittings: Not Applicable
Cisterns:	S: Operating Type: Not Applicable Fittings: Not Applicable  Lever Type: Not Applicable	
	Level Type. Not Applicable	<del>-</del>
Basins:	Tap Hole: Two Tapholes	Chain Stay Hole: No
	Template: Not Required	Waste Type Req: Slotted
	Overflow Inc: Yes	Overflow Cover: Yes
	Inner Bowl Depth (mm): 10	
	niner Bowr Depuir (milli). 10	5 111111