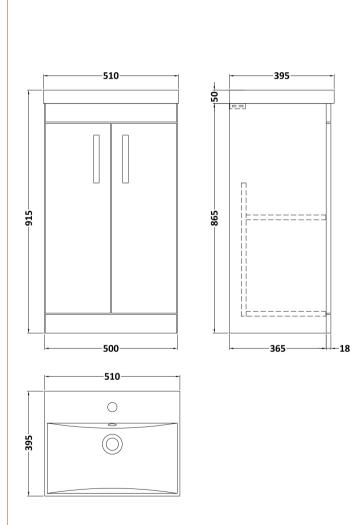
TECHNICAL DATA SHEET

ROXOR

Sales Code: ATH103D Description: 500 Fs 2-Door Vanity & Basin 3



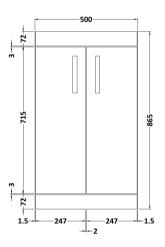


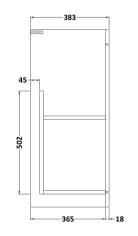


Barcode: 5056211864547

Sales Code: MOE402 Description: 500 Floor Standing 2-Door Basin Unit







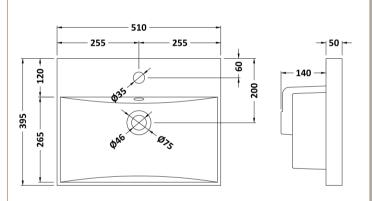
Handle Type:

Product Dimensions		
Height (mm):	865	
Width (mm):	500	
Depth (mm):	383	
Nett Weight (kg):	18.5	
Packaging Dimensions		
Height (mm):	900	
Width (mm):	530	
Depth (mm):	410	
Gross Weight (kg):	19	
Packaging Data		
Box Colour:	Brown Cardboard Box	
Box Qty:	1	
Label Size:	100 x 50	
Label Colour:	White Label	
Label Qty:	2	
Outer Box Dimensions (If	Applicable)	
Height (mm):		
Width (mm):		
Depth (mm):		
Gross Weight (kg):		
Barcode:	5056211847885	
Product Details		
Country of Origin:	China	
Fitting Instruction:	No	
CE & UKCA:	N/A	
FSC Certified Materials:	Yes	
Colour:	Gloss Grey Mist	
Construction Method:	Cam & Wood Dowel	
Construction Type:	Rigid	
Cabinet Finish:	MFC Painted Gloss	
Fascia Finish:	Mdf Painted Gloss	
Cabinet Thickness (mm):	16	
Fascia Thickness (mm):	18	
Drawer Included:	No	
Drawer Type:	Not Applicable	
No of Shelves:	1	
Hinge Type:	95 Degree Clip-On Soft Close	
Hinge Included:	Yes, Supplied	
Adjustable Legs:	No, Not Required	
Fixings Included:	Yes	
Handle Style:	Contemporary	
Waste Shroud:	No	
Handle Included:	Yes, Supplied	

Strap

Sales Code: NVM032 Description: 500 Thin Edged Basin 1Th





Product Dime	nsions		
Height (mm):	170		
Width (mm):	510		
Depth (mm):	395		
Nett Weight (kg)			
Packaging Dir			
Height (mm):	190		
Width (mm):	530		
Depth (mm):	415		
Gross Weight (kg	g): 10		
Packaging Dat	ta		
Box Colour:	Brown Cardb	oard Box - Printed	
Box Qty:	1		
Label Size:	100 x 50		
Label Colour:	White Label		
Label Qty:	2		
Outer Box Dir	nensions (If Applicable)		
Height (mm):			
Width (mm):			
Depth (mm):			
Gross Weight (kg	g):		
Barcode:	50562118534	11	
Product Detai	ls		
Country of Origin	n: China		
Fitting Instruction			
Certification: CE	E & UKCA: No WRAS: N/A	WRAS No: N/A	
Product Material:	: Vitreous Chin	Vitreous China	
Fixing Supplied:	No		
TO (10.1.1.)	m		
Pans/Bidets:	Trap Style: Not Applicable	Includes Seat: Not Applicable	
Seats:	Seat Type: Not Applicable	Material: Not Applicable	
	Function: Not Applicable Hinge Type: Not Applicable		
Hinge Material: Not Applicable			
C' 1	O C T Not As It II	Tital All All In In	
-		Fittings: Not Applicable	
	Lever Type: Not Applicable		
Basins:	Tap Hole: One Taphole (Chain Stay Hole: No	
		Vaste Type Req: Slotted	
		Overflow Cover: Yes	
	Inner Bowl Depth (mm): 125mm		