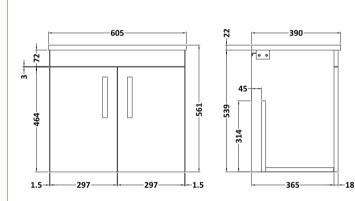
TECHNICAL DATA SHEET

ROXOR

Sales Code: ATH111LBG Description: 600 W/H 2-Door Unit & Lam Worktop



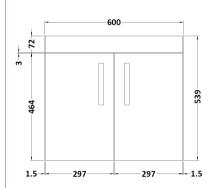


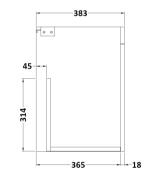
Packaging Details

Barcode: 5056462613505

Sales Code: MOE453 Description: 600 Wall Hung 2-Door Basin Unit







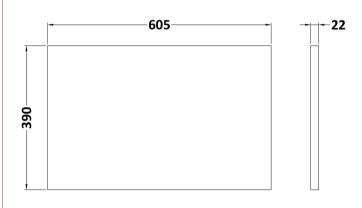
Product Dimensions	
Height (mm):	540
Width (mm):	600
Depth (mm):	383
Nett Weight (kg):	12.5
Packaging Dimensions	
Height (mm):	405
Width (mm):	620
Depth (mm):	560
Gross Weight (kg):	13
Packaging Data	
Box Colour:	Brown Cardboard Box
Box Qty:	1
Label Size:	100 x 50
Label Colour:	White Label
Label Qty:	2
Outer Box Dimensions (If A	Applicable)
Height (mm):	TT
Width (mm):	
Depth (mm):	
Gross Weight (kg):	
Barcode:	5056211847960
Product Details	
Country of Origin:	China
Fitting Instruction:	No
CE & UKCA:	N/A
FSC Certified Materials:	Yes
Colour:	Gloss Grey Mist
Construction Method:	Cam & Wood Dowel
Construction Type:	Rigid
Cabinet Finish:	MFC Painted Gloss
Fascia Finish:	Mdf Painted Gloss
Cabinet Thickness (mm):	16
Fascia Thickness (mm):	18
Drawer Included:	No
Drawer Type:	Not Applicable
No of Shelves:	0
Hinge Type:	95 Degree Clip-On Soft Close
Hinge Included:	Yes, Supplied
Adjustable Legs:	No, Not Required
Fixings Included:	Yes
Handle Style:	Contemporary
Waste Shroud:	No
Handle Included:	Yes, Supplied

Strap

Handle Type:

Sales Code: LBG600 Description: Laminate Worktop 605X390x22mm





Product Dimensions	
Height (mm):	22
Width (mm):	605
Depth (mm):	390
Nett Weight (kg):	2
Packaging Dimensions	
Height (mm):	
Width (mm):	610
Depth (mm):	455
Gross Weight (kg):	2
Packaging Data	
	Brown Cardboard Box
Box Colour:	1
Box Qty: Label Size:	100 x 50
Label Colour:	White Label
	white Label 1
Label Qty:	_
Outer Box Dimensions (If A	аррисавіе)
Height (mm):	
Width (mm):	
Depth (mm):	
Gross Weight (kg):	
Barcode:	5056211874164
Product Details	
Country of Origin:	United Kingdom
Fitting Instruction:	No
CE & UKCA:	N/A
FSC Certified Materials:	Yes
Colour:	Bellato Grey
Construction Method:	Not Applicable
Construction Type:	Not Applicable
Cabinet Finish:	Not Applicable
Fascia Finish:	MFC Laminated
Cabinet Thickness (mm):	
Fascia Thickness (mm):	22
Drawer Included:	No
Drawer Type:	Not Applicable
No of Shelves:	0
Hinge Type:	Not Applicable
Hinge Included:	No
Adjustable Legs:	No, Not Required
Fixings Included:	No
Handle Style:	Not Applicable
Waste Shroud:	Not Applicable
Handle Included:	No
Handle Type:	Not Applicable