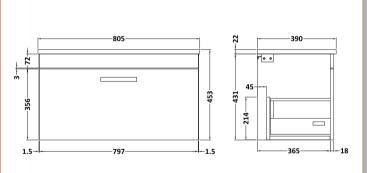
TECHNICAL DATA SHEET

ROXOR

Sales Code: ATH113LSB Description: 800 W/H Single Drawer Unit & Lam Worktop



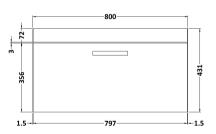


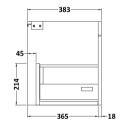
Packaging Details

Barcode: 5056462613031

Sales Code: MOE465 Description: 800 Wall Hung Single Drawer Basin Unit







Handle Type:


Product Dimensions	
Height (mm):	430
Width (mm):	800
Depth (mm):	383
Nett Weight (kg):	17
Packaging Dimensions	
Height (mm):	450
Width (mm):	820
Depth (mm):	405
Gross Weight (kg):	17.5
Packaging Data	11.5
	Brown Cardboard Box
Box Colour:	
Box Qty:	1
Label Size: Label Colour:	100 x 50 White Label
	2
Label Qty:	_
Outer Box Dimensions (If	Applicable)
Height (mm):	
Width (mm):	
Depth (mm):	
Gross Weight (kg):	
Barcode:	5056211847984
Product Details	
Country of Origin:	China
Fitting Instruction:	No
CE & UKCA:	N/A
FSC Certified Materials:	Yes
Colour:	Gloss Grey Mist
Construction Method:	Cam & Wood Dowel
Construction Type:	Rigid
Cabinet Finish:	MFC Painted Gloss
Fascia Finish:	Mdf Painted Gloss
Cabinet Thickness (mm):	16
Fascia Thickness (mm):	18
Drawer Included:	Yes
Drawer Type:	80mm High Metal Softclose
No of Shelves:	0
Hinge Type:	Not Applicable
Hinge Included:	Not Applicable
Adjustable Legs:	No, Not Required
Fixings Included:	Yes
Handle Style:	Contemporary
Waste Shroud:	Yes
Handle Included:	Yes, Supplied

Strap

FURNITURE

Sales Code: LSB800 **Description:** Laminate Worktop 805X390x22mm





Product Dimensions		
Height (mm):	22	
Width (mm):	805	
Depth (mm):	390	
Nett Weight (kg):	2.75	
Packaging Dimensions		
Height (mm):	25	
Width (mm):	810	
Depth (mm):	455	
Gross Weight (kg):	2.75	
Packaging Data		
Box Colour:	Brown Cardboard Box	
Box Qty:	1	
Label Size:	100 x 50	
Label Colour:	White Label	
Label Qty:	1	
Outer Box Dimensions (If	Applicable)	
Height (mm):	FF ·······	
Width (mm):		
Depth (mm):		
Gross Weight (kg):		
Barcode:	5056211874140	
Product Details		
Country of Origin:	United Kingdom	
Fitting Instruction:	No	
CE & UKCA:	N/A	
FSC Certified Materials:	Yes	
Colour:	Sparkling Black	
Construction Method:	Not Applicable	
Construction Type:	Not Applicable	
Cabinet Finish:	Not Applicable	
Fascia Finish:	MFC Laminated	
Cabinet Thickness (mm):		
Fascia Thickness (mm):	22	
Drawer Included:	No	
Drawer Type:	Not Applicable	
No of Shelves:	0	
Hinge Type:	Not Applicable	
Hinge Included:	No	
Adjustable Legs:	No, Not Required	
Fixings Included:	No	
Handle Style:	Not Applicable	
Waste Shroud:	Not Applicable	
Handle Included:	No	
Handle Type:	Not Applicable	