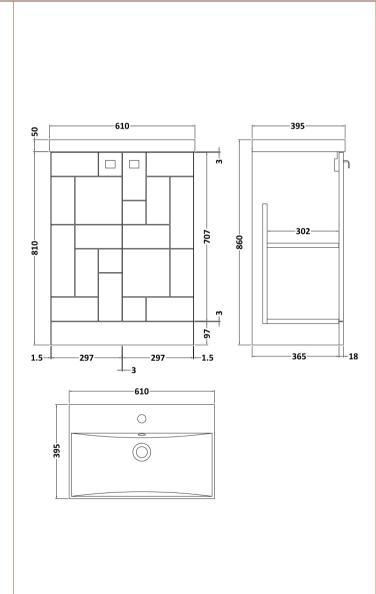
TECHNICAL DATA SHEET

ROXOR

Sales Code: BLO206D Description: 600 F/S 2-Door Unit & Basin 3



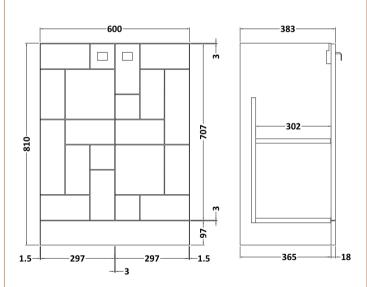


Packaging Details

Barcode: 5056211891987

Sales Code: MOF226A Description: 600 F/S 2-Door Unit

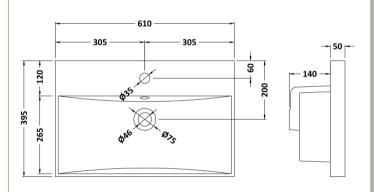




Product Dimensions	
Height (mm):	810
Width (mm):	600
Depth (mm):	383
Nett Weight (kg):	24.7
Packaging Dimensions	
Height (mm):	830
Width (mm):	620
Depth (mm):	405
Gross Weight (kg):	25.2
Packaging Data	
Box Colour:	Brown Cardboard Box
Box Oty:	1
Label Size:	100 x 50
Label Colour:	White Label
Label Oty:	2
Outer Box Dimensions (If	Applicable)
Height (mm):	
Width (mm):	
Depth (mm):	
Gross Weight (kg):	
Barcode:	5056211891826
Product Details	
Country of Origin:	China
Fitting Instruction:	No
CE & UKCA:	N/A
FSC Certified Materials:	Yes
Colour:	Satin Grey
Construction Method:	Cam & Wood Dowel
Construction Type:	Rigid
Cabinet Finish:	MFC Painted Matt
Fascia Finish:	Mdf Painted Matt
Cabinet Thickness (mm):	18
Fascia Thickness (mm):	18
Drawer Included:	No
Drawer Type:	Not Applicable
No of Shelves:	1
Hinge Type:	95 Degree Clip-On Soft Close
Hinge Included:	Yes, Supplied
Adjustable Legs:	No, Not Required
Fixings Included:	Yes
Handle Style:	Modern
Waste Shroud:	No
Handle Included:	Yes, Supplied
Handle Type:	Drop

Sales Code: NVM033 Description: 600 Thin Edged Basin 1Th





Product Dime	natons	
Height (mm):	170	
Width (mm):	610	
Depth (mm):	395	
Nett Weight (kg)		
Packaging Di		
Height (mm):	190	
Width (mm):	630	
Depth (mm):	415	
Gross Weight (kg	-	
Packaging Da		
Box Colour:	Brown Cardboard Box - Printed	
Box Qty:	1	
Label Size:	100 x 50	
Label Colour:	White Label	
Label Qty:	2	
Outer Box Di	mensions (If Applicable)	
Height (mm):		
Width (mm):		
Depth (mm):		
Gross Weight (kg	g):	
Barcode:	5056211853428	
Product Detail	ils	
Country of Origi	in: China	
Fitting Instructio	on: No	
Certification: Cl	E & UKCA: No WRAS: N/A WRAS No: N/A	
Product Material	l: Vitreous China	
Fixing Supplied:	: No	
Pans/Bidets:	Trap Style: Not Applicable Includes Seat: Not Applicable	
Seats:	Seat Type: Not Applicable Material: Not Applicable	
	Function: Not Applicable Hinge Type: Not Applicable	
	Hinge Material: Not Applicable	
	Times material. Not Applicable	
- C1	O C T NAME OF THE PROOF OF THE PARTY.	
Cisterns:	Operating Type: Not Applicable Fittings: Not Applicable	
	Lever Type: Not Applicable	
Basins:	Tap Hole: One Taphole Chain Stay Hole: No	
	Template: Not Required Waste Type Req: Slotted	
	Overflow Inc: Yes Overflow Cover: Yes	
	Inner Bowl Depth (mm): 125mm	