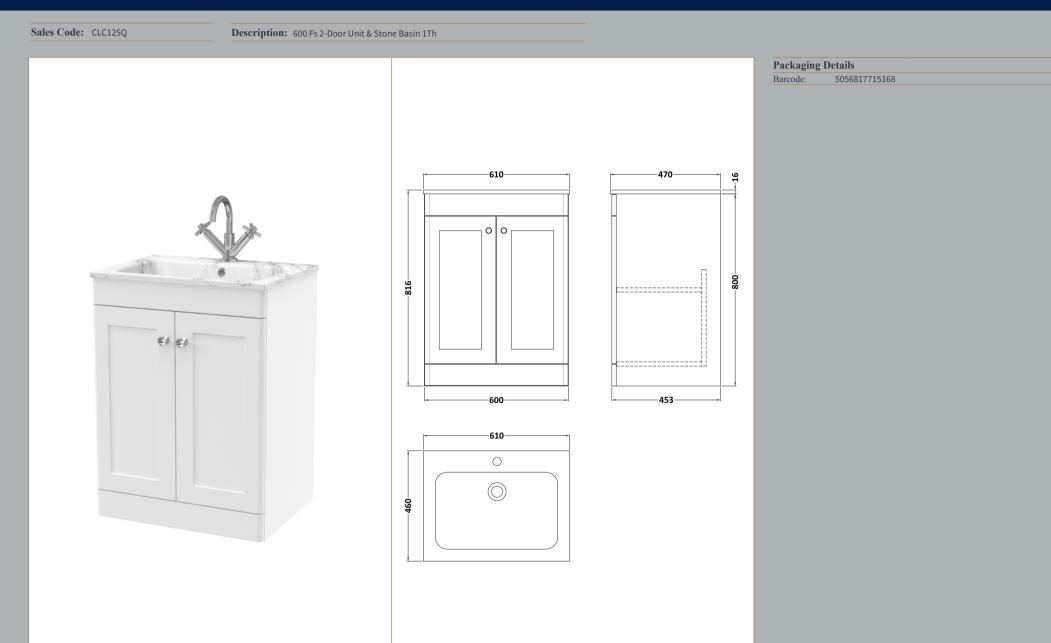
TECHNICAL DATA SHEET





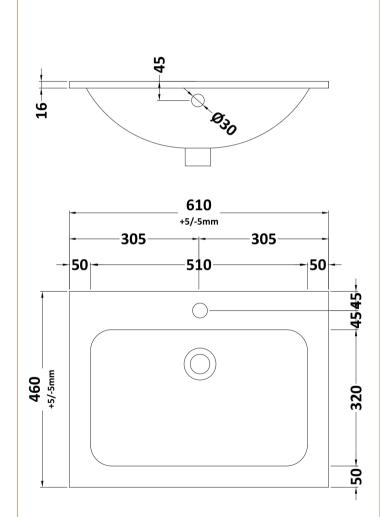
TECHNICAL DATA SHEET

ROXOR

Sales Code: SBM903

Description: 610 X 460mm Basin 1T/H





Product Dime	11310113		
Height (mm):			
Width (mm):			
Depth (mm):		10.5	
Nett Weight (kg)		13.5	
Packaging Di	mensions		
Height (mm):		200	
Width (mm):		675	
Depth (mm):		530	
Gross Weight (k	g):	14	
Packaging Da	ta		
Box Colour:			
Box Qty:			
Label Size:		Х	
Label Colour:			
Label Qty:			
Outer Box Di	mensions (If App	olicable)	
Height (mm):			
Width (mm):			
Depth (mm):			
Gross Weight (k	g):		
Barcode:		50566784	24353
Product Detai	ls		
Country of Origi	n:	China	
Fitting Instruction:		No	
Certification: CE & UKCA:		WRAS:	WRAS No:
Product Material			
Fixing Supplied:			
ixing Supplied.			
Pans/Bidets:	Trap Style:		Includes Seat:
Seats:	Seat Type:		Material:
	Function:		Hinge Type:
	Hinge Material:		
Cisterns:	Operating Type:		Fittings:
	Lever Type:		
	JP		
Basins:	Tap Hole:		Chain Stay Hole:
	Template:		Waste Type Reg:
	Overflow Inc:		Overflow Cover:
	Inner Bowl Depth		2

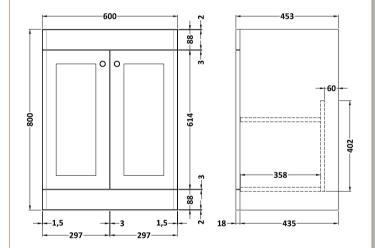
TECHNICAL DATA SHEET

ROXOR

Sales Code: CLA125

Description: 600 F/S 2-Door Unit (800X600x453)





Product Dimensions		
Height (mm):	800	
Width (mm):	600	
Depth (mm):	453	
Nett Weight (kg):	25.3	
Packaging Dimensions		
Height (mm):	835	
Width (mm):	625	
Depth (mm):	480	
Gross Weight (kg):	25.8	
Packaging Data		
Box Colour:	Brown Cardboard Box	
Box Qty:	1	
Label Size:	100 x 50	
Label Colour:	White Label	
Label Oty:	2	
Outer Box Dimensions (If A		
Height (mm):	-P.P	
Width (mm):		
Depth (mm):		
Gross Weight (kg):		
Barcode:	5056462643144	
Product Details		
Country of Origin:	China	
Fitting Instruction:	No	
CE & UKCA:	N/A	
FSC Certified Materials:	Yes	
Colour:	Satin White	
Construction Method:	Cam & Wood Dowel	
Construction Type:	Rigid	
Cabinet Finish:	MFC Painted Matt	
Fascia Finish:	Mdf Painted Matt	
Cabinet Thickness (mm):	18	
Fascia Thickness (mm):	18	
Drawer Included:	No	
Drawer Type:	Not Applicable	
No of Shelves:	1	
Hinge Type:	95 Degree Clip-On Soft Close	
Hinge Included:	Yes, Supplied	
Adjustable Legs:	No, Not Required	
Fixings Included:	Yes	
Handle Style:	Traditional	
Waste Shroud:	Not Applicable	
Handle Included:	Yes, Supplied	
Handle Type:	Knob	