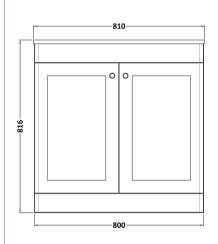
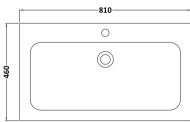
## TECHNICAL DATA SHEET

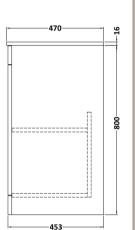
## ROXOR

Sales Code: CLC1426P Description: 800 Fs 2-Door Unit & Stone Basin 1Th







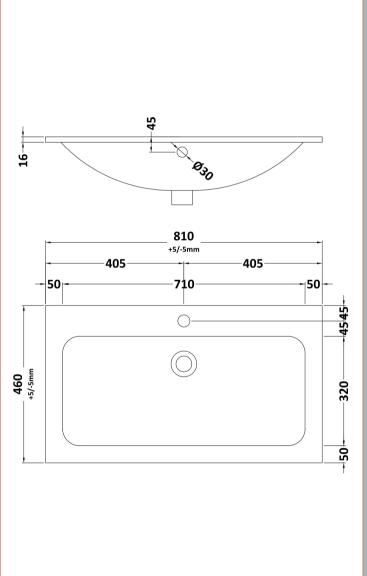


## Packaging Details

Barcode: 5056817715267

Sales Code: SBM105 Description: 810 X 460mm Basin 1T/H

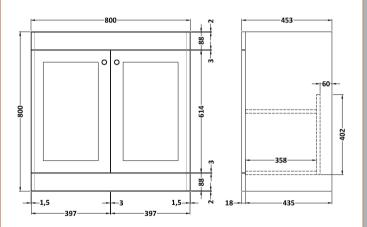




<b>Product Dime</b>	ensions			
Height (mm):				
Width (mm):				
Depth (mm):				
Nett Weight (kg)	):	16		
Packaging Di	mensions			
Height (mm):		200		
Width (mm):		875		
Depth (mm):		530		
Gross Weight (kg):		16.5		
Packaging Da	ta			
Box Colour:				
Box Qty:				
Label Size:		X		
Label Colour:				
Label Qty:				
Outer Box Di	mensions (If App	olicable)		
Height (mm):				
Width (mm):				
Depth (mm):				
Gross Weight (k	g):			
Barcode:		5056678424346		
Product Detai	ils			
Country of Origin:		China		
Fitting Instruction:		No		
Certification: CE & UKCA:		WRAS:	WRAS No:	
Product Material	l:			
Fixing Supplied:				
Pans/Bidets:	Trap Style:		Includes Seat:	
i ans/Diucts.	Trup Styre.		merades seat.	
Coats	Seat Type:		Matarial:	
Seats:	Seat Type:		Material:	
	Function:		Hinge Type:	
	Hinge Material:			
Cisterns:	Operating Type:		Fittings:	
	Lever Type:			
Basins:	Tap Hole:		Chain Stay Hole:	
	Template:		Waste Type Req:	
	Overflow Inc:		Overflow Cover:	
	Inner Bowl Depth	(mm):		

Sales Code: CLA1426 Description: 800 F/S 2-Door Unit (800X800 X453)





<b>Product Dimensions</b>				
Height (mm):	800			
Width (mm):	800			
Depth (mm):	453			
Nett Weight (kg):	30.5			
Packaging Dimensions				
Height (mm):	835			
Width (mm):	825			
Depth (mm):	480			
Gross Weight (kg):	31			
Packaging Data				
Box Colour:	Brown Cardboard Box			
Box Qty:	1			
Label Size:	100 x 50			
Label Colour:	White Label			
Label Qty:	2			
Outer Box Dimensions (If Applicable)				
Height (mm):				
Width (mm):				
Depth (mm):				
Gross Weight (kg):				
Barcode:	5056462643212			
<b>Product Details</b>				
Country of Origin:	China			
Fitting Instruction:	No			
CE & UKCA:	N/A			
FSC Certified Materials:	Yes			
Colour:	Satin Soft Black			
Construction Method:	Cam & Wood Dowel			
Construction Type:	Rigid			
Cabinet Finish:	MFC Painted Matt			
Fascia Finish:	Mdf Painted Matt			
Cabinet Thickness (mm):	18			
Fascia Thickness (mm):	18			
Drawer Included:	No			
Drawer Type:	Not Applicable			
No of Shelves:	1			
Hinge Type:	95 Degree Clip-On Soft Close			
Hinge Included:	Yes, Supplied			
Adjustable Legs:	No, Not Required			
Fixings Included:	Yes			
Handle Style:	Traditional			
Waste Shroud:	Not Applicable			
Handle Included:	Yes, Supplied			

Knob

Handle Type: