TECHNICAL DATA SHEET

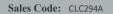


伯


453-

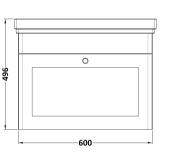
65

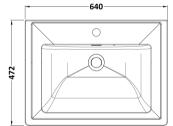
431



Description: 600 W/H 1-Drawer Unit & Basin 1Th







Packaging Details

Barcode: 5056462686820

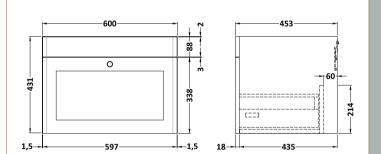
TECHNICAL DATA SHEET

ROXOR

Sales Code: CLA294

Description: 600 W/H 1-Drawer Unit (431X600x453)





| Product Dimensions | | |
|----------------------------|------------------------------------|--|
| Height (mm): | 431 | |
| Width (mm): | 600 | |
| Depth (mm): | 453 | |
| Nett Weight (kg): | 19 | |
| Packaging Dimensions | | |
| Height (mm): | 465 | |
| Width (mm): | 625 | |
| Depth (mm): | 480 | |
| Gross Weight (kg): | 19.5 | |
| Packaging Data | | |
| Box Colour: | Brown Cardboard Box | |
| Box Qty: | 1 | |
| Label Size: | 100 x 50 | |
| Label Colour: | White Label | |
| Label Oty: | 2 | |
| Outer Box Dimensions (If A | (pnlicable) | |
| Height (mm): | | |
| Width (mm): | | |
| Depth (mm): | | |
| Gross Weight (kg): | | |
| Barcode: | 5056462643274 | |
| Product Details | 5050102013211 | |
| Country of Origin: | China | |
| Fitting Instruction: | No | |
| CE & UKCA: | N/A | |
| FSC Certified Materials: | Yes | |
| Colour: | Satin Grey | |
| Construction Method: | Cam & Wood Dowel | |
| Construction Type: | Rigid | |
| Cabinet Finish: | MFC Painted Matt | |
| Fascia Finish: | Mrc Painted Matt | |
| Cabinet Thickness (mm): | 18 | |
| Fascia Thickness (mm): | 18 | |
| Drawer Included: | Yes | |
| Drawer Type: | 80mm High Metal S/C Inc Galler | |
| No of Shelves: | Not Applicable | |
| Hinge Type: | | |
| Hinge Included: | Not Applicable | |
| Adjustable Legs: | Not Applicable No, Not Required | |
| Fixings Included: | Yes | |
| Handle Style: | Traditional | |
| Waste Shroud: | Yes | |
| Handle Included: | Yes, Supplied | |
| Handle Type: | ies, supplied | |

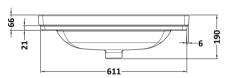
TECHNICAL DATA SHEET

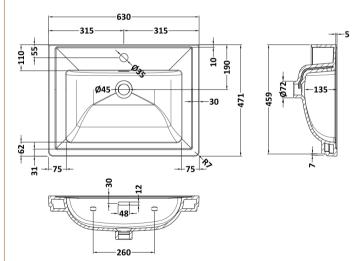
ROXOR

Sales Code: CBM503

Description: 600 Classique Basin 1Th







| Product Dime | nsions | | | |
|--------------------|---|--------------|-------------------------------|--|
| Height (mm): | | 66 | | |
| Width (mm): | | 630 | | |
| Depth (mm): | | 471 | | |
| Nett Weight (kg) | | 17 | | |
| Packaging Di | nensions | | | |
| Height (mm): | | 490 | | |
| Width (mm): | | 650 | | |
| Depth (mm): | | 220 | | |
| Gross Weight (kg | g): | 17 | | |
| Packaging Da | ta | | | |
| Box Colour: | | Brown Ca | dboard Box - Printed | |
| Box Qty: | | 1 | | |
| Label Size: | | 100 x 50 | | |
| Label Colour: | | White Lab | el | |
| Label Qty: | | 2 | | |
| Outer Box Di | nensions (If Appl | licable) | | |
| Height (mm): | 、 11 | | | |
| Width (mm): | | | | |
| Depth (mm): | | | | |
| Gross Weight (kg | g): | | | |
| Barcode: | | 505646264 | 3656 | |
| Product Detai | ls | | | |
| Country of Origi | n: | Utd.Arab.E | mir. | |
| Fitting Instructio | | No | | |
| Certification: CI | E & UKCA: No | WRAS: N/ | A WRAS No: N/A | |
| Product Material | : | Fireclay | | |
| Fixing Supplied: | | No | | |
| 0.000 | | | | |
| Pans/Bidets: | Trap Style: N/A | | Includes Seat: Not Applicable | |
| Seats: | Seat Type: N/A | | Material: Not Applicable | |
| | Function: Not Applicable | | Hinge Type: Not Applicable | |
| | Hinge Material: No | ot Applicabl | e | |
| | | | | |
| Cisterns: | Operating Type: Not Applicable Fittings: Not Applicable | | | |
| | Lever Type: Not Applicable | | | |
| | | | | |
| Basins: | Tap Hole: One Taphole | | Chain Stay Hole: No | |
| | Template: Not Req | uired | Waste Type Req: Slotted | |
| | Overflow Inc: Yes | | Overflow Cover: Yes | |
| | Inner Bowl Depth (mm): 135 m | | | |