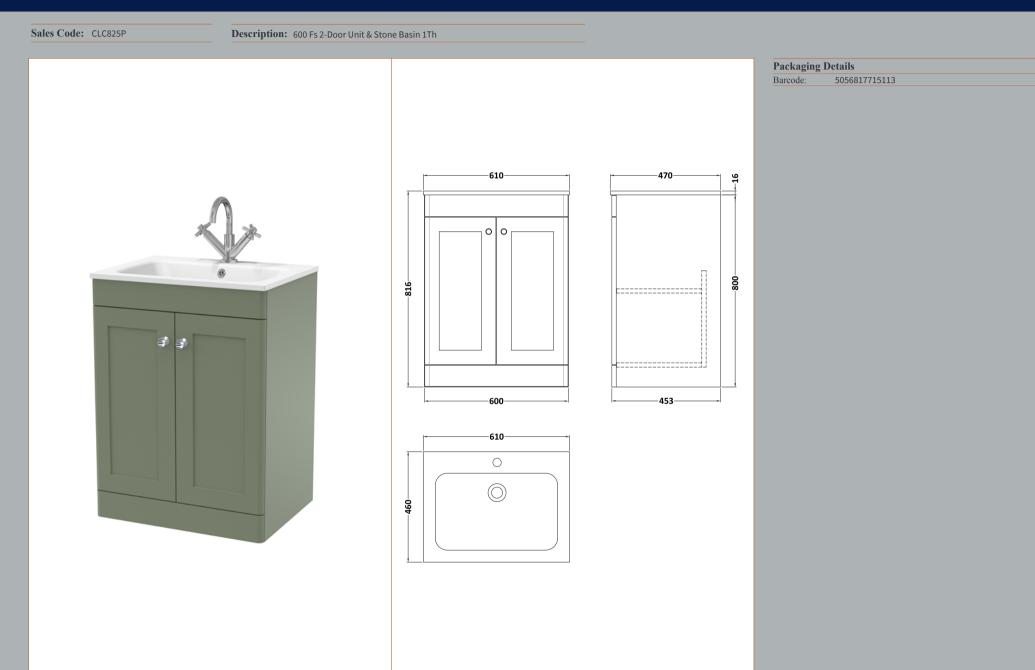
## TECHNICAL DATA SHEET





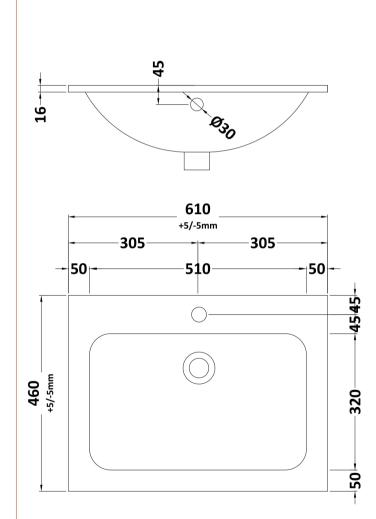
## TECHNICAL DATA SHEET

ROXOR

Sales Code: SBM103

Description: 610 X 460mm Basin 1T/H





Product Dime	ensions		
Height (mm):			
Width (mm):			
Depth (mm):			
Nett Weight (kg)		13.5	
Packaging Di	mensions		
Height (mm):		200	
Width (mm):		675	
Depth (mm):		530	
Gross Weight (k	g):	14	
Packaging Da	ta		
Box Colour:			
Box Qty:			
Label Size:		Х	
Label Colour:			
Label Qty:			
Outer Box Di	mensions (If App	olicable)	
Height (mm):	、 11		
Width (mm):			
Depth (mm):			
Gross Weight (k	g):		
Barcode:		50566784	24360
Product Detai	ils		
Country of Origin:		China	
Fitting Instruction:		No	
Certification: CE & UKCA:		WRAS:	WRAS No:
Product Material	:		
Fixing Supplied:			
i ning supplied.			
Pans/Bidets:	Trap Style:		Includes Seat:
_			
Seats:	Seat Type:		Material:
	Function:		Hinge Type:
	Hinge Material:		
Cisterns:	Operating Type:		Fittings:
	Lever Type:		
Basins:	Tap Hole:		Chain Stay Hole:
	Template:		Waste Type Req:
	Overflow Inc:		Overflow Cover:
	Inner Bowl Depth		2

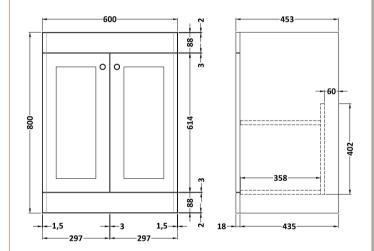
## TECHNICAL DATA SHEET

ROXOR

Sales Code: CLA825

**Description:** 600 F/S 2-Door Unit (800X600x453)





Product Dimensions			
Height (mm):	800		
Width (mm):	600		
Depth (mm):	453		
Nett Weight (kg):	25.3		
Packaging Dimensions			
Height (mm):	835		
Width (mm):	625		
Depth (mm):	480		
Gross Weight (kg):	25.8		
Packaging Data			
Box Colour:	Brown Cardboard Box		
Box Oty:	1		
Label Size:	100 x 50		
Label Colour:	White Label		
Label Qty:	2		
Outer Box Dimensions (If	Applicable)		
Height (mm):	TT ()		
Width (mm):			
Depth (mm):			
Gross Weight (kg):			
Barcode:	5056462643168		
Product Details			
Country of Origin:	China		
Fitting Instruction:	No		
CE & UKCA:	N/A		
FSC Certified Materials:	Yes		
Colour:	Satin Green		
Construction Method:	Cam & Wood Dowel		
Construction Type:	Rigid		
Cabinet Finish:	MFC Painted Matt		
Fascia Finish:	Mdf Painted Matt		
Cabinet Thickness (mm):	18		
Fascia Thickness (mm):	18		
Drawer Included:	No		
Drawer Type:	Not Applicable		
No of Shelves:	1		
Hinge Type:	95 Degree Clip-On Soft Close		
Hinge Included:	Yes, Supplied		
Adjustable Legs:	No, Not Required		
Fixings Included:	Yes		
Handle Style:	Traditional		
Waste Shroud:	Not Applicable		
Handle Included:	Yes, Supplied		
Handle Type:	Knob		