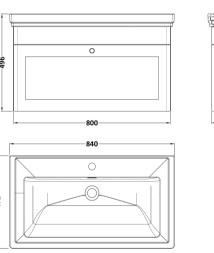
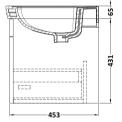
## TECHNICAL DATA SHEET

## ROXOR

Sales Code: CLC896A Description: 800 W/H 1-Drawer Unit & Basin 1Th





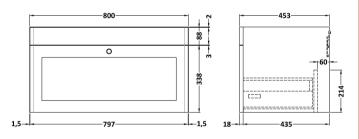


## **Packaging Details**

Barcode: 5056462687087

Sales Code: CLA896 Description: 800 W/H 1-Drawer Unit (431X800x453)





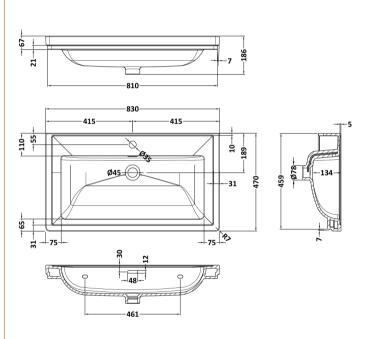
| n 1 (n)                   |                                |  |  |
|---------------------------|--------------------------------|--|--|
| <b>Product Dimensions</b> |                                |  |  |
| Height (mm):              | 431                            |  |  |
| Width (mm):               | 800                            |  |  |
| Depth (mm):               | 453                            |  |  |
| Nett Weight (kg):         | 23                             |  |  |
| Packaging Dimensions      |                                |  |  |
| Height (mm):              | 465                            |  |  |
| Width (mm):               | 825                            |  |  |
| Depth (mm):               | 480                            |  |  |
| Gross Weight (kg):        | 23.5                           |  |  |
| Packaging Data            |                                |  |  |
| Box Colour:               | Brown Cardboard Box            |  |  |
| Box Qty:                  | 1                              |  |  |
| Label Size:               | 100 x 50                       |  |  |
| Label Colour:             | White Label                    |  |  |
| Label Qty:                | 2                              |  |  |
| Outer Box Dimensions (If  | Applicable)                    |  |  |
| Height (mm):              | **                             |  |  |
| Width (mm):               |                                |  |  |
| Depth (mm):               |                                |  |  |
| Gross Weight (kg):        |                                |  |  |
| Barcode:                  | 5056462643328                  |  |  |
| Product Details           |                                |  |  |
| Country of Origin:        | China                          |  |  |
| Fitting Instruction:      | No                             |  |  |
| CE & UKCA:                | N/A                            |  |  |
| FSC Certified Materials:  | Yes                            |  |  |
| Colour:                   | Satin Green                    |  |  |
| Construction Method:      | Cam & Wood Dowel               |  |  |
| Construction Type:        | Rigid                          |  |  |
| Cabinet Finish:           | MFC Painted Matt               |  |  |
| Fascia Finish:            | Mdf Painted Matt               |  |  |
| Cabinet Thickness (mm):   | 18                             |  |  |
| Fascia Thickness (mm):    | 18                             |  |  |
| Drawer Included:          | Yes                            |  |  |
| Drawer Type:              | 80mm High Metal S/C Inc Galler |  |  |
| No of Shelves:            | Not Applicable                 |  |  |
| Hinge Type:               | Not Applicable                 |  |  |
| Hinge Included:           | Not Applicable                 |  |  |
| Adjustable Legs:          | No, Not Required               |  |  |
| Fixings Included:         | Yes                            |  |  |
| Handle Style:             | Traditional                    |  |  |
| Waste Shroud:             | Yes                            |  |  |
| Handle Included:          | Yes, Supplied                  |  |  |

Knob

Handle Type:

Sales Code: CBM505 Description: 800 Classique Basin 1Th





| Product Dime                 | ensions   |   |  |  |
|------------------------------|---|---|--|--|
| Height (mm):                 |   | 67  |  |  |
| Width (mm):                  |   | 830   |  |  |
| Depth (mm):                  |   | 470   |  |  |
| Nett Weight (kg):            |   | 21.5  |  |  |
| Packaging Di                 |   | 21.0  |  |  |
| Height (mm):                 | inclisions  | 490   |  |  |
| Width (mm):                  |   | 850   |  |  |
| Depth (mm):                  |   | 220   |  |  |
| Gross Weight (kg):           |   | 21.5  |  |  |
| Packaging Da                 |   | 21.0  |  |  |
| Box Colour:                  | ica   | Brown Card  | lboard Box - Printed                           |  |
| Box Colour. Box Oty:         |   | 1   |  |  |
| Label Size:                  |   | 100 x 50  |  |  |
| Label Colour:                |   | White Label                                       |  |  |
| Label Qty:                   |   | 2   |  |  |
|                              | mensions (If Appl                                   | icable)   |  |  |
| Height (mm):                 | (1111рр   |   |  |  |
| Width (mm):                  |   |   |  |  |
| Depth (mm):                  |   |   |  |  |
| Gross Weight (k              | g):   |   |  |  |
| Barcode:                     |   | 5056462643670                                     |  |  |
| Product Detai                | ils   |   |  |  |
|                              |   | Utd.Arab.Emir.                                    |  |  |
| Fitting Instruction:         |   | No  |  |  |
| Certification: CE & UKCA: No |   | WRAS: N/A   | WRAS No: N/A                                   |  |
| Product Material             | l:  | Fireclay  | <u>,                                      </u> |  |
| Fixing Supplied:             |   | No  |  |  |
| 1 ixing supplied.            |   |   |  |  |
| Pans/Bidets:                 | Trap Style: N/A                                     |   | Includes Seat: Not Applicable                  |  |
| Seats:                       | Seat Type: N/A                                      |   | Material: Not Applicable                       |  |
|                              | Function: Not Applicable Hinge Type: Not Applicable |   |  |  |
|                              | Hinge Material: Not Applicable                      |   |  |  |
| Cisterns:                    | Operating Type: N                                   | ot Applicable                                     | e Fittings: Not Applicable                     |  |
| 0100011100                   | 5   |   |  |  |
|                              | Lever Type: Not A                                   | <del>                                      </del> |  |  |
| Basins:                      | Tap Hole: One Tap                                   | phole   | Chain Stay Hole: No                            |  |
|                              | Template: Not Rec                                   | quired  | Waste Type Req: Slotted                        |  |
|                              | Overflow Inc: Yes Overflow Cover: Yes               |   |  |  |
|                              | Inner Bowl Depth (mm): 134mm                        |   |  |  |