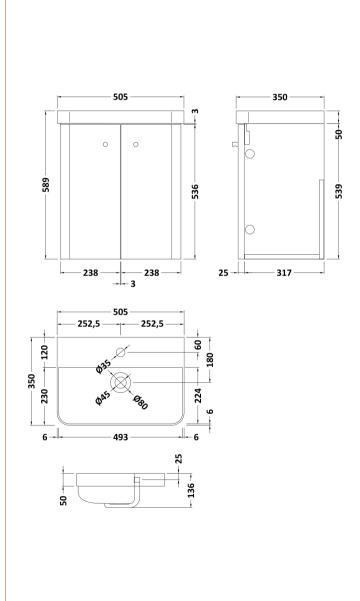
TECHNICAL DATA SHEET

ROXOR

Sales Code: COR1403 Description: 500 W/H 2-Door Unit & Basin



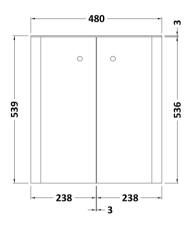


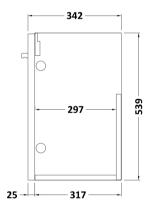
Packaging Details

Barcode: 5056462658445

Sales Code: RC01453 Description: 500 Wall Hung 2-Door Unit







Handle Style:

Waste Shroud:

Handle Type:

Handle Included:

Product Dimensions			
Height (mm):	539		
Width (mm):	479		
Depth (mm):	342		
Nett Weight (kg):	15.5		
Packaging Dimensions			
Height (mm):	560		
Width (mm):	500		
Depth (mm):	340		
Gross Weight (kg):	16		
Packaging Data			
Box Colour:	Brown Cardboard Box - Printed		
Box Qty:	1		
Label Size:	100 x 50		
Label Colour:	Not Applicable		
Label Qty:	0		
Outer Box Dimensions (If	Applicable)		
Height (mm):			
Width (mm):			
Depth (mm):			
Gross Weight (kg):			
Barcode:	5056462618494		
Product Details			
Country of Origin:	China		
Fitting Instruction:	No		
CE & UKCA:	N/A		
FSC Certified Materials:	Yes		
Colour:	Satin Soft Black		
Construction Method:	Cam & Wood Dowel		
Construction Type:	Rigid		
Cabinet Finish:	MFC Painted Matt		
Fascia Finish:	Mdf Painted Matt		
Cabinet Thickness (mm):	16		
Fascia Thickness (mm):	25		
Drawer Included:	No		
Drawer Type:	Not Applicable		
No of Shelves:	0		
Hinge Type:	95 Degree Clip-On Soft Close		
Hinge Included:	Yes		
Adjustable Legs:	No		
Fixings Included:	Yes		
	Mandage		


Modern

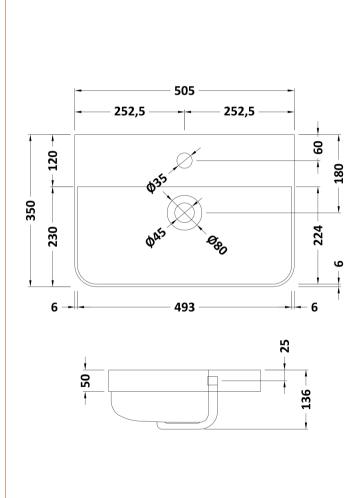
No

Yes

Knob

Sales Code: RC003 Description: 500 Thin Edge Basin 1Th (Radius Corners)





nsions				
1	L35			
Ē	505			
3	355			
: 1	LO			
nensions				
4	115			
ī	540			
	210			
g):	10.5			
ta				
I	Brown Card	board Box - Printed		
:	1			
:	130 x 95			
bel Colour: Not Applicable				
()			
nensions (If Appli	cable)			
g):				
	5056211853	398		
ls				
1: (China			
	VRAS: N/A	WRAS No: N/A		
Product Material:		Vitreous China		
1	No			
Trap Style: Not App	licable	Includes Seat: Not Applicable		
Seat Type: Not App	licable	Material: Not Applicable		
		Hinge Type: Not Applicable		
Hinge Material: Not	Applicable			
On anating Taxon Na	+ ^ l: l- l	Eiding Not Apolicable		
		e Fittings: Not Applicable		
Level Type. Not Ap	pticable			
Tap Hole: One Tank	nole	Chain Stay Hole: No		
		Waste Type Req: Slotted		
		Overflow Cover: Yes		
	m). 86 mm			
The state of the s). 00 11111			
	mensions ita ita ita ita ita ita ita it	135 505 355 10 nensions 415 540 210 210 210 210 210 210 210 211 2130 x 95 Not Applica 0 nensions (If Applicable) 1 130 x 95 Not Applicable) 1 10.5 18 10 10 10 10 10 10 10 10 10 10 10 10 10 1		