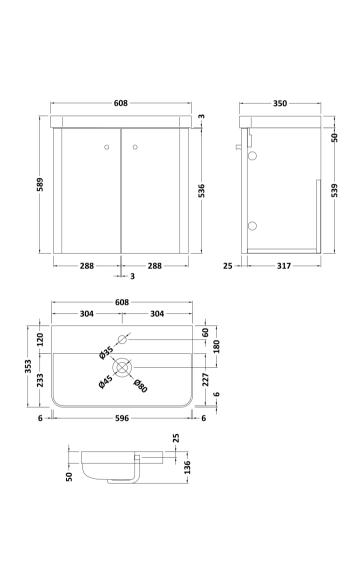
TECHNICAL DATA SHEET

ROXOR

Sales Code: COR1405 Description: 600 W/H 2-Door Unit & Basin



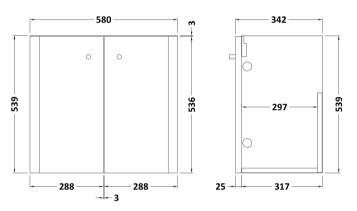


Packaging Details

Barcode: 5056462658469

Sales Code: RC01454 Description: 600 Wall Hung 2-Door Unit






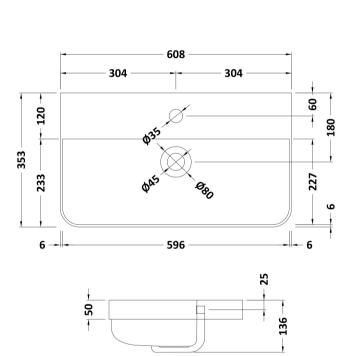
Product Dimensions			
Height (mm):	539		
Width (mm):	579		
Depth (mm):	342		
Nett Weight (kg):	17.5		
Packaging Dimensions			
Height (mm):	560		
Width (mm):	600		
Depth (mm):	340		
Gross Weight (kg):	18		
Packaging Data			
Box Colour:	Brown Cardboard Box - Printed		
Box Qty:	1		
Label Size:	100 x 50		
Label Colour:	Not Applicable		
Label Qty:	0		
Outer Box Dimensions (If	Applicable)		
Height (mm):	FF		
Width (mm):			
Depth (mm):			
Gross Weight (kg):			
Barcode:	5056462618531		
Product Details			
Country of Origin:	China		
Fitting Instruction:	No		
CE & UKCA:	N/A		
FSC Certified Materials:	Yes		
Colour:	Satin Soft Black		
Construction Method:	Cam & Wood Dowel		
Construction Type:	Rigid		
Cabinet Finish:	MFC Painted Matt		
Fascia Finish:	Mdf Painted Matt		
Cabinet Thickness (mm):	16		
Fascia Thickness (mm):	25		
Drawer Included:	No		
Drawer Type:	Not Applicable		
No of Shelves:	0		
Hinge Type:	95 Degree Clip-On Soft Close		
Hinge Included:	Yes		
Adjustable Legs:	No		
Fixings Included:	Yes		
Handle Style:	Modern		
Waste Shroud:	No		
Handle Included:	Yes		

Knob

Handle Type:

Sales Code: RC004 Description: 600 Thin Edge Basin 1Th (Radius Corners)





Product Dime	nsions			
Height (mm):		135		
Width (mm):		605		
Depth (mm):		355		
Nett Weight (kg)		10.5		
Packaging Dir	nensions			
Height (mm):		415		
Width (mm):		640		
Depth (mm):		210		
Gross Weight (kg	j):	11		
Packaging Dat	ta			
Box Colour:		Brown Card	dboard Box - Printed	
Box Qty:		1		
Label Size:		130 x 95		
Label Colour:	Not Applicable			
Label Qty:		0		
Outer Box Dir	nensions (If App	olicable)		
Height (mm):				
Width (mm):				
Depth (mm):				
Gross Weight (kg	;):			
Barcode:		5056211853	3404	
Product Detai	ls			
Country of Origin	n:	China		
Fitting Instruction	1:	No		
Certification: CE	& UKCA: No	WRAS: N/A	A WRAS No: N/A	
Product Material:		Vitreous Ch	ina	
Fixing Supplied:		No		
Pans/Bidets:	Trap Style: Not A	nnlicable	Includes Seat: Not Applicable	
Tans/Diacts.	Trup Style: Notif	ppticable	metades seat. Not Applicable	
Seats:	Seat Type: Not A	nnlicable	Material: Not Applicable	
scats.	Function: Not Applicable Hinge Type: Not Applicable			
	Hinge Material: Not Applicable			
	Timge material.	iot Applicable		
C:-4	Omerating Tymes	Not Applicabl	o Eittinger Net Applicable	
			e Fittings: Not Applicable	
	Lever Type: Not	Applicable		
Daging	Ton Holos Ocean	nholo	Chair Char II ala Ma	
Basins:	Tap Hole: One Ta		Chain Stay Hole: No	
	Template: Not Re Overflow Inc: Yes		Waste Type Req: Slotted	
			Overflow Cover: Yes	
	Inner Bowl Depth	(mm): 86 mn	n	