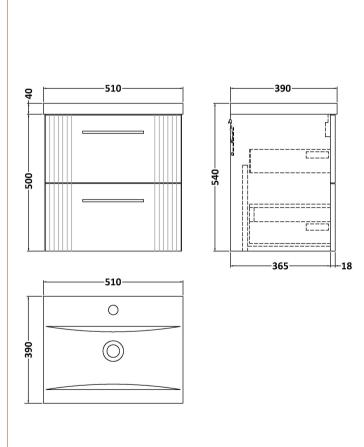
TECHNICAL DATA SHEET

ROXOR

Sales Code: DPF1492A Description: 500 W/H 2-Drawer Vanity & Basin 1



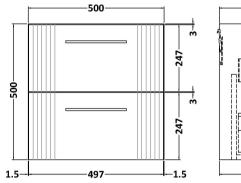


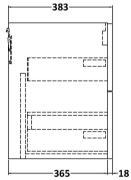
Packaging Details

Barcode: 5056462675152

Sales Code: FLT1492 Description: 500 W/H 2-Drawer Unit





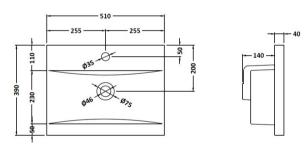


Handle Type:

Product Dimensions	
Height (mm):	500
Width (mm):	500
Depth (mm):	383
Nett Weight (kg):	18.5
Packaging Dimensions	
Height (mm):	520
Width (mm):	520
Depth (mm):	405
Gross Weight (kg):	19
Packaging Data	
Box Colour:	Brown Cardboard Box - Printed
Box Qty:	0
Label Size:	0 x 0
Label Colour:	Not Applicable
Label Qty:	0
Outer Box Dimensions (If A	applicable)
Height (mm):	
Width (mm):	
Depth (mm):	
Gross Weight (kg):	
Barcode:	5056462661124
Product Details	
Country of Origin:	China
Fitting Instruction:	No
CE & UKCA:	
SC Certified Materials:	Yes
Colour:	Satin Soft Black
Construction Method:	Cam & Wood Dowel
Construction Type:	Rigid
Cabinet Finish:	MFC Painted Gloss
Pascia Finish:	Mdf Painted Gloss
Cabinet Thickness (mm):	16
Fascia Thickness (mm):	18
Drawer Included:	Yes
Drawer Type:	80mm High Metal Softclose
No of Shelves:	0
Hinge Type:	Not Applicable
Hinge Included:	No
Adjustable Legs:	No, Not Required
Fixings Included:	Yes
Handle Style:	Modern
Vaste Shroud:	Yes
Handle Included:	Yes, Supplied

Sales Code: NVM012 Description: 500 Mid-Edged Basin 1 Th





Product Dime	nsions
Height (mm):	180
Width (mm):	510
Depth (mm):	390
Nett Weight (kg)	: 10.54
Packaging Dir	mensions
Height (mm):	210
Width (mm):	410
Depth (mm):	530
Gross Weight (kg	g): 10.54
Packaging Da	ta
Box Colour:	Brown Cardboard Box - Printed
Box Qty:	1
Label Size:	100 x 50
Label Colour:	White Label
Label Qty:	2
Outer Box Dir	mensions (If Applicable)
Height (mm):	
Width (mm):	
Depth (mm):	
Gross Weight (kg	<u>g</u>):
Barcode:	5055369043446
Product Detai	ls
Country of Origin	
Fitting Instructio	
Certification: CI	E & UKCA: No WRAS: N/A WRAS No: N/A
Product Material	: Vitreous China
Fixing Supplied:	No
Pans/Bidets:	Trap Style: Not Applicable Includes Seat: Not Applicable
Seats:	Seat Type: Not Applicable Material: Not Applicable
	Function: Not Applicable Hinge Type: Not Applicable
	Hinge Material: Not Applicable
	The state of the s
Cisterns:	Operating Type: Not Applicable Fittings: Not Applicable
	Lever Type: Not Applicable
Basins:	Tap Hole: One Taphole Chain Stay Hole: No
	Template: Not Required Waste Type Req: Slotted
	Overflow Inc: Yes Overflow Cover: Yes
	Inner Bowl Depth (mm): 125mm