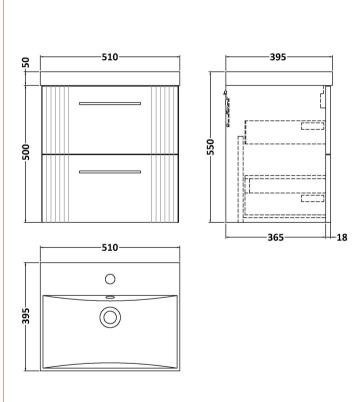
## TECHNICAL DATA SHEET

## ROXOR

Sales Code: DPF1492D Description: 500 W/H 2-Drawer Vanity & Basin 3



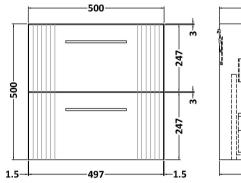


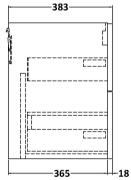
## **Packaging Details**

Barcode: 5056462675176

Sales Code: FLT1492 Description: 500 W/H 2-Drawer Unit





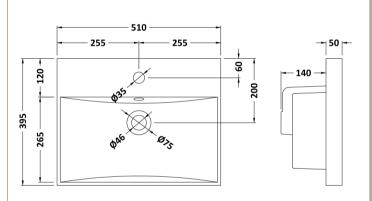


Handle Type:

Product Dimensions	
Height (mm):	500
Width (mm):	500
Depth (mm):	383
Nett Weight (kg):	18.5
Packaging Dimensions	
Height (mm):	520
Width (mm):	520
Depth (mm):	405
Gross Weight (kg):	19
Packaging Data	
Box Colour:	Brown Cardboard Box - Printed
Box Qty:	0
Label Size:	0 x 0
Label Colour:	Not Applicable
Label Qty:	0
Outer Box Dimensions (If A	applicable)
Height (mm):	
Width (mm):	
Depth (mm):	
Gross Weight (kg):	
Barcode:	5056462661124
Product Details	
Country of Origin:	China
Fitting Instruction:	No
CE & UKCA:	
FSC Certified Materials:	Yes
Colour:	Satin Soft Black
Construction Method:	Cam & Wood Dowel
Construction Type:	Rigid
Cabinet Finish:	MFC Painted Gloss
Fascia Finish:	Mdf Painted Gloss
Cabinet Thickness (mm):	16
Fascia Thickness (mm):	18
Drawer Included:	Yes
Drawer Type:	80mm High Metal Softclose
No of Shelves:	0
Hinge Type:	Not Applicable
Hinge Included:	No
Adjustable Legs:	No, Not Required
Fixings Included:	Yes
Handle Style:	Modern
Waste Shroud:	Yes
Handle Included:	Yes, Supplied

Sales Code: NVM032 Description: 500 Thin Edged Basin 1Th





Product Dime	nsions	
Height (mm):	170	
Width (mm):	510	
Depth (mm):	395	
Nett Weight (kg):		
Packaging Din		
Height (mm):	190	
Width (mm):	530	
Depth (mm):	415	
Gross Weight (kg	g): 10	
Packaging Dat	ta	
Box Colour:	Brown Cardboa	ard Box - Printed
Box Qty:	1	
Label Size:	100 x 50	
Label Colour:	White Label	
Label Qty:	2	
<b>Outer Box Din</b>	nensions (If Applicable)	
Height (mm):		
Width (mm):		
Depth (mm):		
Gross Weight (kg	g):	
Barcode:	5056211853411	L
<b>Product Detail</b>	ls	
Country of Origin	n: China	
Fitting Instruction		
Certification: CE	E & UKCA: No WRAS: N/A	WRAS No: N/A
Product Material:	: Vitreous China	
Fixing Supplied:	No	
Pans/Bidets:	Tron Styles Not Applicable I	ldCt. Not Applicable
rans/bluets:	Trap Style: Not Applicable I	ncludes Seat: Not Applicable
Seats:	Seat Type: Not Applicable N	Material: Not Applicable
Function: Not Applicable Hinge Typ		linge Type: Not Applicable
	Hinge Material: Not Applicable	
Cisterns:	Operating Type: Not Applicable	Fittings: Not Applicable
Cisterns:	Lever Type: Not Applicable  Lever Type: Not Applicable	
	Level Type. Not Applicable	
Basins:	Tap Hole: One Taphole Ch	ain Stay Hole: No
		aste Type Req: Slotted
		verflow Cover: Yes
	Inner Bowl Depth (mm): 125mm	