TECHNICAL DATA SHEET

ROXOR

Sales Code: DPF1492G Description: 500 W/H 2-Drawer Vanity & Basin 4

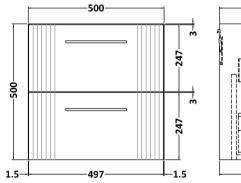


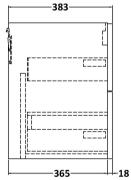
TO 1		T
Pac	zaging	Details
1 ac	Raging	Details

Barcode: 5056462681641

Sales Code: FLT1492 Description: 500 W/H 2-Drawer Unit





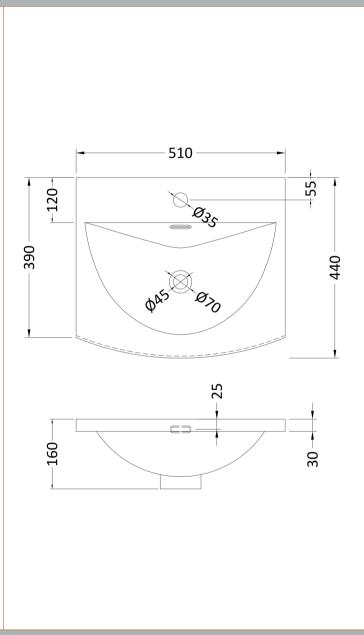


Handle Type:

Product Dimensions	
Height (mm):	500
Width (mm):	500
Depth (mm):	383
Nett Weight (kg):	18.5
Packaging Dimensions	
Height (mm):	520
Width (mm):	520
Depth (mm):	405
Gross Weight (kg):	19
Packaging Data	
Box Colour:	Brown Cardboard Box - Printed
Box Qty:	0
Label Size:	0 x 0
Label Colour:	Not Applicable
Label Qty:	0
Outer Box Dimensions (If A	applicable)
Height (mm):	
Width (mm):	
Depth (mm):	
Gross Weight (kg):	
Barcode:	5056462661124
Product Details	
Country of Origin:	China
Fitting Instruction:	No
CE & UKCA:	
SC Certified Materials:	Yes
Colour:	Satin Soft Black
Construction Method:	Cam & Wood Dowel
Construction Type:	Rigid
Cabinet Finish:	MFC Painted Gloss
Fascia Finish:	Mdf Painted Gloss
Cabinet Thickness (mm):	16
Fascia Thickness (mm):	18
Drawer Included:	Yes
Drawer Type:	80mm High Metal Softclose
No of Shelves:	0
Hinge Type:	Not Applicable
Hinge Included:	No
Adjustable Legs:	No, Not Required
Fixings Included:	Yes
Handle Style:	Modern
Vaste Shroud:	Yes
Handle Included:	Yes, Supplied

Sales Code: NVM042 Description: 500 Curved Basin 1Th





Product Dime	nsions	
Height (mm):	1	160
Width (mm):		510
Depth (mm):	4	440
Nett Weight (kg)		9
Packaging Dir		
Height (mm):	1	190
Width (mm):	5	530
Depth (mm):	4	415
Gross Weight (kg	g): 9	9.5
Packaging Da	ta	
Box Colour:	E	Brown Cardboard Box - Printed
Box Qty:	1	1
Label Size:	1	100 x 50
Label Colour:	V	White Label
Label Qty:	2	2
Outer Box Dir	nensions (If Applic	cable)
Height (mm):		
Width (mm):		
Depth (mm):		
Gross Weight (kg	g):	
Barcode:	5	5056462620985
Product Detai	ls	
Country of Origin	n: C	China
Fitting Instructio	n: N	No
Certification: CI	E & UKCA: No W	WRAS: N/A WRAS No: N/A
Product Material	: V	Vitreous China
Fixing Supplied:	١	No
Pans/Bidets:	Trap Style: Not App	licable Includes Seat: Not Applicable
Seats:	Seat Type: Not Appl	licable Material: Not Applicable
	Function: Not Appl	.,
	Hinge Material: Not	
		- Physican
Cisterns:	Operating Type: Not	t Applicable Fittings: Not Applicable
Cisteriis:	Lever Type: Not App	
	Level Type. Not Ap	pheaste
Basins:	Tap Hole: One Taph	hole Chain Stay Hole: No
	Template: Not Requ	
	Overflow Inc: Yes	Overflow Cover: Yes
	Inner Bowl Depth (m	
	inner bowr Depth (m	IIII). 125IIIM