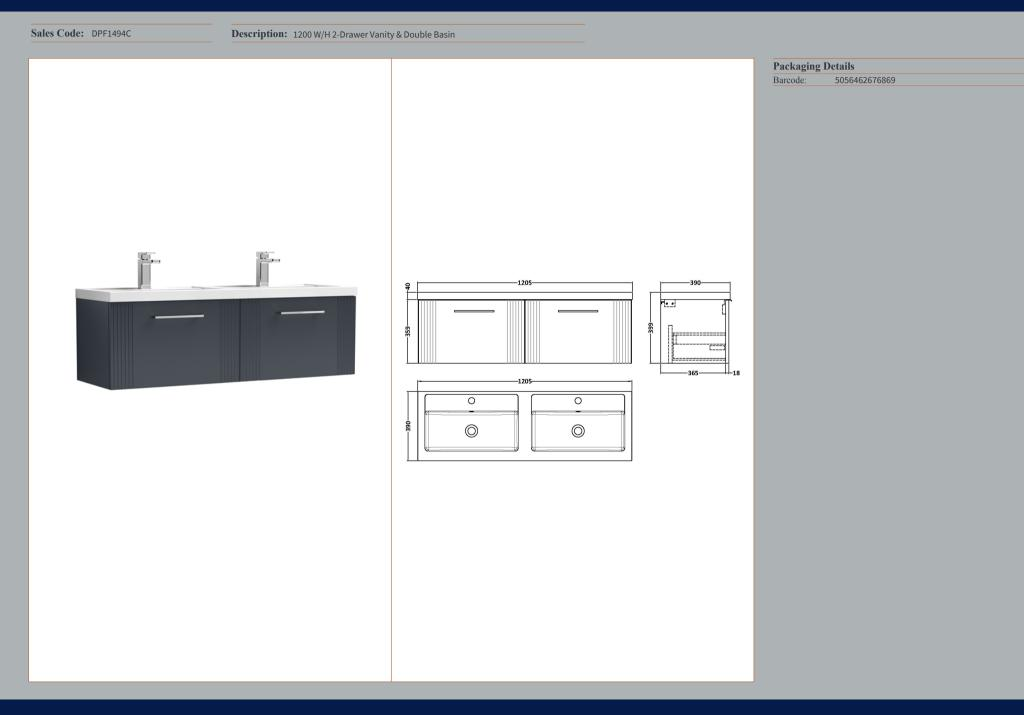
## TECHNICAL DATA SHEET





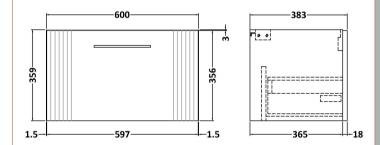
## TECHNICAL DATA SHEET

ROXOR

Sales Code: FLT1494

**Description:** 600 W/H Single Drawer Unit





| Product Dimensions         |                                |  |
|----------------------------|--------------------------------|--|
| Height (mm):               | 359                            |  |
| Width (mm):                | 600                            |  |
| Depth (mm):                | 383                            |  |
| Nett Weight (kg):          | 13                             |  |
| Packaging Dimensions       |                                |  |
| Height (mm):               | 380                            |  |
| Width (mm):                | 620                            |  |
| Depth (mm):                | 405                            |  |
| Gross Weight (kg):         | 13.5                           |  |
| Packaging Data             |                                |  |
| Box Colour:                | Brown Cardboard Box - Printed  |  |
| Box Qty:                   | 0                              |  |
| Label Size:                | 0 x 0                          |  |
| Label Colour:              | Not Applicable                 |  |
| Label Qty:                 | 0                              |  |
| Outer Box Dimensions (If A | Applicable)                    |  |
| Height (mm):               | FF (1)                         |  |
| Width (mm):                |                                |  |
| Depth (mm):                |                                |  |
| Gross Weight (kg):         |                                |  |
| Barcode:                   | 5056462661148                  |  |
| Product Details            |                                |  |
| Country of Origin:         | China                          |  |
| Fitting Instruction:       | No                             |  |
| CE & UKCA:                 |                                |  |
| FSC Certified Materials:   | Yes                            |  |
| Colour:                    | Satin Soft Black               |  |
| Construction Method:       | Cam & Wood Dowel               |  |
| Construction Type:         | Rigid                          |  |
| Cabinet Finish:            | MFC Painted Gloss              |  |
| Fascia Finish:             | Mdf Painted Gloss              |  |
| Cabinet Thickness (mm):    | 16                             |  |
| Fascia Thickness (mm):     | 18                             |  |
| Drawer Included:           | Yes                            |  |
| Drawer Type:               | 80mm High Metal S/C Inc Galler |  |
| No of Shelves:             | 0                              |  |
| Hinge Type:                | Not Applicable                 |  |
| Hinge Included:            | No                             |  |
| Adjustable Legs:           | No, Not Required               |  |
| Fixings Included:          | Yes                            |  |
| Handle Style:              | Modern                         |  |
| Waste Shroud:              | Yes                            |  |
| Handle Included:           | Yes, Supplied                  |  |
| Handle Type:               | Bar                            |  |
|                            |                                |  |

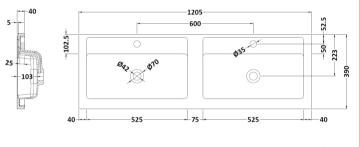
## TECHNICAL DATA SHEET

ROXOR

Sales Code: PMB424

**Description:** Double Polymarble Basin 1205 X 390







| Product Dime        |                            |                                |  |
|---------------------|----------------------------|--------------------------------|--|
| Height (mm):        | 390                        | 390                            |  |
| Width (mm):         | 1205                       |                                |  |
| Depth (mm):         | 157                        | 157                            |  |
| Nett Weight (kg):   | 18.12                      |                                |  |
| Packaging Din       | nensions                   |                                |  |
| Height (mm):        | 100                        | 100                            |  |
| Width (mm):         | 1205                       | 1205                           |  |
| Depth (mm):         | 400                        | 400                            |  |
| Gross Weight (kg    | ): 18.12                   |                                |  |
| Packaging Dat       | a                          |                                |  |
| Box Colour:         | Brown                      | Cardboard Box - Printed        |  |
| Box Qty:            | 1                          | 1                              |  |
| Label Size:         | 100 X                      | 100 x 50                       |  |
| Label Colour:       | White L                    | White Label                    |  |
| Label Qty:          | 2                          | 2                              |  |
| Outer Box Din       | nensions (If Applicable)   |                                |  |
| Height (mm):        | ,                          |                                |  |
| Width (mm):         |                            |                                |  |
| Depth (mm):         |                            |                                |  |
| Gross Weight (kg    | ·):                        |                                |  |
| Barcode:            | 505621                     | 1815136                        |  |
| Product Detail      | s                          |                                |  |
| Country of Origir   | n: China                   |                                |  |
| Fitting Instruction | n: No                      |                                |  |
| Certification: CE   | & UKCA: No WRAS:           | N/A WRAS No: N/A               |  |
| Product Material:   | Polyma                     | ırble                          |  |
| Fixing Supplied:    | No                         |                                |  |
| Pans/Bidets:        | Trap Style: Not Applicable | Includes Seat: Not Applicable  |  |
| Seats:              | Seat Type: Not Applicable  | Material: Not Applicable       |  |
|                     | Function: Not Applicable   | Hinge Type: Not Applicable     |  |
|                     | Hinge Material: Not Applic | able                           |  |
| Cisterns:           | Operating Type: Not Appli  | cable Fittings: Not Applicable |  |
| Cisterns.           | Lever Type: Not Applicable |                                |  |
|                     |                            | -                              |  |
|                     | Tap Hole: Two Tapholes     | Chain Stay Hole: No            |  |
|                     | Template: Not Required     | Waste Type Req: Slotted        |  |
|                     | Overflow Inc: Yes          | Overflow Cover: Yes            |  |
|                     | Inner Bowl Depth (mm): 10  |                                |  |