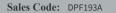
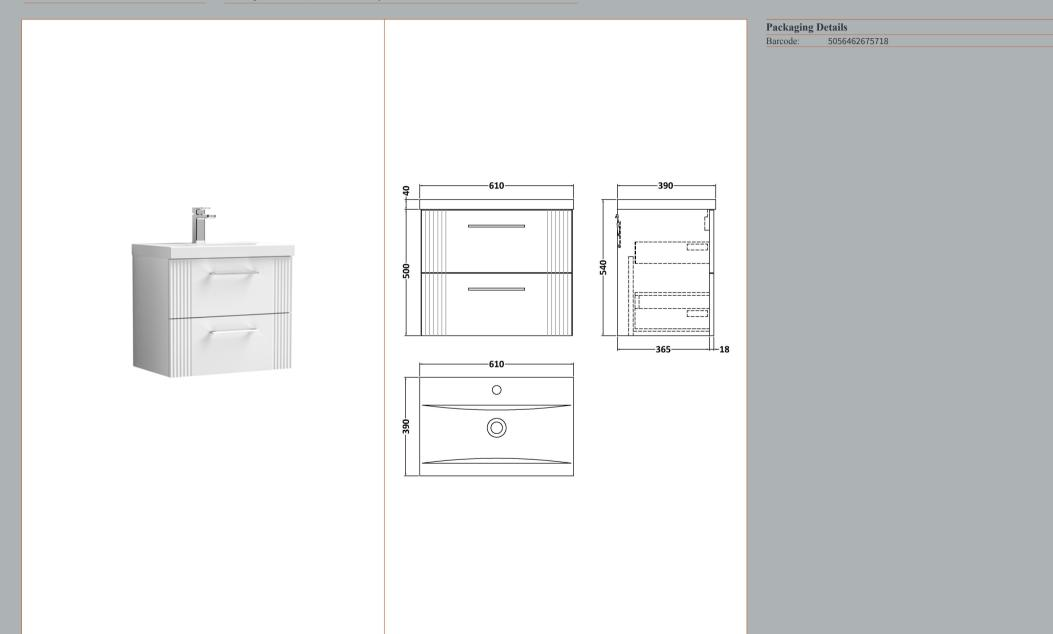
TECHNICAL DATA SHEET





Description: 600 W/H 2-Drawer Vanity & Basin 1

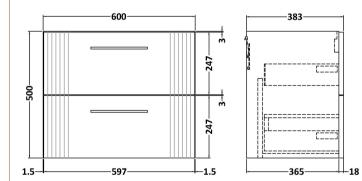


ROXOR

Sales Code: FLT193

Description: 600 W/H 2-Drawer Unit





Product Dimensions			
Height (mm):	500		
Width (mm):	600		
Depth (mm):	383		
Nett Weight (kg):	22.5		
Packaging Dimensions			
Height (mm):	520		
Width (mm):	620		
Depth (mm):	405		
Gross Weight (kg):	23		
Packaging Data			
Box Colour:	Brown Cardboard Box - Printed		
Box Qty:	0		
Label Size:	0 x 0		
Label Colour:	Not Applicable		
Label Qty:	0		
Outer Box Dimensions (If	Applicable)		
Height (mm):			
Width (mm):			
Depth (mm):			
Gross Weight (kg):			
Barcode:	5056462655482		
Product Details			
Country of Origin:	China		
Fitting Instruction:	No		
CE & UKCA:			
FSC Certified Materials:	Yes		
Colour:	Satin White		
Construction Method:	Cam & Wood Dowel		
Construction Type:	Rigid		
Cabinet Finish:	MFC Painted Gloss		
Fascia Finish:	Mdf Painted Gloss		
Cabinet Thickness (mm):	16		
Fascia Thickness (mm):	18		
Drawer Included:	Yes		
Drawer Type:	80mm High Metal Softclose		
No of Shelves:	0		
Hinge Type:	Not Applicable		
Hinge Included:	No		
Adjustable Legs:	No, Not Required		
Fixings Included:	Yes		
Handle Style:	Modern		
Waste Shroud:	Yes		
Handle Included:	Yes, Supplied		
Handle Type:	Bar		

ROXOR

Sales Code: NVM013

Description: 600 Mid-Edged Basin 1 Th





Product Dime	nsions			
Height (mm):		180		
Width (mm):		610		
Depth (mm): Nett Weight (kg):		390 11		
Height (mm):		200		
Width (mm):		410		
Depth (mm):		630		
Gross Weight (kg):		11		
Packaging Da	ta			
Box Colour:		Brown Cardboard Box - Printed		
Box Qty:		1		
Label Size:		100 x 50		
Label Colour:		White Label		
Label Qty:		2		
Outer Box Di	nensions (If App	licable)		
Height (mm):				
Width (mm):				
Depth (mm):				
Gross Weight (kg	g):			
Barcode:		505536904	3415	
Product Detai	ls			
Country of Origi	n:	China		
Fitting Instruction:		No		
Certification: CI	E & UKCA: No	WRAS: N/	A WRAS No: N/A	
Product Material:		Vitreous China		
Fixing Supplied:		No		
Pans/Bidets:	Trap Style: Not A	pplicable	Includes Seat: Not Applicable	
Seats:	Seat Type: Not Ap	pplicable	Material: Not Applicable	
			Hinge Type: Not Applicable	
	Hinge Material: Not Applicable			
Cisterns:	Operating Type: Not Applicable Fittings: Not Applicable			
	Lever Type: Not	Applicable		
Basins:	Tap Hole: One Taphole		Chain Stay Hole: No	
	Template: Not Required		Waste Type Req: Slotted	
	Overflow Inc: Yes		Overflow Cover: Yes	
	Inner Bowl Depth	() .		