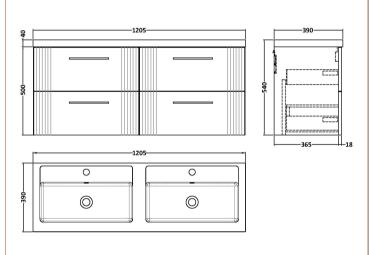
TECHNICAL DATA SHEET

ROXOR

Sales Code: DPF193C Description: 1200 W/H 4-Drawer Vanity & Double Basin



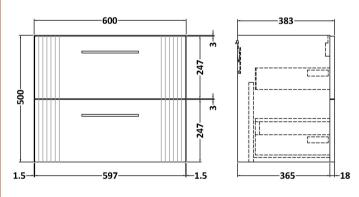


Packaging Details

Barcode: 5056462676920


Sales Code: FLT193 Description: 600 W/H 2-Drawer Unit

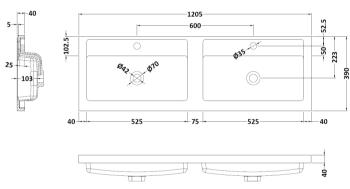




Product Dimensions	
Height (mm):	500
Width (mm):	600
Depth (mm):	383
Nett Weight (kg):	22.5
Packaging Dimensions	
Height (mm):	520
Width (mm):	620
Depth (mm):	405
Gross Weight (kg):	23
Packaging Data	
Box Colour:	Brown Cardboard Box - Printed
Box Qty:	0
Label Size:	0 x 0
Label Colour:	Not Applicable
Label Oty:	0
Outer Box Dimensions (If A	
Height (mm):	-PP
Width (mm):	
Depth (mm):	
Gross Weight (kg):	
Barcode:	5056462655482
Product Details	
Country of Origin:	China
Fitting Instruction:	No
CE & UKCA:	
FSC Certified Materials:	Yes
Colour:	Satin White
Construction Method:	Cam & Wood Dowel
Construction Type:	Rigid
Cabinet Finish:	MFC Painted Gloss
Fascia Finish:	Mdf Painted Gloss
Cabinet Thickness (mm):	16
Fascia Thickness (mm):	18
Drawer Included:	Yes
Drawer Type:	80mm High Metal Softclose
No of Shelves:	0
Hinge Type:	Not Applicable
Hinge Included:	No
Adjustable Legs:	No, Not Required
Fixings Included:	Yes
Handle Style:	Modern
Waste Shroud:	Yes
Handle Included:	Yes, Supplied
Handle Type:	Bar

Sales Code: PMB424 Description: Double Polymarble Basin 1205 X 390





Product Dime		
Height (mm):	390	
Width (mm):	1205	
Depth (mm):	157	
Nett Weight (kg)		
Packaging Dir	nensions	
Height (mm):	100	
Width (mm):	1205	
Depth (mm):	400	
Gross Weight (kg	g): 18.12	
Packaging Dat	ta	
Box Colour:	Brown (Cardboard Box - Printed
Box Qty:	1	
Label Size:	100 X	50
Label Colour:	White L	abel
Label Qty:	2	
Outer Box Dir	nensions (If Applicable)	
Height (mm):		
Width (mm):		
Depth (mm):		
Gross Weight (kg	g):	
Barcode:	5056211	1815136
Product Detai	ls	
Country of Origin	n: China	
Fitting Instruction	n: No	
Certification: CE	E & UKCA: No WRAS:	N/A WRAS No: N/A
Product Material:	Polyma	rble
Fixing Supplied:	No	
Pans/Bidets:	Trap Style: Not Applicable	Includes Seat: Not Applicable
Seats:	Seat Type: Not Applicable	Material: Not Applicable
- Scatts.	Function: Not Applicable	Hinge Type: Not Applicable
Hinge Material: Not Applicable Hinge Type: Not Applicable		
	Timge material. Not Applied	
Cisterns:	Operating Type: Not Applic	cable Fittings: Not Applicable
Cisterns:	isterns: Operating Type: Not Applicable Fittings: Not Applicable Lever Type: Not Applicable	
	Level Type. Not Applicable	-
Basins:	Tap Hole: Two Tapholes	Chain Stay Hole: No
Template: Not Requir		Waste Type Req: Slotted
	Overflow Inc: Yes	Overflow Cover: Yes
	Inner Bowl Depth (mm): 10	
	miler Bowr Depuir (milli). 10	5 111111