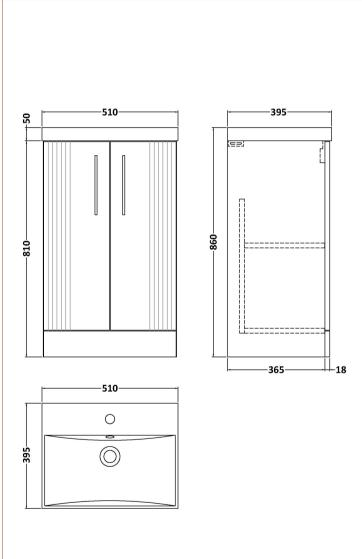
## TECHNICAL DATA SHEET

## ROXOR

Sales Code: DPF323D Description: 500 Fs 2-Door Vanity & Basin 3



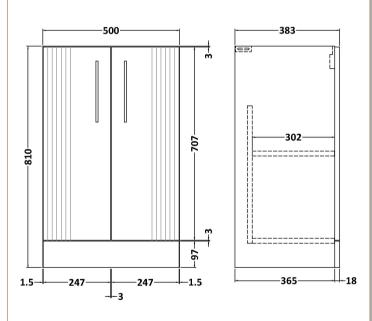


## **Packaging Details**

Barcode: 5056462674841

Sales Code: FLT323 Description: 500 F/S 2-Door Unit

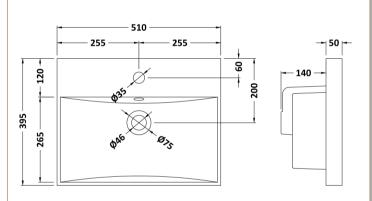




Product Dimensions	
Height (mm):	810
Width (mm):	500
Depth (mm):	383
	21.5
Nett Weight (kg):	21.5
Packaging Dimensions	
Height (mm):	830
Width (mm):	520
Depth (mm):	405
Gross Weight (kg):	22
Packaging Data	
Box Colour:	Brown Cardboard Box - Printed
Box Qty:	0
Label Size:	0 x 0
Label Colour:	Not Applicable
Label Qty:	0
Outer Box Dimensions (If	Applicable)
Height (mm):	
Width (mm):	
Depth (mm):	
Gross Weight (kg):	
Barcode:	5056462655307
Product Details	
Country of Origin:	China
Fitting Instruction:	No
CE & UKCA:	
FSC Certified Materials:	Yes
Colour:	Satin Blue
Construction Method:	Cam & Wood Dowel
Construction Type:	Rigid
Cabinet Finish:	MFC Painted Gloss
Fascia Finish:	Mdf Painted Gloss
Cabinet Thickness (mm):	16
Fascia Thickness (mm):	18
Drawer Included:	No
Drawer Type:	Not Applicable
No of Shelves:	1
Hinge Type:	95 Degree Soft Close
Hinge Included:	Yes, Supplied
Adjustable Legs:	No, Not Required
Fixings Included:	Yes
Handle Style:	Modern
Waste Shroud:	Not Applicable
Handle Included:	Yes, Supplied
Handle Type:	Bar

Sales Code: NVM032 Description: 500 Thin Edged Basin 1Th





Product Dime	nsions	
Height (mm):	170	
Width (mm):	510	
Depth (mm):	395	
Nett Weight (kg)		
Packaging Dir		
Height (mm):	190	
Width (mm):	530	
Depth (mm):	415	
Gross Weight (kg	g): 10	
Packaging Dat	ta	
Box Colour:	Brown Cardb	oard Box - Printed
Box Qty:	1	
Label Size:	100 x 50	
Label Colour:	White Label	
Label Qty:	2	
<b>Outer Box Dir</b>	nensions (If Applicable)	
Height (mm):		
Width (mm):		
Depth (mm):		
Gross Weight (kg	g):	
Barcode:	50562118534	11
<b>Product Detai</b>	ls	
Country of Origin	n: China	
Fitting Instruction		
Certification: CE	E & UKCA: No WRAS: N/A	WRAS No: N/A
Product Material:	: Vitreous Chin	a
Fixing Supplied:	No	
TO (10.1.1.)	m	
Pans/Bidets:	Trap Style: Not Applicable	Includes Seat: Not Applicable
Seats:	Seat Type: Not Applicable	Material: Not Applicable
	Function: Not Applicable	Hinge Type: Not Applicable
	Hinge Material: Not Applicable	
C' 1	O C T Not As It II	Tital All All In In
		Fittings: Not Applicable
	Lever Type: Not Applicable	
Basins:	Tap Hole: One Taphole (	Chain Stay Hole: No
		Vaste Type Req: Slotted
		Overflow Cover: Yes
	Inner Bowl Depth (mm): 125mm	