## TECHNICAL DATA SHEET



Sales Code: DPF391G

**Description:** 500 W/H Single Drawer Vanity & Basin 4

Packaging DetailsBarcode:5056462681580




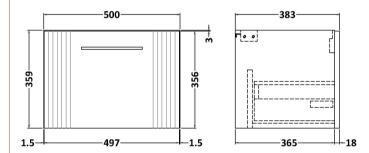
## TECHNICAL DATA SHEET

ROXOR

Sales Code: FLT391

**Description:** 500 W/H Single Drawer Unit





Product Dimensions	
Height (mm):	359
Width (mm):	500
Depth (mm):	383
Nett Weight (kg):	12
Packaging Dimensions	
Height (mm):	380
Width (mm):	520
Depth (mm):	405
Gross Weight (kg):	12.5
Packaging Data	
Box Colour:	Brown Cardboard Box - Printed
Box Qty:	0
Label Size:	0 x 0
Label Colour:	Not Applicable
Label Qty:	0
Outer Box Dimensions (If A	Applicable)
Height (mm):	
Width (mm):	
Depth (mm):	
Gross Weight (kg):	
Barcode:	5056462655345
Product Details	
Country of Origin:	China
Fitting Instruction:	No
CE & UKCA:	
FSC Certified Materials:	Yes
Colour:	Satin Blue
Construction Method:	Cam & Wood Dowel
Construction Type:	Rigid
Cabinet Finish:	MFC Painted Gloss
Fascia Finish:	Mdf Painted Gloss
Cabinet Thickness (mm):	16
Fascia Thickness (mm):	18
Drawer Included:	Yes
Drawer Type:	80mm High Metal S/C Inc Galler
No of Shelves:	0
Hinge Type:	Not Applicable
Hinge Included:	No
Adjustable Legs:	No, Not Required
Fixings Included:	Yes
Handle Style:	Modern
Waste Shroud:	Yes
Handle Included:	Yes, Supplied
Handle Type:	Bar

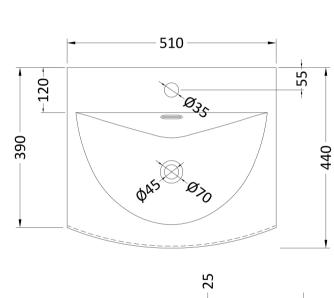
## TECHNICAL DATA SHEET

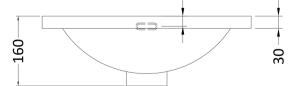
ROXOR

Sales Code: NVM042

**Description:** 500 Curved Basin 1Th







Product Dime	isions	
Height (mm):	160	
Width (mm):	510	
Depth (mm):	440	
Nett Weight (kg):	9	
Packaging Din	nensions	
Height (mm):	190	
Width (mm):	530	
Depth (mm):	415	
Gross Weight (kg	): 9.5	
Packaging Dat	a	
Box Colour:	Brown Cardboard Box - Printed	
Box Qty:	1	
Label Size:	100 x 50	
Label Colour:	White Label	
Label Qty:	2	
Outer Box Din	nensions (If Applicable)	
Height (mm):		
Width (mm):		
Depth (mm):		
Gross Weight (kg	):	
Barcode:	5056462620985	
Product Detail	S	
Country of Origin	n: China	
Fitting Instruction		
Certification: CE	& UKCA: No WRAS: N/A WRAS No: N/A	
Product Material:	Vitreous China	
Fixing Supplied:	No	
r ning supplied.		
Pans/Bidets:	Trap Style: Not Applicable Includes Seat: Not Applicable	
Seats:	Seat Type: Not Applicable Material: Not Applicable	
	Function: Not Applicable Hinge Type: Not Applicable	
	Hinge Material: Not Applicable	
Cisterns:	Operating Type: Not Applicable Fittings: Not Applicable	
	Lever Type: Not Applicable	
	Tap Hole: One Taphole Chain Stay Hole: No	
	Template: Not Required Waste Type Req: Slotted	
	Overflow Inc: Yes Overflow Cover: Yes	
	Inner Bowl Depth (mm): 125mm	