

Sales Code: DPF395G

Description: 800 W/H 2-Drawer Vanity & Basin 4


Packaging DetailsBarcode:5056462681887

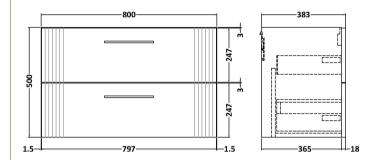


ROXOR

Sales Code: FLT395

Description: 800 W/H 2-Drawer Unit





Height (mm):	500
Width (mm):	800
Depth (mm):	383
Nett Weight (kg):	24.5
Packaging Dimensions	
Height (mm):	520
Width (mm):	820
Depth (mm):	405
Gross Weight (kg):	25
Packaging Data	
Box Colour:	Brown Cardboard Box - Printed
Box Qty:	0
Label Size:	0 x 0
Label Colour:	Not Applicable
Label Qty:	0
Outer Box Dimensions (If A	
Height (mm):	(ppheasie)
Width (mm):	
Depth (mm):	
Gross Weight (kg):	
Barcode:	5056462655581
Product Details	5050402055501
	China
Country of Origin:	China
Fitting Instruction: CE & UKCA:	No
FSC Certified Materials:	Vec
	Yes
Colour:	Satin Blue
Construction Method:	Cam & Wood Dowel
Construction Type:	Rigid
Cabinet Finish:	MFC Painted Gloss
Fascia Finish:	Mdf Painted Gloss
Cabinet Thickness (mm):	16
Fascia Thickness (mm):	18
Drawer Included:	Yes
Drawer Type:	80mm High Metal Softclose
No of Shelves:	0
Hinge Type:	Not Applicable
Hinge Included:	No
Adjustable Legs:	No, Not Required
Fixings Included:	Yes
Handle Style:	Modern
Waste Shroud:	Yes
TT 11 T 1 1 1	
Handle Included: Handle Type:	Yes, Supplied Bar

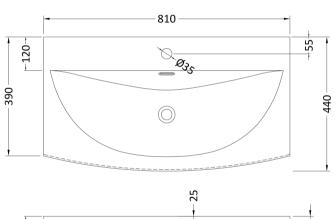
TECHNICAL DATA SHEET

ROXOR

Sales Code: NVM045

Description: 800 Curved Basin 1Th







Product Dime	nsions	
Height (mm):	160	
Width (mm):	810	
Depth (mm):	440	
Nett Weight (kg)	: 15	
Packaging Dir	nensions	
Height (mm):	190	
Width (mm):	830	
Depth (mm):	415	
Gross Weight (kg	s): 15.5	
Packaging Da	ta	
Box Colour:	Brown Cardboard Box	
Box Qty:	1	
Label Size:	100 x 50	
Label Colour:	White Label	
Label Qty:	2	
Outer Box Dir	nensions (If Applicable)	
Height (mm):		
Width (mm):		
Depth (mm):		
Gross Weight (kg	3):	
Barcode:	5056462620978	
Product Detai	ls	
Country of Origin	n: China	
Fitting Instruction		
Certification: CE	E & UKCA: No WRAS: N/A WRAS No: N/A	
Product Material	Vitreous China	
Fixing Supplied:	No	
Pans/Bidets:	Trap Style: Not Applicable Includes Seat: Not Applicable	
Seats:	Seat Type: Not Applicable Material: Not Applicable	
	Function: Not Included Hinge Type: Not Relevant	
	Hinge Material: Not Applicable	
Cisterns:	Operating Type: Not Applicable Fittings: None Included	
	Lever Type: Not Applicable	
Basins:	Tap Hole: One Taphole Chain Stay Hole: No	
	Template: Not Required Waste Type Req: Slotted	
	Overflow Inc: Not Applicable Overflow Cover: Yes	
	Inner Bowl Depth (mm): 125mm	