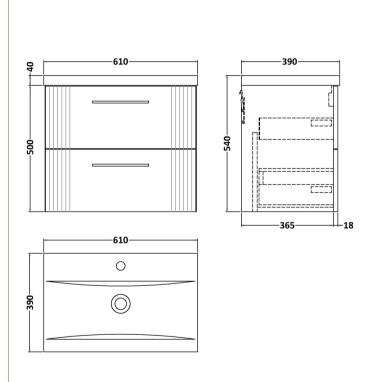
## TECHNICAL DATA SHEET

## ROXOR

Sales Code: DPF893A Description: 600 W/H 2-Drawer Vanity & Basin 1



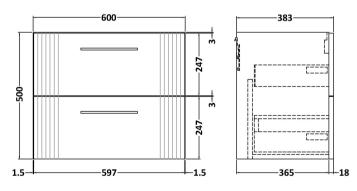


## **Packaging Details**

Barcode: 5056462675992

Sales Code: FLT893 Description: 600 W/H 2-Drawer Unit





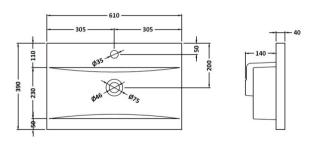
<b>Product Dimensions</b>		
Height (mm):	500	
Width (mm):	600	
Depth (mm):	383	
Nett Weight (kg):	22.5	
<b>Packaging Dimensions</b>		
Height (mm):	520	
Width (mm):	620	
Depth (mm):	405	
Gross Weight (kg):	23	
Packaging Data		
Box Colour:	Brown Cardboard Box - Printed	
Box Qty:	0	
Label Size:	0 x 0	
Label Colour:	Not Applicable	
Label Qty:	0	
<b>Outer Box Dimensions (If A</b>	applicable)	
Height (mm):		
Width (mm):		
Depth (mm):		
Gross Weight (kg):		
Barcode:	5056462655512	
<b>Product Details</b>		
Country of Origin:	China	
Fitting Instruction:	No	
CE & UKCA:		
FSC Certified Materials:	Yes	
Colour:	Satin Green	
Construction Method:	Cam & Wood Dowel	
Construction Type:	Rigid	
Cabinet Finish:	MFC Painted Gloss	
Fascia Finish:	Mdf Painted Gloss	
Cabinet Thickness (mm):	16	
Fascia Thickness (mm):	18	
Drawer Included:	Yes	
Drawer Type:	80mm High Metal Softclose	
No of Shelves:	0	
Hinge Type:	Not Applicable	
Hinge Included:	No	
Adjustable Legs:	No, Not Required	
Fixings Included:	Yes	
Handle Style:	Modern	
Waste Shroud:	Yes	
Handle Included:	Yes, Supplied	

Bar

Handle Type:

Sales Code: NVM013 Description: 600 Mid-Edged Basin 1 Th





<b>Product Dime</b>	nsions
Height (mm):	180
Width (mm):	610
Depth (mm):	390
Nett Weight (kg)	: 11
Packaging Di	mensions
Height (mm):	200
Width (mm):	410
Depth (mm):	630
Gross Weight (kg	g): 11
Packaging Da	ta
Box Colour:	Brown Cardboard Box - Printed
Box Qty:	1
Label Size:	100 x 50
Label Colour:	White Label
Label Qty:	2
Outer Box Di	mensions (If Applicable)
Height (mm):	
Width (mm):	
Depth (mm):	
Gross Weight (k	g):
Barcode:	5055369043415
Product Detai	ls
Country of Origi	n: China
Fitting Instructio	n: No
Certification: Cl	E & UKCA: No WRAS: N/A WRAS No: N/A
Product Material	: Vitreous China
Fixing Supplied:	No
Pans/Bidets:	Trap Style: Not Applicable Includes Seat: Not Applicable
Seats:	Seat Type: Not Applicable Material: Not Applicable
	Function: Not Applicable Hinge Type: Not Applicable
	Hinge Material: Not Applicable
Cisterns:	Operating Type: Not Applicable Fittings: Not Applicable
	Lever Type: Not Applicable
	Level Type. Not Applicable
Basins:	Tap Hole: One Taphole Chain Stay Hole: No
	Template: Not Required Waste Type Req: Slotted
	Overflow Inc: Yes Overflow Cover: Yes