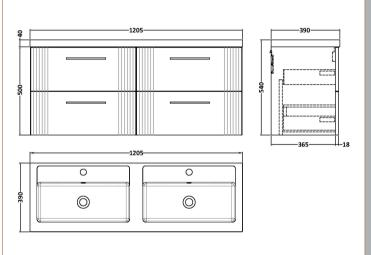
TECHNICAL DATA SHEET

ROXOR

Sales Code: DPF893C Description: 1200 W/H 4-Drawer Vanity & Double Basin



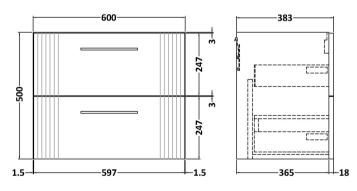


Packaging Details

Barcode: 5056462677040

Sales Code: FLT893 Description: 600 W/H 2-Drawer Unit






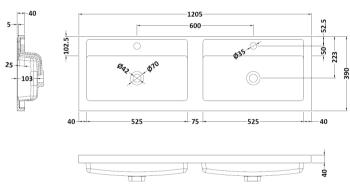
Product Dimensions		
Height (mm):	500	
Width (mm):	600	
Depth (mm):	383	
Nett Weight (kg):	22.5	
Packaging Dimensions		
Height (mm):	520	
Width (mm):	620	
Depth (mm):	405	
Gross Weight (kg):	23	
Packaging Data		
Box Colour:	Brown Cardboard Box - Printed	
Box Qty:	0	
Label Size:	0 x 0	
Label Colour:	Not Applicable	
Label Qty:	0	
Outer Box Dimensions (If A	applicable)	
Height (mm):		
Width (mm):		
Depth (mm):		
Gross Weight (kg):		
Barcode:	5056462655512	
Product Details		
Country of Origin:	China	
Fitting Instruction:	No	
CE & UKCA:		
FSC Certified Materials:	Yes	
Colour:	Satin Green	
Construction Method:	Cam & Wood Dowel	
Construction Type:	Rigid	
Cabinet Finish:	MFC Painted Gloss	
Fascia Finish:	Mdf Painted Gloss	
Cabinet Thickness (mm):	16	
Fascia Thickness (mm):	18	
Drawer Included:	Yes	
Drawer Type:	80mm High Metal Softclose	
No of Shelves:	0	
Hinge Type:	Not Applicable	
Hinge Included:	No	
Adjustable Legs:	No, Not Required	
Fixings Included:	Yes	
Handle Style:	Modern	
Waste Shroud:	Yes	
Handle Included:	Yes, Supplied	

Bar

Handle Type:

Sales Code: PMB424 Description: Double Polymarble Basin 1205 X 390





Product Dime			
Height (mm):	390		
Width (mm):	1205		
Depth (mm):		157	
Nett Weight (kg)			
Packaging Dir	nensions		
Height (mm):	100		
Width (mm):	1205		
Depth (mm):	400	***	
Gross Weight (kg	g): 18.12	18.12	
Packaging Dat	ta		
Box Colour:	Brown (Cardboard Box - Printed	
Box Qty:	1		
Label Size:	100 X	50	
Label Colour:	White L	abel	
Label Qty:	2		
Outer Box Dir	nensions (If Applicable)		
Height (mm):			
Width (mm):			
Depth (mm):			
Gross Weight (kg	g):		
Barcode:	5056211	1815136	
Product Detai	ls		
Country of Origin	n: China		
Fitting Instruction	n: No		
Certification: CE	E & UKCA: No WRAS:	N/A WRAS No: N/A	
Product Material:	Polyma	rble	
Fixing Supplied:	No		
Pans/Bidets:	Trap Style: Not Applicable	Includes Seat: Not Applicable	
Seats:	Seat Type: Not Applicable	Material: Not Applicable	
- Scatts.	Function: Not Applicable Hinge Type: Not Applicable		
Hinge Material: Not Applicable			
	Timge material. Not Applied		
Cisterns:	Operating Type: Not Applic	cable Fittings: Not Applicable	
Cisterns: Operating Type: Not Applicable Fittings: N Lever Type: Not Applicable			
	Level Type. Not Applicable	-	
Basins:	Tap Hole: Two Tapholes	Chain Stay Hole: No	
	Template: Not Required	Waste Type Req: Slotted	
	Overflow Inc: Yes	Overflow Cover: Yes	
	Inner Bowl Depth (mm): 10		
	miler Bowr Depuir (milli). 10	5 111111	