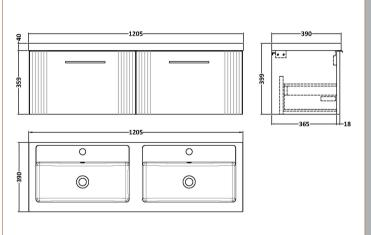
TECHNICAL DATA SHEET

ROXOR

Sales Code: DPF894C Description: 1200 W/H 2-Drawer Vanity & Double Basin




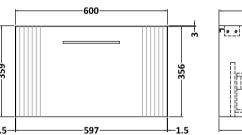


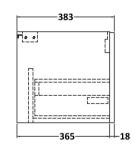
Packaging Details

Barcode: 5056462676890

Sales Code: FLT894 Description: 600 W/H Single Drawer Unit






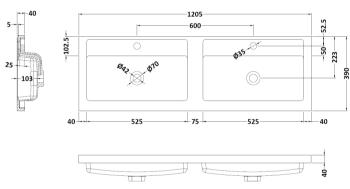


Handle Type:

Product Dimensions	
Height (mm):	359
Width (mm):	600
Depth (mm):	383
Nett Weight (kg):	13
Packaging Dimensions	
Height (mm):	380
Width (mm):	620
Depth (mm):	405
Gross Weight (kg):	13.5
Packaging Data	
Box Colour:	Brown Cardboard Box - Printed
Box Qty:	0
Label Size:	0 x 0
Label Colour:	Not Applicable
Label Qty:	0
Outer Box Dimensions (If	Applicable)
Height (mm):	**
Width (mm):	
Depth (mm):	
Gross Weight (kg):	
Barcode:	5056462655475
Product Details	
Country of Origin:	China
Fitting Instruction:	No
CE & UKCA:	
FSC Certified Materials:	Yes
Colour:	Satin Green
Construction Method:	Cam & Wood Dowel
Construction Type:	Rigid
Cabinet Finish:	MFC Painted Gloss
Fascia Finish:	Mdf Painted Gloss
Cabinet Thickness (mm):	16
Fascia Thickness (mm):	18
Drawer Included:	Yes
Drawer Type:	80mm High Metal S/C Inc Galler
No of Shelves:	0
Hinge Type:	Not Applicable
Hinge Included:	No
Adjustable Legs:	No, Not Required
Fixings Included:	Yes
Handle Style:	Modern
Waste Shroud:	Yes
Handle Included:	Yes, Supplied

Sales Code: PMB424 Description: Double Polymarble Basin 1205 X 390





Product Dime			
Height (mm):	390		
Width (mm):	1205		
Depth (mm):	157		
Nett Weight (kg)			
Packaging Dir	mensions		
Height (mm):	100		
Width (mm):	1205		
Depth (mm):	400		
Gross Weight (kg	g): 18.12		
Packaging Dat	ıta		
Box Colour:	Brown Cardboard Box - Printed		
Box Qty:	1		
Label Size:	100 x 50		
Label Colour:	White Label		
Label Qty:	2		
Outer Box Dir	mensions (If Applicable)		
Height (mm):			
Width (mm):			
Depth (mm):			
Gross Weight (kg	g):		
Barcode:	5056211815136		
Product Detai	ils		
Country of Origin	in: China		
Fitting Instruction	on: No		
Certification: CE	E & UKCA: No WRAS: N/A WRAS No: N/A		
Product Material:	l: Polymarble		
Fixing Supplied:	. No		
	·		
Pans/Bidets:	Trap Style: Not Applicable Includes Seat: Not Applicable	olicable	
Seats:	Seat Type: Not Applicable Material: Not Applical	nle	
- Scatts.	Function: Not Applicable Hinge Type: Not Applicable		
	Hinge Material: Not Applicable		
	Timge material. Not Applicable		
<u>C. 1</u>	On antina Tanan Nat Applicable - Ettina - Nat Applicable	. I. I.	
Cisterns:	Operating Type: Not Applicable Fittings: Not Applica	able	
	Lever Type: Not Applicable		
Basins:	Tap Hole: Two Tapholes Chain Stay Hole: No		
	Template: Not Required Waste Type Req: Slotte	d	
	Overflow Inc: Yes Overflow Cover: Yes		
	Inner Bowl Depth (mm): 103 mm		