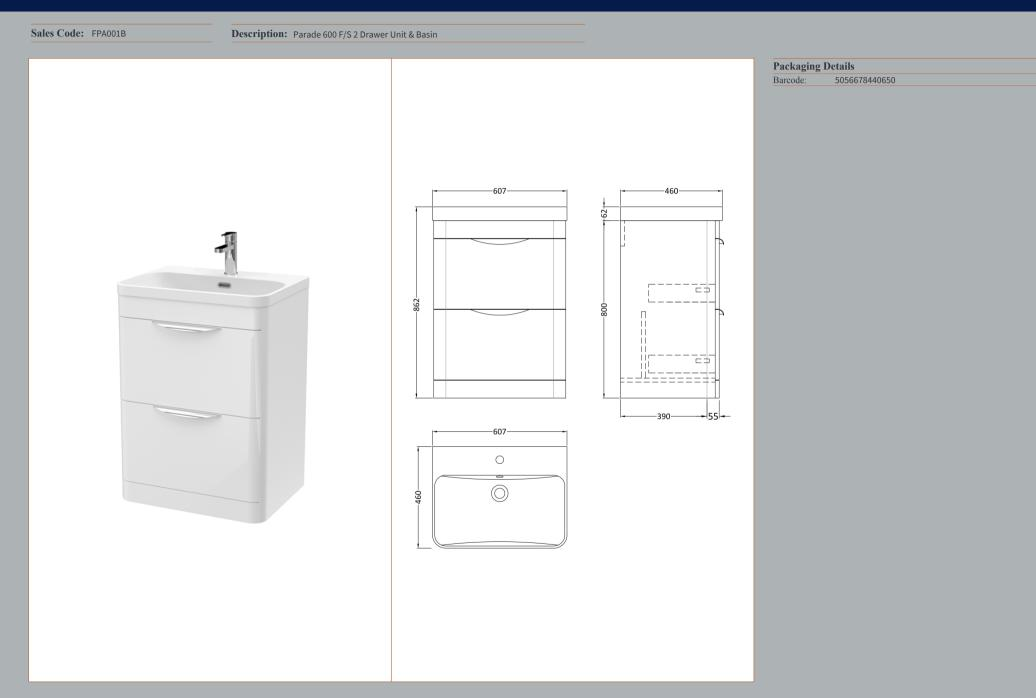
TECHNICAL DATA SHEET





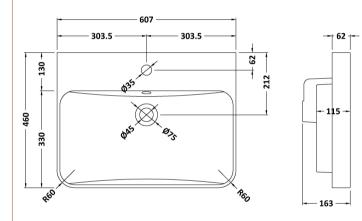
TECHNICAL DATA SHEET

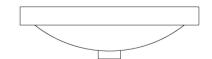
ROXOR

Sales Code: CBM033

Description: 600 X 460 Curved Thin-Edged Basin 1Th







Product Dime	nsions		
Height (mm):		163	
Width (mm):		607	
Depth (mm):		460	
Nett Weight (kg)		12.8	
Packaging Dir	nensions		
Height (mm):		470	
Width (mm):		640	
Depth (mm):		167	
Gross Weight (kg	g):	13.3	
Packaging Dat	ta		
Box Colour:		Brown C	ardboard Box - Printed
Box Qty:		1	
Label Size:		100 X	
Label Colour:		White La	bel
Label Qty:		2	
Outer Box Dir	nensions (I	f Applicable)	
Height (mm):			
Width (mm):			
Depth (mm):			
Gross Weight (kg	g):		
Barcode:		5056678	441480
Product Detai			
Country of Origin		China	
Fitting Instruction		No	
Certification: CE			7
Product Material:		Vitreous	China
Fixing Supplied:		No	
Pans/Bidets:	Trap Style:	Not Applicable	Includes Seat: Not Applicable
Seats:	Seat Type:	Not Applicable	Material: Not Applicable
	Function:	Not Applicable	Hinge Type: Not Applicable
	Hinge Mater	rial: Not Applica	ble
Cisterns:	Operating T	ype: Not Applica	able Fittings: Not Applicable
	Lever Type:	Not Applicable	
Destant	Ten Hele (Des Taskala	
Basins:	Tap Hole: One Taphole		Chain Stay Hole: No
	Template: Not Required		Waste Type Req: Slotted
	Overnow In	c. res	Overflow Cover: Yes

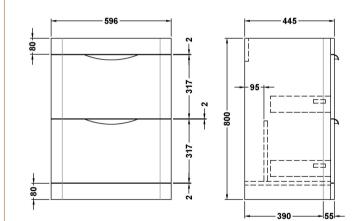
TECHNICAL DATA SHEET

ROXOR

Sales Code: PMP193

Description: 600 Floor Standing 2-Drawer Basin Unit





Product Dimensions		
Height (mm):	800	
Width (mm):	596	
Depth (mm):	445	
Nett Weight (kg):	34	
Packaging Dimensions		
Height (mm):	850	
Width (mm):	600	
Depth (mm):	455	
Gross Weight (kg):	34	
Packaging Data		
Box Colour:	Brown Cardboard Box - Printed	
Box Qty:	1	
Label Size:	100 x 50	
Label Colour:	White Label	
Label Qty:	2	
Outer Box Dimensions (If A	(pplicable)	
Height (mm):		
Width (mm):		
Depth (mm):		
Gross Weight (kg):		
Barcode:	5055275811474	
Product Details		
Country of Origin:	China	
Fitting Instruction:	No	
CE & UKCA:	N/A	
FSC Certified Materials:	Yes	
Colour:	Gloss White	
Construction Method:	Cam & Wood Dowel	
Construction Type:	Rigid	
Cabinet Finish:	MFC Smooth Matt	
Fascia Finish:	Mdf Painted Gloss	
Cabinet Thickness (mm):	18	
Fascia Thickness (mm):	18	
Drawer Included:	Yes	
Drawer Type:	80mm High Metal S/C Inc Galler	
No of Shelves:	0	
Hinge Type:	Not Applicable	
Hinge Included:	No	
Adjustable Legs:	No	
Fixings Included:	No	
Handle Style:	Contemporary	
Waste Shroud:	Yes	
Handle Included:	Yes	
Handle Type:	Cup	