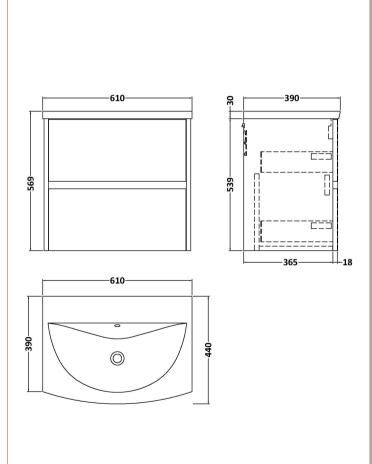
TECHNICAL DATA SHEET

ROXOR

Sales Code: HAV2304G Description: 600 W/H 2-Drawer Unit & Basin 4



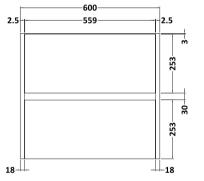


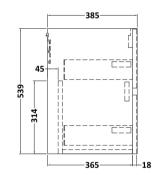
Packaging Details

Barcode: 5056462650760

Sales Code: NPH2324 Description: 600 W/H 2-Drawer Unit (385 Deep)







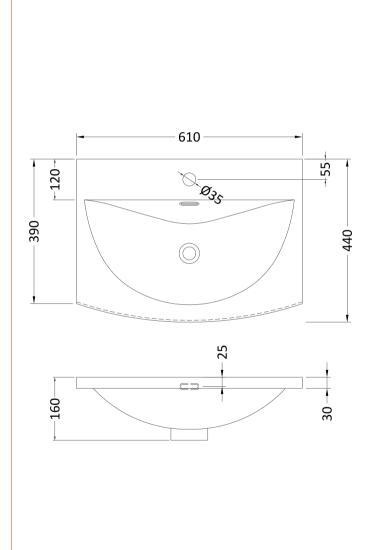
Handle Type:

Product Dimensions	
Height (mm):	539
Width (mm):	600
Depth (mm):	385
Nett Weight (kg):	22.5
Packaging Dimensions	
Height (mm):	560
Width (mm):	620
Depth (mm):	405
Gross Weight (kg):	23
Packaging Data	
Box Colour:	Brown Cardboard Box
Box Qty:	1
Label Size:	100 x 50
Label Colour:	White Label
Label Qty:	2
Outer Box Dimensions (If	Applicable)
Height (mm):	
Width (mm):	
Depth (mm):	
Gross Weight (kg):	
Barcode:	5056462696430
Product Details	
Country of Origin:	United Kingdom
Fitting Instruction:	No
CE & UKCA:	N/A
FSC Certified Materials:	Yes
Colour:	Monument Grey
Construction Method:	Cam & Wood Dowel
Construction Type:	Rigid
Cabinet Finish:	MFC Smooth Matt
Fascia Finish:	MFC Smooth Matt
Cabinet Thickness (mm):	18
Fascia Thickness (mm):	18
Drawer Included:	Yes
Drawer Type:	80mm High Metal S/C Inc Galler
No of Shelves:	0
Hinge Type:	Not Applicable
Hinge Included:	No
Adjustable Legs:	No
Fixings Included:	Yes
Handle Style:	Not Applicable
Waste Shroud:	Yes
Handle Included:	No, Not Required

Handless

Sales Code: NVM043 Description: 600 Curved Basin 1Th





160
610
440
11
190
630
415
11.5
Brown Cardboard Box - Printed
1
100 x 50
White Label
2
If Applicable)
** /
5056462620961
China
No
No WRAS: N/A WRAS No: N/A
Vitreous China
No
Not Applicable Includes Seat: Not Applicable
Not Applicable Material: Not Applicable
Not Applicable Hinge Type: Not Applicable
rial: Not Applicable
- Hot Applicable
Type: Not Applicable Fittings: Not Applicable
: Not Applicable
One Taphole Chain Stay Hole: No
Not Required Waste Type Req: Slotted
nc: Yes Overflow Cover: Yes
Depth (mm): 125mm