TECHNICAL DATA SHEET

ROXOR

Sales Code: HAV2904W Description: 600 W/H 2-Drawer Unit & Worktop


-605-

Packaging Details

Barcode: 5056678454114

Sales Code: MWD2960 Description: 600 Worktop (605X390x18mm)

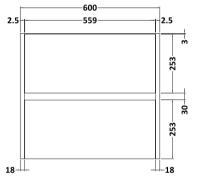


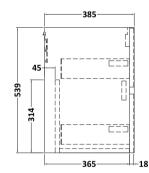


Product Dimensions	
Height (mm):	18
Width (mm):	605
Depth (mm):	390
Nett Weight (kg):	2.5
Packaging Dimensions	
Height (mm):	25
Width (mm):	625
Depth (mm):	410
Gross Weight (kg):	3
Packaging Data	
Box Colour:	Brown Cardboard Box - Printed
Box Qty:	1
Label Size:	100 x 50
Label Colour:	Not Applicable
Label Oty:	0
Outer Box Dimensions (If A	Applicable)
Height (mm):	-Principle)
Width (mm):	
Depth (mm):	
Gross Weight (kg):	
Barcode:	5056678447390
Product Details	3330010111030
Country of Origin:	China
Fitting Instruction:	No
CE & UKCA:	N/A
FSC Certified Materials:	Yes
Colour:	Indigo Blue
Construction Method:	Not Applicable
Construction Type:	Not Applicable
Cabinet Finish:	Not Applicable
Fascia Finish:	Mdf Painted Matt
Cabinet Thickness (mm):	
Fascia Thickness (mm):	18
Drawer Included:	Not Applicable
Drawer Type:	Not Applicable
No of Shelves:	Not Applicable
Hinge Type:	Not Applicable
Hinge Included:	Not Applicable
Adjustable Legs:	Not Applicable
Fixings Included:	Yes
Handle Style:	Not Applicable
Waste Shroud:	Not Applicable
Handle Included:	Not Applicable
Handle Type:	Not Applicable
71	1 1 1 1 1 1 1 1 1 1 1 1 1 1 1 1 1 1 1 1

Sales Code: NPH2924 Description: 600 W/H 2-Drawer Unit (385 Deep)







Handle Type:

Product Dimensions	
Height (mm):	539
Width (mm):	600
Depth (mm):	385
Nett Weight (kg):	22.5
Packaging Dimensions	
Height (mm):	560
Width (mm):	620
Depth (mm):	405
Gross Weight (kg):	23
Packaging Data	
Box Colour:	Brown Cardboard Box
Box Qty:	1
Label Size:	50 x 100
Label Colour:	White Label
Label Qty:	2
Outer Box Dimensions (If	Applicable)
Height (mm):	**
Width (mm):	
Depth (mm):	
Gross Weight (kg):	
Barcode:	5056678447512
Product Details	
Country of Origin:	China
Fitting Instruction:	No
CE & UKCA:	N/A
FSC Certified Materials:	Yes
Colour:	Indigo Blue
Construction Method:	Cam & Wood Dowel
Construction Type:	Rigid
Cabinet Finish:	MFC Painted Matt
Fascia Finish:	Mdf Painted Matt
Cabinet Thickness (mm):	16
Fascia Thickness (mm):	18
Drawer Included:	Yes
Drawer Type:	80mm High Metal S/C Inc Galler
No of Shelves:	0
Hinge Type:	Not Applicable
Hinge Included:	No
Adjustable Legs:	No
Fixings Included:	Yes
Handle Style:	Not Applicable
Waste Shroud:	Yes
Handle Included:	No, Not Required

Handless